FILED FOR RECORD

2023 AUG 10 A II: 24

DEANA PATTERSON
COUNTY CLERK
GRAYSON COUNTY, TX

# PROPOSED BUDGET GRAYSON COUNTY

FOR THE FISCAL YEAR
OCTOBER 1, 2023 - SEPTEMBER 30, 2024

as filed with County Clerk on August 10, 2023

BRUCE DAWSEY COUNTY JUDGE

JEFF WHITMIRE COMMISSIONER

ART ARTHUR COMMISSIONER

PHYLLIS JAMES COMMISSIONER

MATT HARDENBURG COMMISSIONER

This budget will raise more revenue from property taxes than last year's budget by \$7,915,421 and 17.48%, and of that amount \$3,079,894 is tax revenue to be raised from new property added to the tax roll this year.

Pag	ge
Table of Contents	1-10
Budget Letter	11
Property Tax Rate Allocation	12-13
Graph of Property Tax Rate History	14
Analysis of General Fund Expenditures to New Growth and Tax Rates	15
Summary Financial Information	
Summary of Revenues and Expenditures – Budgeted Funds	16-17
Graph of Revenue Sources - Budgeted Funds	18
Graph of Expenditures - Budgeted Funds	19
Graph of Trends in Fund Balance (General Fund)	20
Debt Service Requirements.	21
General Fund	
General Fund Description.	22
Schedule of Revenues and Expenditures	23
Graph of Revenue Sources.	24
Graphs of General Fund Expenditures.	25-26
Revenue Sources	27-30
Detail Line-Item Expenditure Budget by Department	31-83

	Page
Commissioners Court	32
County Clerk	33
Information Technology	34
Human Resources	35
Non-departmental	36
Insurance Department	37
County Auditor	38
County Treasurer	39
Purchasing Agent	40
Tax Assessor/Collector	41
Vehicle Registration	42
Facilities Management	43
Elections Administration	44
Voter Registrar	45
County Court-at-Law #1	46
County Court-at-Law #2	47
15th District Court	48
59th District Court	49
397th District Court	50
Justice of the Peace, Precinct 1	51
Justice of the Peace, Precinct 2	52
Justice of the Peace, Precinct 3	53
Justice of the Peace, Precinct 4	54
Constable, Precinct 1	55
Constable, Precinct 2	56
Constable, Precinct 3	57
Constable, Precinct 4	58
District Clerk	59
Court Collections	60

-	Pag	ge
District Attorney	61-62	
Juvenile Probation	63	
County Sheriff.		
Fire Marshal	66	
NTRA Fire Protection.		
Public Safety Communications	69	
County Jail		
Inmate Medical.	70 71	
Indigent Health Care Administration	73	
Health Department Administration	74	
Emergency Services.	75	
Emergency Management	76	
Animal Control	70 77	
Human Services.	78	
Veterans Services.	79	
AgriLife Extension.	80	
Development Services	81	
On-Site Sewage Inspection.	82	
Intergovernmental and Interfund Transfers	83	
intergovernmental and interfund Transfers	0.5	
Tobacco Settlement Trust Fund - Fund 020		84-85
Special Revenue Funds		86
Road and Bridge Precinct #1 - Fund 210		87-90
Road and Bridge Precinct #2 - Fund 220	•••••	91-94
Road and Bridge Precinct #3 - Fund 230		95-98

<u>-</u>	Page
Road and Bridge Precinct #4 - Fund 240	99-102
Metropolitan Planning Organization Fund - Fund 243	103-104
Employee Activity Fund – Fund 250	105-106
Holiday Lights Fund - Fund 253	107-109
Tax Assessor-Collector Special Inventory Tax - Fund 255	110-111
Tax Assessor-Collector Special Inventory Tax Penalty - Fund 256	112-113
Courthouse Security Fund - Fund 265	114-116
Justice Court Security Fund - Fund 266	117-118
Justice Court Technology Fund- Fund 270	119-122
County and District Court Technology Fund - Fund 271	123-125
Help America Vote Act (HAVA) Fund - Fund 272	126-127
Election Services Contract Fund - Fund 273	128-129
County Clerk Records Management Fund - Fund 275	130-132

<u>-</u>	Page
County Clerk Records Archive Fund - Fund 276	133-134
County Clerk Vital Statistics Records Management Fund - Fund 277	135-136
District Clerk Records Archive Fund - Fund 278	137-138
District Clerk Records Management and Preservation Fund - Fund 279	139-141
Records Management and Preservation Fund - Fund 280	142-144
Court Record Preservation Fund - Fund 281	145-146
HAVA Security Grant Fund - Fund 283	147-148
Grayson County Historical Commission - Fund 285	149-150
Protective Services for Families and Children – Fund 290	151-152
Court Reporter Service Fund - Fund 295	153-154
Language Access Fund - Fund 297	155-156
Facility Fee Fund - Fund 298	157-158
Drug Court Fee Fund – Fund 300	159-160

	Page
Veterans Court Fund – Fund 302	. 161-162
CSCD Bond Supervision Fund - Fund 304.	163-164
Pretrial Intervention Fund – Fund 305	. 165-166
Specialty Court Fees Fund – Fund 308	. 167-168
Dispute Resolution System Fund - Fund 309	. 169-170
District Attorney Hot Check Fund - Fund 310	. 171-172
District Attorney Forfeiture Fund - Fund 315	173-175
Law Library Fund - Fund 320.	. 176-177
District Attorney State Supplemental Fund - Fund 325	. 178-179
District Attorney Domestic Violence Grant Fund - Fund 336	. 180-181
District Attorney Victim's Coordinator Grant Fund - Fund 337	. 182-183
Victim Notification Grant Fund - Fund 361	. 184-185
Interlocal Emergency Management - 366	186-188

	Page
American Rescue Plan Fund - Fund 374	189-191
Sheriff's Forfeiture Fund - Fund 380	192-193
Sheriff's Commissary Fund - Fund 385	194-195
Sheriff's Federal Forfeiture Fund - Fund 390	196-197
Health Department – Family Planning Program - Fund 402	198-201
Health Department – Wellness Program - Fund 403	202-204
Health Department – Preventive Health Block Grant - Fund 405	205-206
Health Department – Women, Infants, & Children - Fund 407	207-209
Health Department – Environmental Health - Fund 408	210-212
Health Department – Communicable Disease Control - Fund 409	213-215
Health Department – State Tuberculosis Control - Fund 410	216-217
Health Department – Federal Tuberculosis Control - Fund 411	218-219
Health Denartment – Public Health Prenaredness - Fund 412	220-221

	Page
Health Department – Immunization Fund - Fund 415	222-223
Health Department – COVID-19 Confinement Grant - Fund 418	224
Health Department – COVID-19 Vaccinations - Fund 419	225
Health Department – Health Department Contingency - Fund 420	226
Health Department – Local Provider Participation Fund - Fund 450	227
Juvenile Post-Adjudication Services – Fund 500	228-231
Juvenile Drug Court Donation Fund – Fund 515	232-233
Juvenile Drug Court Grant Fund – Fund 516	234-236
Juvenile Justice Alternative Education Program Fund – Fund 518	237-239
Juvenile Case Manager Fee Fund – Fund 525	240-241
Law Enforcement Education Funds - Funds 560-565	242-248

<u>P</u>	age
Time Payment Fee Funds - Funds 571-576	249-255
Probate Education Fee Fund - Fund 581	256-257
Supplemental Guardianship Fee Fund - Fund 582	258-259
Debt Service Funds	260
2013 Pass Through Refunding Debt Service - Fund 620	261-263
2018 Transportation Bond Debt Service - Fund 625	264-266
2023 Debt Service-Jail Expansion - Fund 635	267-269
Capital Project Funds	270
Permanent Improvement - Fund 700	271-273
Lateral Road Fund - Fund 710	274-276
Right-of-Way Acquisition Fund - 720	277-279
Jail Expansion Project Fund - 735	280-282

P	age
Enterprise Fund	
North Texas Regional Airport - Fund 800	283-286
Trust Fund	
Texoma Succeeding Generations Trust - Fund 925	287-288

#### **BUDGET LETTER**

In presenting the Budget to the Commissioners Court and to the taxpayers of Grayson County, the following statistics are set in:

Assessed Valuation Excluding Frozen Values: \$ 16,345,989,854

Frozen Value Exemptions: \$ 5,707,815

The above assessed valuation in Grayson County for 2023 is based on 100% of the true or market value property assessed on January 1, 2023.

The property tax rates for the 2023 and 2024 fiscal years are as follows:

	2023 Fiscal Year	2024 Fiscal Year
Adopted/Proposed Tax Rate	0.305100	0.305100
No New Revenue Tax Rate	0.279724	0.271413
Maintenance and Operations Tax Rate	0.296137	0.281609
Voter Approval Rate	0.361029	0.365695
Debt Tax Rate	0.008963	0.023491

The total amount of county taxes levied for this Budget, based on the above assessed valuation and tax rate is \$55,579,430. Of this amount, it is estimated that 97.5% or \$54,189,944 will be collected within the current tax year, and that approximately \$1,389,486 of said taxes will be delinquent on October 1, 2023. It is estimated that \$995,000 of these tax collections will be paid to participating Tax Increment Financing Zones. This budget will raise more revenue from property taxes than last year's budget by an amount of \$7,915,431, which is a 17.48% increase from last year's budget. The property tax revenue to be raised from new property added to the tax roll this year is \$3,079,894.

The total outstanding indebtedness of Grayson County, on October 1, 2023 is \$43,125,000. During the year covered by this Budget, there will be paid\*:

On Principal: \$7,095,000 On Interest: \$1,873,305

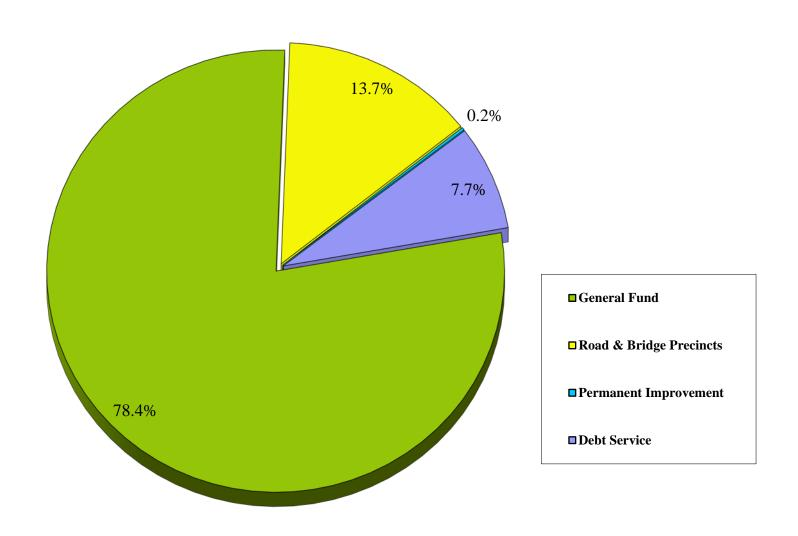
\* 5,281,625 of these payments are provided by Intergovernmental Revenues

## GRAYSON COUNTY, TEXAS ALLOCATION OF PROPOSED TAX RATE

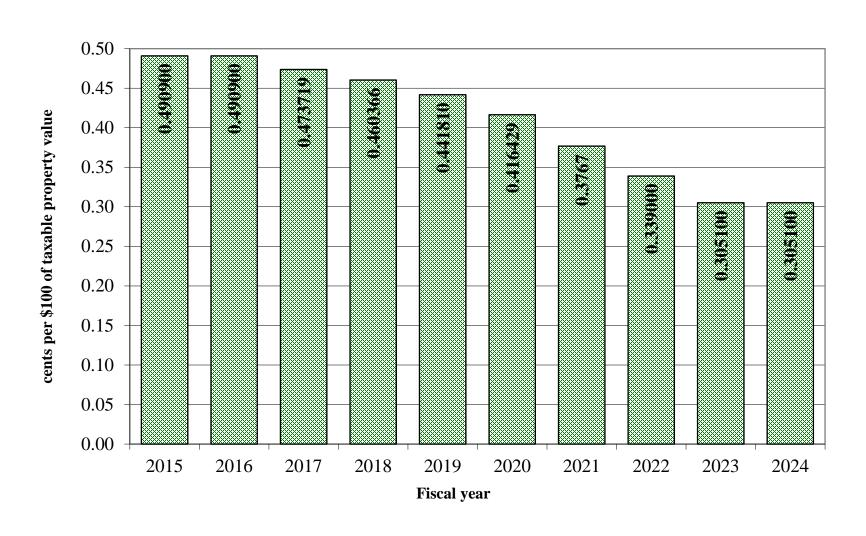
### FISCAL YEAR 2023-2024

Maintenance & Operations Rate			0.281609
Debt Rate			0.023491
			0.305100
		Budget	
General Fund	\$	42,665,452	0.239153
Road & Bridge Precinct #1		1,710,000	0.010461
Road & Bridge Precinct #2		1,710,000	0.010461
Road & Bridge Precinct #3		1,710,000	0.010461
Road & Bridge Precinct #4		1,710,000	0.010461
Permanent Improvement Fund		100,000	0.000612
Debt Service		3,589,492	0.023491
Total	\$	53,194,944	0.305100
	ф	1 < 2 1 7 000 0 7 1	
1 3	\$	16,345,989,854	
Tax Rate per \$100		0.305100	
	\$	49,871,615	
Taxes on Frozen Property	\$	5,707,815	
Total Tax Levy	\$	55,579,430	
Projected Collection Percentage		97.5%	
Projected Current Tax Collection	\$	54,189,944	
Projected TIF Payments	\$	(995,000)	
Total Net Tax Levy Budgeted	\$	53,194,944	

## Tax Rate Allocation Fiscal Year 2024



## **Tax Rate History**



### **GRAYSON COUNTY**

Analysis of General Fund Expenditures to New Growth and Tax Rate changes

		General								
		Fund	Increase		New	Increase		Tax		cumulative
	F	Expenditures	(Decrease)	% change	Growth	(Decrease)	% change	Rate	% change	change
2017	\$	39,789,404	\$ 3,480,458	10%	\$ 1,205,796	\$ 152,603	14%	0.47372	-3.5%	-3.5%
2018	\$	41,172,829	\$ 1,383,425	3%	\$ 927,131	\$ (278,665)	-23%	0.46037	-2.8%	-6.2%
2019	\$	41,636,162	\$ 463,333	1%	\$ 1,291,411	\$ 364,280	39%	0.44181	-4.0%	-10.0%
2020	\$	42,397,310	\$ 761,148	2%	\$ 1,387,187	\$ 95,776	7%	0.41643	-5.7%	-15.2%
2021	\$	42,500,695	\$ 103,385	0%	\$ 1,652,143	\$ 264,956	19%	0.37670	-9.5%	-23.3%
2022 **	\$	43,110,640	\$ 609,945	1%	\$ 1,349,057	\$ (303,087)	-18%	0.33900	-10.0%	-30.9%
2023 *	\$	49,394,981	\$ 6,284,341	15%	\$ 1,917,032	\$ 567,975	42%	0.30510	-10.0%	-37.8%
2024 *	\$	54,830,706	\$ 5,435,725	11%	\$ 3,079,894	\$ 1,162,863	61%	0.30510	0.0%	-37.8%
			\$ 18,521,760	51%	\$ 12,809,650					

<sup>\$ 5,712,110</sup> Expenditures over new growth for 8 years

<sup>\$ 714,014</sup> average increase per year

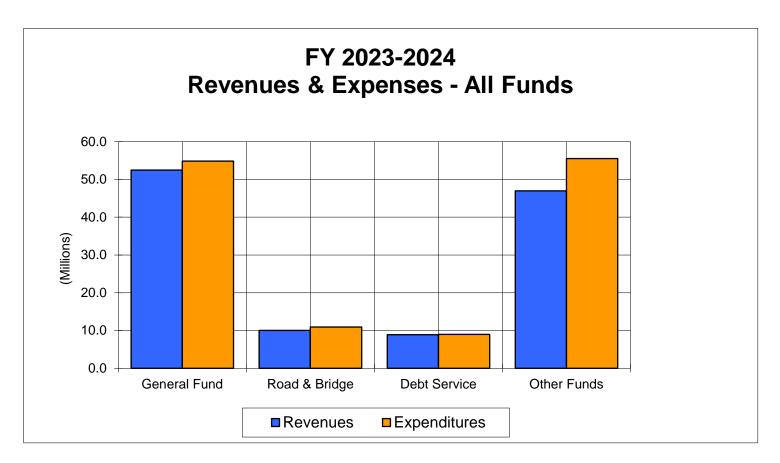
<sup>2%</sup> average annual percentage of expenditure increase over new growth

<sup>\*</sup> budgeted

<sup>\*\*</sup> actual expenditures excluding the one time expenditure of \$19,710,000 noted on page 25

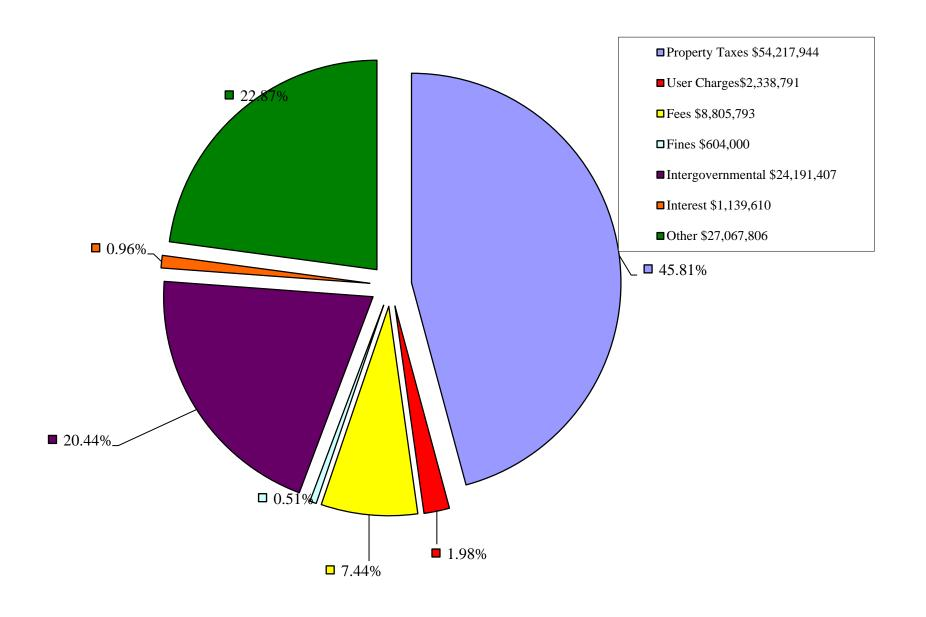
Budgeted Funds
Summary of Revenues and Expenditures
2023-2024

General Fu		eneral Fund	Road & Bridge Debt Service		Other		Total		
Revenues									
Taxes	\$	43,540,452	\$	6,960,000	\$ 3,615,492	\$	102,000	\$	54,217,944
Other		8,933,349		3,075,000	5,287,125		46,319,927		63,615,401
Transfers In		0		0	0		532,006		532,006
Total Revenues		52,473,801		10,035,000	8,902,617		46,953,933		118,365,351
Expenditures									
Personnel		36,442,829		5,004,226	0		7,322,884		48,769,939
Supplies		2,923,299		4,427,500	0		1,452,111		8,802,910
Other Services		13,922,600		336,700	0		8,513,677		22,772,977
Capital Outlay		836,002		842,500	0		37,980,988		39,659,490
Debt Service		52,634		325,500	8,969,555		82,336		9,430,025
Transfers Out/									
Intergovernmental		653,342		0	0		181,114		834,456
Total Expenditures		54,830,706		10,936,426	 8,969,555		55,533,110		130,269,797
Excess Revenues Over									
(Under Expenditures)		(2,356,905)		(901,426)	(66,938)		(8,579,177)		(11,904,446)
Fund Balance, 10/1/23		13,651,307		2,142,089	617,290		14,311,909		30,722,595
Fund Balance, 9/30/24	\$	11,294,402	\$	1,240,663	\$ 550,352	\$	5,732,732	\$	18,818,149

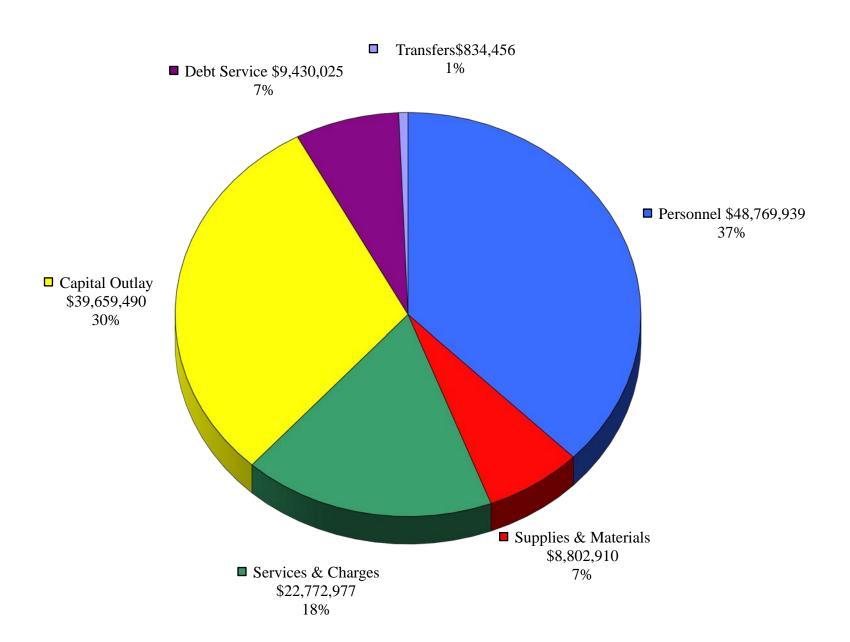


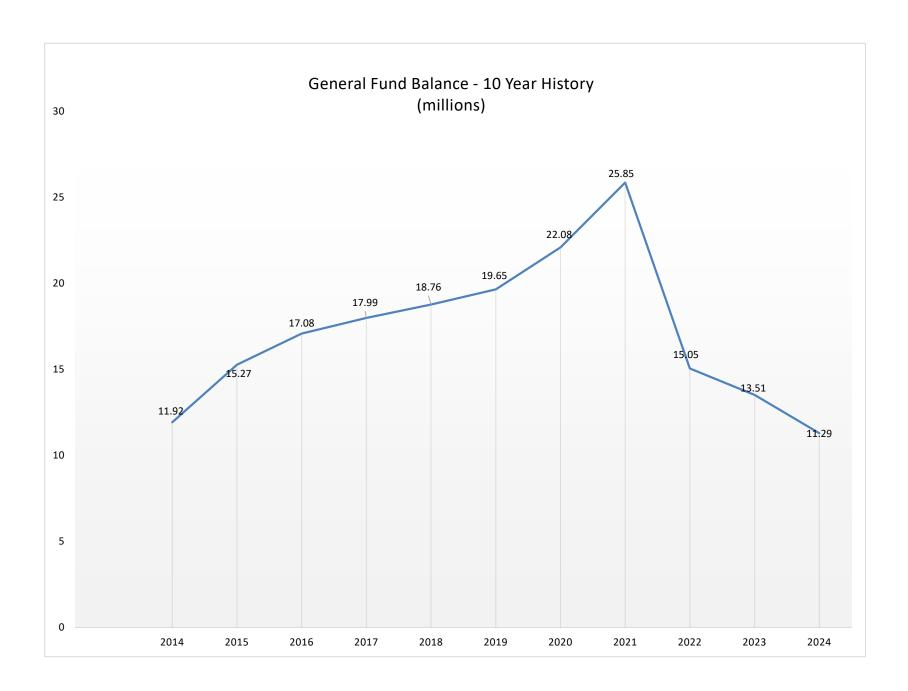
"Other Funds" includes all those funds over which the Commissioners Court or other elected officials have direct control or responsibility. Excluded are programs that are only custodial in nature or that are audited separately from the County.

### Revenue Sources - Budgeted Funds Fiscal Year 2023-2024



## **Expenditures - Budgeted Funds Fiscal Year 2023-2024**





### STATEMENT OF INDEBTEDNESS GRAYSON COUNTY As of October 1, 2023

#### **Debt Service Requirements**

Pass-Through Toll Revenue and Limited Tax Bonds, Series 2013

	Interest			<u>Total</u>
Fiscal Year	Rate	Principal	<u>Interest</u>	Requirements
2024	4.300%	4,905,000	473,813	5,378,813
2025	4.375%	5,115,000	261,150	5,376,150
2026	4.375%	5,295,000	79,425	5,374,425
	-	15,315,000	814,388	16,129,388

<sup>\*\*</sup> Of the total debt service requirement, Texas Department of Transportation directly reimburses the county \$5,281,625 annually. Any remaining balance is a financial obligation of Grayson County. Any excess funding remains in the debt service fund.

2018 Transportation Bonds

	Interest			<u>Total</u>
Fiscal Year	Rate	Principal	Interest	Requirements
2024	2.81%	940,000	203,800	1,143,800
2025	2.81%	980,000	166,200	1,146,200
2026	2.81%	1,015,000	127,000	1,142,000
2027	2.81%	1,060,000	86,400	1,146,400
2028	2.81%	1,100,000	44,000	1,144,000
	_	5,095,000	627,400	5,722,400

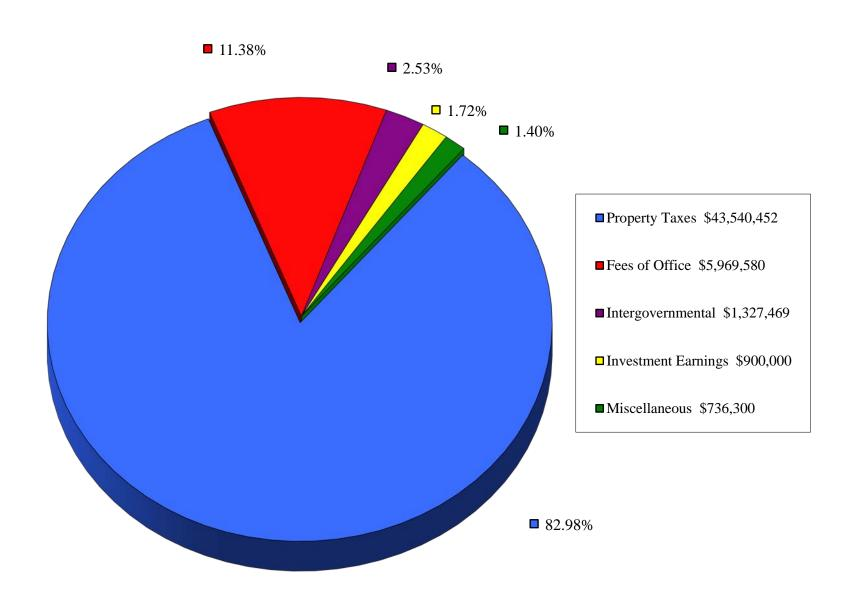
2023 Debt Service - Jail Expansion

	Interest			<u>Total</u>
Fiscal Year	Rate	Principal	<u>Interest</u>	Requirements
2024	5.00%	1,250,000	1,195,692	2,445,692
2025	5.00%	1,370,000	1,073,250	2,443,250
2026	5.00%	1,445,000	1,004,750	2,449,750
2027	5.00%	1,515,000	932,500	2,447,500
2028	5.00%	1,590,000	856,750	2,446,750
2029	5.00%	2,815,000	777,250	3,592,250
2030	5.00%	2,955,000	636,500	3,591,500
2031	5.00%	3,100,000	488,750	3,588,750
2032	5.00%	3,255,000	333,750	3,588,750
2033	5.00%	3,420,000	171,000	3,591,000
	_	22,715,000	7,470,192	30,185,192
	_			
Grand Total	_	43,125,000	8,911,980	52,036,980

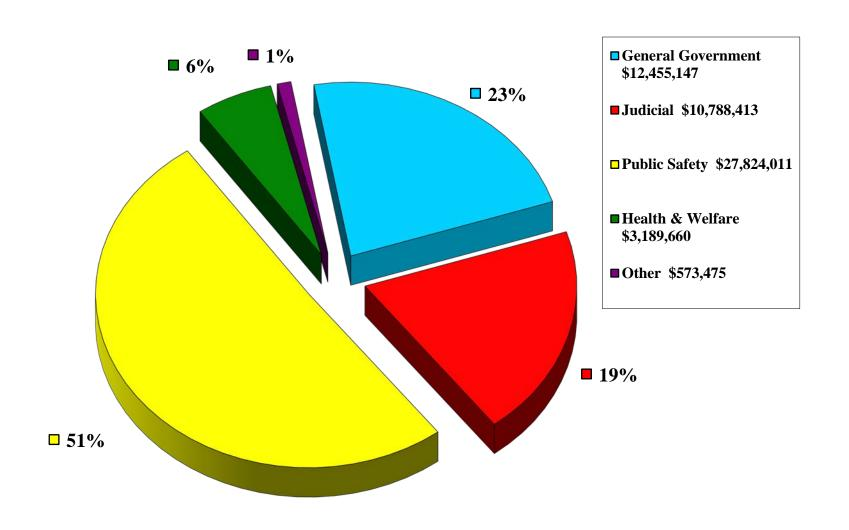
General Fund
The general fund is used to account for resources traditionally associated with government which are not required legally or by sound financial management to be accounted for in another fund.

	2024 Proposed			2023 Revised		2023 Original		
		Budget		Budget		Budget	2	2022 Actual
D								
Revenues Taxes								
Current	\$	12 665 152	\$	37,834,523	\$	27 924 522	\$	25 029 297
	Ф	42,665,452	Ф		Ф	37,834,523	Ф	35,028,387
Delinquent		375,000		500,000		500,000		420,579
Penalties & Interest		500,000		450,000		450,000		460,099
Total Taxes		43,540,452		38,784,523		38,784,523		35,909,065
Licenses and Permits		712,940		656,140		656,140		618,892
Intergovernmental		1,327,469		1,325,393		845,369		841,603
Fees of Office		5,256,640		5,081,185		4,991,185		4,964,896
Investment Earnings		900,000		1,000,000		300,000		323,101
Miscellaneous		736,300		1,150,450		977,450		9,362,775
Total Revenues		52,473,801		47,997,691		46,554,667		52,020,332
Personnel		36,442,829		32,962,562		34,184,562		29,843,501
Supplies & Materials		2,923,299		3,086,312		2,753,360		2,356,956
Other Charges & Services		13,922,600		11,861,637		11,728,002		29,247,483
Capital Outlay		836,002		1,040,298		786,529		338,436
Debt Service		52,634		58,050		0		46,777
Transfers		653,342		386,122		386,122		987,487
Total Expenditures		54,830,706		49,394,981		49,838,575		62,820,640
•								**
Excess of Revenues over Expenditures		(2,356,905)		(1,397,290)		(3,283,908)		(10,800,308)
Fund Balance, October 1		13,651,307		15,048,597		15,048,597		25,848,905
Fund Balance, September 30	\$	11,294,402	\$	13,651,307	\$	11,764,689	\$	15,048,597
0004		40,000,070		0.500.740		0.700.405		10.000.010
20% operating fund bal policy		10,668,272		9,593,712		9,733,185		12,298,943
** \$19,710,000 emergency expenditure authorized May with \$7,128,000 of the expenditure being transferred			_	-	S. Hig	ghway 75 in Grayso	n Cou	nty,
weeks		10.71		14.37		12.27		12.46
days		74.98		100.60		85.92		87.20

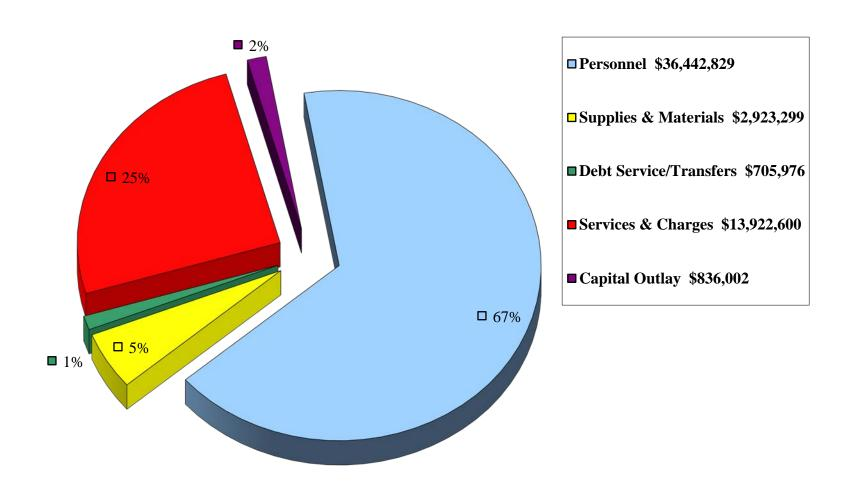
## General Fund Revenue Sources - FY2024



# **General Fund Expenditure Budget - FY2024 By Function**



General Fund Expenditure Budget - FY2024 By Cost Category



Account Number         Account Name         Budget         Budget         Budget         Budget         2022 Actual           010-40100         CURRENT TAX COLLECTIONS         42,665,452         37,834,523         37,834,523         35,028,3           010-40150         DELINQUENT TAXES         375,000         500,000         500,000         420,5           010-40200         PENALTY & INTEREST         500,000         450,000         450,000         460,0           Total Property Taxes         43,540,452         38,784,523         38,784,523         35,909,0           010-40300         CHAPTER 19 VOTER FUNDS         30,000         30,000         30,000	
010-40150         DELINQUENT TAXES         375,000         500,000         500,000         420,5           010-40200         PENALTY & INTEREST         500,000         450,000         450,000         460,0           Total Property Taxes         43,540,452         38,784,523         38,784,523         35,909,0           010-40300         CHAPTER 19 VOTER FUNDS         30,000         30,000         30,000	1
010-40150         DELINQUENT TAXES         375,000         500,000         500,000         420,5           010-40200         PENALTY & INTEREST         500,000         450,000         450,000         460,0           Total Property Taxes         43,540,452         38,784,523         38,784,523         35,909,0           010-40300         CHAPTER 19 VOTER FUNDS         30,000         30,000         30,000	
010-40200         PENALTY & INTEREST         500,000         450,000         450,000         460,00           Total Property Taxes         43,540,452         38,784,523         38,784,523         35,909,0           010-40300         CHAPTER 19 VOTER FUNDS         30,000         30,000         30,000	
Total Property Taxes         43,540,452         38,784,523         38,784,523         35,909,0           010-40300         CHAPTER 19 VOTER FUNDS         30,000         30,000         30,000	
010-40300 CHAPTER 19 VOTER FUNDS 30,000 30,000 30,000	
	)65
	0
010-41000 ALCOHOLIC BEVERAGES 32,000 31,000 31,000 30,2	255
010-41100 SEPTIC PERMIT FEES 300,000 256,000 256,000 273,7	700
010-41150 SEPTIC MAINTENANCE CONTRACT 150,000 135,000 135,000 137,2	200
010-41175 SEPTIC MISCELLANEOUS FEES 9,500 9,500 9,500 12,2	200
010-41350 MASS GATHERING PERMITS 0 0 0	0
010-41400 SUBDIVISION APPLICATION FEES 179,000 179,000 179,000 149,1	197
010-41420 DEVELOPMENT CERTIFICATE FEES 3,000 1,500 1,500 3,2	200
010-41430 ZONING APPLICATION FEES 2,000 2,000 2,000 1,5	500
010-41440 MANUFACTURED HOME DEVELOPMENT 5,000 9,700 9,700 9,70	750
010-41450 FLOOD PLAIN PERMITS 2,400 2,400 2,400 1,8	300
010-41460 GEOGRAPHIC PRINT SERVICES 40 40 40	90
Total Licenses & Permits 712,940 656,140 656,140 618,8	392
010-42010 PAYMENT IN LIEU OF TAXES 180,000 180,000 180,000 184,1	
010-42050 INTERGOVERNMENTAL-JUDGES SAL. 25,200 25,200 25,200 25,200	
010-42060 COUNTY COURT-AT-LAW SUPPLEMENT 168,000 168,000 168,000 168,000	
	572
010-42190 PRISONER TRANSPORT REVENUE 30,000 36,000 36,000 37,4	
	200
010-42270 SCAAP PROGRAM REIMBURSEMENT 34,000 30,000 30,000 25,2	
010-42305 9-1-1 REIMBURSEMENTS - CITY 22,769 22,769 22,769	0
010-42325 EMERGENCY MANAGEMENT 0 0 18,4	
010-42400 COUNTY ATTORNEY LONGEVITY 28,000 28,000 28,000 26,6	
010-42450 INDIGENT DEFENSE GRANT SB7 130,000 144,000 80,000 80,8	
	400
010-42510 DATA ACCESS CHARGES 4,900 4,900 4,900 4,8	300
010-42650 UNCLAIMED CAPITAL CREDITS 44,000 88,000 88,000 43,8	399

		2024 Proposed	2023 Revised	2023 Original	
Account Number	Account Name	Budget	Budget	Budget	2022 Actual
010-42700	JURY SERVICE REIMBURSEMENTS	30,000	30,000	30,000	44,642
010-42750	TITLE IV-E LEGAL SERVICES	45,000	45,000	45,000	43,370
010-43000	STATE GRANT REVENUE	570,000	227,877	87,500	82,999
010-43200	FEDERAL GRANT REVENUE	0	275,647	0	32,622
Total Intergove	rnmental	1,327,469	1,325,393	845,369	841,603
010-44180	MEDICAL REIMBURSEMENTS	30,000	30,000	30,000	32,095
010-45000	COUNTY JUDGE PROBATE	4,000	4,000	4,000	3,963
010-45100	COUNTY SHERIFF PROBATE	26,000	24,000	24,000	24,680
010-45110	COUNTY SHERIFF CIVIL	120,000	90,000	90,000	93,959
010-45120	COUNTY SHERIFF CRIMINAL	12,500	12,000	12,000	11,326
010-45130	COUNTY SHERIFF WORK RELEASE	4,000	2,500	2,500	3,006
010-45135	COUNTY SHERIFF TRANSPORT FEES	19,000	15,000	15,000	18,035
010-45150	SOCIAL SECURITY S.O. INCENTIVE	25,000	20,000	20,000	21,500
010-45200	COUNTY ATTORNEY CRIMINAL	12,500	11,000	11,000	11,063
010-45210	BOND FORFEITURES	20,000	0	0	25,000
010-45230	DISTRICT ATTORNEY ADMIN FEE	20	20	20	12
010-45305	COUNTY CLERK PROBATE	28,000	32,000	32,000	31,950
010-45310	COUNTY CLERK MENTAL HRG. FEES	40,000	74,000	74,000	73,030
010-45315	COUNTY CLERK CIVIL	24,000	28,000	28,000	28,748
010-45320	COUNTY CLERK CRIMINAL	31,000	26,000	26,000	26,357
010-45330	COUNTY CLERK RECORDING	1,200,000	1,200,000	1,200,000	1,213,796
010-45340	COUNTY CLERK CERTIFIED COPIES	75,000	90,000	90,000	77,151
010-45345	INDIGENT ATTORNEY FEE	60,000	58,000	58,000	56,055
010-45347	INTERPRETER FEES	50	200	200	130
010-45350	COUNTY CLERK JURY	13,000	12,000	12,000	11,519
010-45355	COUNTY CLERK ADMIN FEE	5,300	4,000	4,000	4,446
010-45360	COUNTY CLERK MISCELLANEOUS	600	500	500	813
010-45361	COUNTY CLERK RESEARCH TX FEE	600	500	500	556

Account Number	Account Name	2024 Proposed	2023 Revised	2023 Original	2022 Actual
		Budget	Budget	Budget	
010-45365	COUNTY CLERK ATTORNEY FEE	0	0	0	6,750
010-45375	COUNTY COURT JUDICIAL SUPPORT	20	20	20	18
010-45500	TAX ASSESSOR FEES	300,000	265,000	175,000	174,041
010-45510	TAX ASSESSOR TAX CERTIFICATES	70,000	70,000	70,000	67,290
010-45530	TAX ASSESSOR VEHICLE REG.	2,050,000	2,050,000	2,050,000	1,956,953
010-45550	TAX ASSESSOR CERT. OF TITLE	175,000	175,000	175,000	174,090
010-45560	TAX ASSESSOR SALE OF VTR LISTS	1,700	1,500	1,500	1,900
010-45570	TAX ASSESSOR MISCELLANEOUS	5,000	5,500	5,500	5,569
010-45580	TAX ASSESSOR BOAT REGISTRATION	75,000	75,000	75,000	79,645
010-45620	DISTRICT CLERK FILING	185,000	170,000	170,000	162,391
010-45625	DISTRICT CLERK CERT. COPIES	22,000	20,000	20,000	24,374
010-45640	DISTRICT CLERK JURY FEES	15,000	9,000	9,000	11,299
010-45645	DISTRICT CLERK ATTORNEY FEE	300	300	300	200
010-45650	DISTRICT CLERK \$2 ADMIN FEE	9,000	9,000	9,000	9,106
010-45655	DISTRICT CT JUDICIAL SUPPORT	100	150	150	128
010-45660	DISTRICT CLERK MISCELLANEOUS	100	25	25	500
010-45661	DISTRICT CLERK RESEARCH TX FEE	1,000	600	600	758
010-45665	DISTRICT CLERK PASSPORT FEES	130,000	100,000	100,000	98,210
010-45666	DISTRICT CLERK PASSPORT PHOTOS	45,000	35,000	35,000	32,970
010-46005	JUSTICE OF THE PEACE CIVIL FEE	95,000	70,000	70,000	72,751
010-46010	JUSTICE OF THE PEACE ADMIN.	12,000	12,000	12,000	12,477
010-46015	JUST. OF THE PEACE ARREST FEES	10,000	8,000	8,000	10,109
010-46025	JUST. OF THE PEACE JURY FEES	700	700	700	726
010-46035	JUSTICE OF THE PEACE \$2 ADMIN	6,000	5,500	5,500	5,905
010-46060	JUSTICE CT JUDICIAL SUPPORT	150	170	170	146
010-46200	CONSTABLE FEES	215,000	195,000	195,000	201,031
010-46900	COUNTY TREASURER FEES	45,000	40,000	40,000	47,738
010-46950	FISCAL SERVICE FEES	38,000	30,000	30,000	38,631
Total Fees of O	ffice	5,256,640	5,081,185	4,991,185	4,964,896

Account Number	Account Name	2024 Proposed Budget	2023 Revised Budget	2023 Original Budget	2022 Actual
010-49000	INVESTMENT EARNINGS	900,000	1,000,000	300,000	323,101
Total Investmen	nt Earnings	900,000	1,000,000	300,000	323,101
010-49500	SALE OF FIXED ASSETS	1,000	50,150	150	130
010-49510	MISCELLANEOUS SALES	300	300	300	263
010-49520	ELECTION REIMBURSEMENTS	100,000	84,000	84,000	96,855
010-49550	BINGO	6,000	7,000	7,000	5,644
010-49600	DONATIONS	205,000	205,000	205,000	230,000
010-49700	RETURN CHECK FEES	1,500	2,000	2,000	1,918
010-49750	MIXED DRINK TAX	340,000	320,000	320,000	334,581
010-49760	JAIL PHONE COMMISSION	50,000	50,000	50,000	46,284
010-49900	INSURANCE PROCEEDS	7,500	5,000	5,000	7,206
010-49910	UNCLAIMED PROPERTY PROCEEDS	15,000	10,000	10,000	26,107
010-49930	WELLNESS INCENTIVE PAYMENTS	0	0	0	90
010-49950	MISCELLANEOUS REVENUE	10,000	133,000	10,000	10,732
010-49955	CASH OVER/SHORT	0	0	0	(252)
Total Miscellar	neous Revenue	736,300	866,450	693,450	759,558
010-49960	TRANSFER IN/CASH MATCH	0	284,000	284,000	600,000
010-49965	TRANSFER IN/CASH MATCH	0	0	0	8,000,000
010-49980	CAPITAL LEASE PROCEEDS	0	0	0	3,217
Total Other Fin		0	284,000	284,000	8,603,217
Total Gener	al Fund Revenues	52,473,801	47,997,691	46,554,667	52,020,332

DEPT 400: COUNTY JUDGE

		2024 Proposed	2023 Revised	2023 Original	
Account Number	Account Name	Budget	Budget	Budget	2022 Actual
010400-51010	ELECTED OFFICIAL SALARIES	139,179	139,659	139,659	132,622
010400-51030	PERSONNEL SALARIES	56,000	38,000	38,000	29,898
010400-52010	SOCIAL SECURITY TAXES	14,715	13,616	13,616	11,588
010400-52020	GROUP HEALTH INSURANCE	26,052	19,440	19,440	18,590
010400-52030	RETIREMENT	18,210	18,451	18,451	16,476
010400-52031	457 DEFERRED COMP EXPENSE	0	4,403	4,403	6,686
010400-52040	UNEMPLOYMENT INSURANCE	90	125	125	88
010400-52050	WORKERS COMPENSATION	254	332	332	336
Total Personne	1	254,500	234,026	234,026	216,284
010400-53100	OFFICE SUPPLIES	2,000	3,500	3,500	3,004
010400-53200	POSTAGE	2,000	2,500	2,500	3,138
010400-53300	OPERATING EXPENSES	2,500	2,000	2,000	1,780
010400-53750	SMALL EQUIPMENT	2,000	0	0	0
Total Supplies	& Materials	8,500	8,000	8,000	7,922
					_
010400-54030	TRAINING & EDUCATION	11,000	12,000	12,000	4,563
010400-54080	LOCAL TRAVEL	500	1,000	1,000	279
010400-54200	PRINTING	500	1,500	1,500	0
010400-54255	PROBATE/GUARDIANSHIP ATTORNEYS	15,953	22,000	22,000	16,608
010400-54520	TELEPHONE	1,550	2,000	2,000	1,151
Total Other Ch	arges & Services	29,503	38,500	38,500	22,601
010400-55300	OFFICE FURNITURE	0	5,000	5,000	0
Total Capital O	putlay	0	5,000	5,000	0
m . 1 m		202.502	205.524	205.524	244,007
Total Expen	ditures	292,503	285,526	285,526	246,807

DEPT 401: COMMISSIONERS COURT

A Ni	A N	2024 Proposed	2023 Revised	2023 Original	2022 A1
Account Number	Account Name	Budget	Budget	Budget	2022 Actual
010401-51010	ELECTED OFFICIAL SALARIES	225,768	216,136	216,136	202,692
010401-51030	PERSONNEL SALARIES	0	8,562	42,000	0
010401-52010	SOCIAL SECURITY TAXES	16,368	16,156	18,714	14,601
010401-52020	GROUP HEALTH INSURANCE	33,120	30,850	40,176	27,562
010401-52030	RETIREMENT	21,778	22,342	25,445	21,136
010401-52031	457 DEFERRED COMP EXPENSE	7,646	9,286	9,286	13,682
010401-52040	UNEMPLOYMENT INSURANCE	88	15	88	0
010401-52050	WORKERS COMPENSATION	294	376	433	366
Total Personne	1	305,062	303,723	352,278	280,039
					_
010401-53200	POSTAGE	30	100	100	1
010401-53300	OPERATING EXPENSES	16,000	38,000	38,000	11,504
Total Supplies & Materials		16,030	38,100	38,100	11,505
					_
010401-54000	PROFESSIONAL SERVICES	70,000	98,750	98,750	67,847
010401-54030	TRAINING & EDUCATION	12,000	20,000	20,000	4,384
010401-54070	LAKE RAY ROBERTS EXPENDITURES	0	0	0	0
010401-54490	MISCELLANEOUS	13,000	13,000	13,000	11,246
010401-54520	TELEPHONE	0	0	0	0
010401-54970	CONTINGENCY	150,000	100,000	100,000	0
Total Other Charges & Services		245,000	231,750	231,750	83,477
					_
010401-55200	EQUIPMENT	0	0	0	0
Total Capital Outlay		0	0	0	0
Total Expenditures		566,092	573,573	622,128	375,021

DEPT 403: COUNTY CLERK

		2024 Proposed	2023 Revised	2023 Original	
Account Number	Account Name	Budget	Budget	Budget	2022 Actual
010403-51010	ELECTED OFFICIAL SALARIES	94,640	90,116	90,116	84,480
010403-51030	PERSONNEL SALARIES	650,170	595,507	625,507	481,769
010403-52010	SOCIAL SECURITY TAXES	55,355	53,391	53,391	41,967
010403-52020	GROUP HEALTH INSURANCE	193,200	166,440	181,440	138,474
010403-52030	RETIREMENT	70,509	67,693	67,693	56,261
010403-52031	457 DEFERRED COMP EXPENSE	10,922	10,334	10,334	9,688
010403-52040	UNEMPLOYMENT INSURANCE	1,039	1,300	1,300	800
010403-52050	WORKERS COMPENSATION	966	1,185	1,185	1,032
Total Personnel		1,076,801	985,966	1,030,966	814,471
010402 52100	OFFICE GUIDNI IEG	1.000	0.000	0.000	0.120
010403-53100	OFFICE SUPPLIES	1,000	8,000	8,000	9,130
010403-53200	POSTAGE	500	5,500	5,500	5,018
010403-53300	OPERATING EXPENSES	1,000	8,000	8,000	7,905
010403-53750	SMALL EQUIPMENT	0	0	0	1,374
Total Supplies & Materials		2,500	21,500	21,500	23,427
010402 54020	TDAINING O EDUCATION	500	1.000	1.000	2.550
010403-54030	TRAINING & EDUCATION	500	1,000	1,000	3,558
010403-54080	LOCAL TRAVEL	0	200	200	0
010403-54200	PRINTING	2,500	0	0	16,663
010403-54520	TELEPHONE	0	500	500	0
010403-54550	REPAIRS & MAINTENANCE	0	500	500	0
010403-54600	EQUIPMENT RENTAL	500	500	7,000	(222)
Total Other Charges & Services		3,500	2,700	9,200	19,999
010402 56250	LEAGE DRINGIDAL EXPENSE	0	6,000	0	6.002
010403-56250	LEASE PRINCIPAL EXPENSE	0	6,800	0	6,092
010403-56650	LEASE INTEREST EXPENSE	0	200	0	18
Total Debt Service		0	7,000	0	6,110
Total Expenditures		1,082,801	1,017,166	1,061,666	864,007
-					

DEPT 405: INFORMATION TECHNOLOGY

		2024 Proposed	2023 Revised	2023 Original	
Account Number	Account Name	Budget	Budget	Budget	2022 Actual
010405-51030	PERSONNEL SALARIES	490,895	421,035	461,035	394,177
010405-52010	SOCIAL SECURITY TAXES	35,254	31,598	32,598	27,364
010405-52020	GROUP HEALTH INSURANCE	110,400	87,680	99,680	72,860
010405-52030	RETIREMENT	50,175	42,928	44,928	40,078
010405-52031	457 DEFERRED COMP EXPENSE	16,881	15,514	15,514	16,642
010405-52040	UNEMPLOYMENT INSURANCE	834	1,031	1,031	693
010405-52050	WORKERS COMPENSATION	643	878	878	794
Total Personnel		705,082	600,664	655,664	552,608
					_
010405-53100	OFFICE SUPPLIES	1,000	1,000	1,000	246
010405-53200	POSTAGE	150	250	250	78
010405-53300	OPERATING EXPENSES	10,000	10,630	10,000	8,497
010405-53560	GAS & OIL	2,000	2,000	2,000	86
010405-53585	VEHICLE MAINTENANCE	2,000	1,000	1,000	0
010405-53750	SMALL EQUIPMENT	200,600	296,341	220,000	71,105
Total Supplies & Materials		215,750	311,221	234,250	80,012
010405-54020	COMPUTER SERVICES	1,431,000	1,323,617	1,205,900	875,202
010405-54030	TRAINING & EDUCATION	10,000	40,000	40,000	5,261
010405-54080	LOCAL TRAVEL	4,000	4,000	4,000	2,250
010405-54200	PRINTING	50	100	100	0
010405-54520	TELEPHONE	18,500	15,000	15,000	15,677
010405-54530	LEASED LINES	154,150	98,000	98,000	106,253
010405-54550	REPAIRS & MAINTENANCE	2,000	2,000	2,000	0
Total Other Charges & Services		1,619,700	1,482,717	1,365,000	1,004,643
010405 55000	EOL HDWENT		22.55	21.55	16077
010405-55200	EQUIPMENT	0	22,756	21,565	16,275
Total Capital C	outlay	0	22,756	21,565	16,275
Total Expenditures		2,540,532	2,417,358	2,276,479	1,653,538
•					

DEPT 406: HUMAN RESOURCES

A a a ayest Niyesh as	Account Name	2024 Proposed	2023 Revised	2023 Original	2022 Actual
Account Number	Account Name	Budget	Budget	Budget	2022 Actual
010406-51030	PERSONNEL SALARIES	209,225	202,599	202,599	181,507
010406-52010	SOCIAL SECURITY TAXES	15,650	14,466	14,466	13,355
010406-52020	GROUP HEALTH INSURANCE	41,400	38,880	38,880	35,640
010406-52030	RETIREMENT	19,929	19,272	19,272	18,113
010406-52031	457 DEFERRED COMP EXPENSE	4,373	4,168	4,168	3,915
010406-52040	UNEMPLOYMENT INSURANCE	335	419	419	301
010406-52050	WORKERS COMPENSATION	271	333	333	327
Total Personnel		291,183	280,137	280,137	253,158
010406-53100	OFFICE SUPPLIES	2,000	2 000	2,000	1 022
010406-53100	POSTAGE	3,000 740	3,000 1,000	3,000	1,923 151
			<i>'</i>	1,000	_
010406-53300	OPERATING EXPENSES	2,000	2,000	2,000	956
010406-53750	SMALL EQUIPMENT	5.740	4,500	4,500	2,020
Total Supplies & Materials		5,740	10,500	10,500	3,030
010406-54030	TRAINING & EDUCATION	0	1,500	1,500	0
010406-54080	LOCAL TRAVEL	0	100	100	0
010406-54180	ADVERTISING	0	250	250	0
010406-54520	TELEPHONE	600	400	400	240
010406-54600	EQUIPMENT RENTAL	500	450	1,000	400
Total Other Charges & Services		1,100	2,700	3,250	640
010406-56250	LEASE PRINCIPAL EXPENSE	600	500	0	502
010406-56650	LEASE INTEREST EXPENSE	100	50	0	2
		700	550	0	504
Total Debt Service			330	0	304
Total Expenditures		298,723	293,887	293,887	257,332

DEPT 407: NON-DEPARTMENTAL

	2024 Proposed	2023 Revised	2023 Original	
Account Name	Budget	Budget	Budget	2022 Actual
	200	200	200	112
SMALL EQUIPMENT	3,500	3,500	3,500	2,388
& Materials	3,700	3,700	3,700	2,500
PROFESSIONAL SERVICES	75,000	75,000	75,000	19,761,429
LIABILITY & CASUALTY INSURANCE	765,000	515,000	515,000	488,189
BOND PREMIUMS	14,000	17,500	17,500	10,496
APPRAISAL COSTS	1,055,700	979,443	979,443	796,509
MISCELLANEOUS	8,000	6,000	6,000	5,212
TELEPHONE LINES	38,000	35,000	35,000	33,260
REPAIRS & MAINTENANCE	5,000	6,000	6,000	0
EQUIPMENT RENTAL	5,000	4,000	16,000	3,444
CREDIT CARD PROCESSING FEES	0	0	0	0
arges & Services	1,965,700	1,637,943	1,649,943	21,098,539
LEASE PRINCIPAL EXPENSE	13.900	11.900	0	11,735
LEASE INTEREST EXPENSE	100	100	0	31
vice	14,000	12,000	0	11,766
nditures	1,983,400	1,653,643	1,653,643	21,112,805
	OPERATING EXPENSES SMALL EQUIPMENT & Materials  PROFESSIONAL SERVICES LIABILITY & CASUALTY INSURANCE BOND PREMIUMS APPRAISAL COSTS MISCELLANEOUS TELEPHONE LINES REPAIRS & MAINTENANCE EQUIPMENT RENTAL CREDIT CARD PROCESSING FEES sarges & Services  LEASE PRINCIPAL EXPENSE LEASE INTEREST EXPENSE vice	Account Name         Budget           OPERATING EXPENSES         200           SMALL EQUIPMENT         3,500           & Materials         3,700           PROFESSIONAL SERVICES         75,000           LIABILITY & CASUALTY INSURANCE         765,000           BOND PREMIUMS         14,000           APPRAISAL COSTS         1,055,700           MISCELLANEOUS         8,000           TELEPHONE LINES         38,000           REPAIRS & MAINTENANCE         5,000           EQUIPMENT RENTAL         5,000           CREDIT CARD PROCESSING FEES         0           aarges & Services         1,965,700           LEASE PRINCIPAL EXPENSE         13,900           LEASE INTEREST EXPENSE         100           vice         14,000	Account Name         Budget         Budget           OPERATING EXPENSES         200         200           SMALL EQUIPMENT         3,500         3,500           & Materials         3,700         3,700           PROFESSIONAL SERVICES         75,000         75,000           LIABILITY & CASUALTY INSURANCE         765,000         515,000           BOND PREMIUMS         14,000         17,500           APPRAISAL COSTS         1,055,700         979,443           MISCELLANEOUS         8,000         6,000           TELEPHONE LINES         38,000         35,000           REPAIRS & MAINTENANCE         5,000         6,000           EQUIPMENT RENTAL         5,000         4,000           CREDIT CARD PROCESSING FEES         0         0           arges & Services         1,965,700         1,637,943           LEASE PRINCIPAL EXPENSE         13,900         11,900           LEASE INTEREST EXPENSE         100         100           vice         14,000         12,000	Account Name         Budget         Budget         Budget           OPERATING EXPENSES         200         200         200           SMALL EQUIPMENT         3,500         3,500         3,500           & Materials         3,700         3,700         3,700           PROFESSIONAL SERVICES         75,000         75,000         75,000           LIABILITY & CASUALTY INSURANCE         765,000         515,000         515,000           BOND PREMIUMS         14,000         17,500         17,500           APPRAISAL COSTS         1,055,700         979,443         979,443           MISCELLANEOUS         8,000         6,000         6,000           TELEPHONE LINES         38,000         35,000         35,000           REPAIRS & MAINTENANCE         5,000         6,000         6,000           EQUIPMENT RENTAL         5,000         4,000         16,000           CREDIT CARD PROCESSING FEES         0         0         0           arges & Services         1,965,700         1,637,943         1,649,943           LEASE PRINCIPAL EXPENSE         13,900         11,900         0           LEASE INTEREST EXPENSE         100         100         0           vice         14,000

DEPT 410: INSURANCE DEPARTMENT

		2024 Proposed	2023 Revised	2023 Original	
Account Number	Account Name	Budget	Budget	Budget	2022 Actual
010410-52020	GROUP HEALTH INSURANCE	(150,000)	(200,000)	0	(335,719)
010410-52023	RETIREE INSURANCE	313,000	260,000	260,000	216,371
010410-52025	EMPLOYEE ASSISTANCE	12,000	13,000	13,000	11,341
010410-52035	WELLNESS PROGRAM EXPENSES	9,100	10,250	10,250	8,449
010410-52040	UNEMPLOYMENT INSURANCE	4,500	0	0	21,409
010410-52045	AIR AMBULANCE EXPENSE	3,000	13,000	13,000	470
010410-52050	WORKERS COMPENSATION	(6,000)	0	0	(8,501)
010410-52055	DENTAL BENEFITS	0	0	0	257
Total Personne	I	185,600	96,250	296,250	(85,923)
Total Expen	ditures	185,600	96,250	296,250	(85,923)

DEPT 420: COUNTY AUDITOR

Account Number	Account Name	2024 Proposed Budget	2023 Revised Budget	2023 Original Budget	2022 Actual
010420-51030	PERSONNEL SALARIES	529,402	501,811	501,811	470,385
010420-52010	SOCIAL SECURITY TAXES	37,781	35,405	35,405	33,390
010420-52020	GROUP HEALTH INSURANCE	96,600	90,720	90,720	83,160
010420-52030	RETIREMENT	52,093	49,389	49,389	48,234
010420-52031	457 DEFERRED COMP EXPENSE	29,074	27,543	27,543	23,397
010420-52040	UNEMPLOYMENT INSURANCE	848	1,054	1,054	781
010420-52050	WORKERS COMPENSATION	687	840	840	848
Total Personne	el	746,485	706,762	706,762	660,195
010420-53100	OFFICE SUPPLIES	2,300	3,000	3,000	2,039
010420-53200	POSTAGE	450	450	450	334
010420-53300	OPERATING EXPENSES	1,450	2,000	2,000	1,040
010420-53750	SMALL EQUIPMENT	0	1,000	1,000	687
Total Supplies		4,200	6,450	6,450	4,100
010420-54030	TRAINING & EDUCATION	3,000	5,000	5,000	2,436
010420-54080	LOCAL TRAVEL	150	150	150	10
010420-54200	PRINTING	1.170	1,700	1.700	700
010420-54520	TELEPHONE	425	500	500	373
Total Other Ch	harges & Services	4,745	7,350	7,350	3,519
Total Expe	nditures	755,430	720,562	720,562	667,814

DEPT 425: COUNTY TREASURER

		2024 Proposed	2023 Revised	2023 Original	
Account Number	Account Name	Budget	Budget	Budget	2022 Actual
010425-51010	ELECTED OFFICIAL SALARIES	94,400	89,876	89,876	84,283
010425-51030	PERSONNEL SALARIES	98,213	94,045	94,045	89,623
010425-52010	SOCIAL SECURITY TAXES	14,579	13,758	13,758	12,725
010425-52020	GROUP HEALTH INSURANCE	41,400	38,880	38,880	34,650
010425-52030	RETIREMENT	18,707	17,990	17,990	17,829
010425-52031	457 DEFERRED COMP EXPENSE	7,886	8,889	8,889	8,626
010425-52040	UNEMPLOYMENT INSURANCE	157	198	198	149
010425-52050	WORKERS COMPENSATION	189	307	307	313
Total Personne	1	275,531	263,943	263,943	248,198
010425-53100	OFFICE SUPPLIES	2,200	2,200	2,200	792
010425-53200	POSTAGE	2,500	2,500	2,500	2,180
010425-53300	OPERATING EXPENSES	1,366	1,366	600	766
010425-53750	SMALL EQUIPMENT	0	0	0	0
Total Supplies	& Materials	6,066	6,066	5,300	3,738
010425-54030	TRAINING & EDUCATION	5,500	5,500	5,500	5,765
010425-54080	LOCAL TRAVEL	400	400	400	0
010425-54200	PRINTING	1,000	1,000	1,000	750
010425-54520	TELEPHONE	800	800	800	598
010425-54600	EQUIPMENT RENTAL	200	200	1,100	1
	arges & Services	7,900	7,900	8,800	7,114
010425-56250	LEASE PRINCIPAL EXPENSE	800	800	0	641
010425-56650	LEASE INTEREST EXPENSE	100	100	0	6
Total Debt Serv	vice	900	900	0	647
Total Expen	aditures	290,397	278,809	278,043	259,697

DEPT 430: PURCHASING AGENT

		2024 Proposed	2023 Revised	2023 Original	
Account Number	Account Name	Budget	Budget	Budget	2022 Actual
010430-51030	PERSONNEL SALARIES	145,935	138,700	138,700	123,328
010430-52010	SOCIAL SECURITY TAXES	10,957	9,893	9,893	8,838
010430-52020	GROUP HEALTH INSURANCE	27,600	25,920	25,920	21,780
010430-52030	RETIREMENT	13,757	13,075	13,075	12,034
010430-52031	457 DEFERRED COMP EXPENSE	1,511	1,439	1,439	0
010430-52040	UNEMPLOYMENT INSURANCE	234	297	297	208
010430-52050	WORKERS COMPENSATION	190	236	236	219
Total Personnel	I	200,184	189,560	189,560	166,407
010430-53100	OFFICE SUPPLIES	1,000	1,500	1,500	654
010430-53200	POSTAGE	100	300	300	106
010430-53300	OPERATING EXPENSES	1,187	2,657	2,000	111
010430-53750	SMALL EQUIPMENT	300	0	0	532
Total Supplies	& Materials	2,587	4,457	3,800	1,403
010430-54030	TRAINING & EDUCATION	6,350	10,000	10,000	3,974
010430-54080	LOCAL TRAVEL	100	500	500	0
010430-54180	ADVERTISING	2,700	4,000	4,000	2,843
010430-54200	PRINTING	50	300	300	83
010430-54490	MISCELLANEOUS	0	250	250	238
010430-54520	TELEPHONE	606	1,000	1,000	373
010430-54550	REPAIRS & MAINTENANCE	50	200	200	0
010430-54600	EQUIPMENT RENTAL	600	700	1,700	558
Total Other Cha	arges & Services	10,456	16,950	17,950	8,069
010430-56250	LEASE PRINCIPAL EXPENSE	650	900	0	502
010430-56650	LEASE INTEREST EXPENSE	35	100	0	2
Total Debt Serv	vice	685	1,000	0	504
Т-4-1 Г	J. Communication of the Commun	212.012	211.07	211 210	176 202
Total Expen	unures	213,912	211,967	211,310	176,383

DEPT 440: TAX COLLECTION

DLI 1 440. IMA	COLLECTION	2024 Proposed	2023 Revised	2023 Original	
Account Number	Account Name	Budget	Budget	Budget	2022 Actual
010440-51010	ELECTED OFFICIAL SALARIES	94,400	89,876	89,876	84,274
010440-51030	PERSONNEL SALARIES	448,667	531,436	554,436	404,784
010440-51080	PART-TIME	28,396	27,038	27,038	22,808
010440-52010	SOCIAL SECURITY TAXES	41,075	47,559	48,559	37,116
010440-52020	GROUP HEALTH INSURANCE	124,548	139,540	149,040	103,950
010440-52030	RETIREMENT	56,290	63,247	65,747	52,502
010440-52031	457 DEFERRED COMP EXPENSE	30,451	30,324	33,324	25,683
010440-52040	UNEMPLOYMENT INSURANCE	765	1,223	1,223	711
010440-52050	WORKERS COMPENSATION	745	1,123	1,123	922
Total Personnel		825,337	931,366	970,366	732,750
		•			_
010440-53100	OFFICE SUPPLIES	4,294	9,165	5,500	2,539
010440-53200	POSTAGE	45,805	50,000	50,000	49,326
010440-53300	OPERATING EXPENSES	2,925	3,500	3,500	3,316
010440-53750	SMALL EQUIPMENT	0	0	0	0
Total Supplies	& Materials	53,024	62,665	59,000	55,181
010440-54020	COMPUTER SERVICES	0	25,000	25,000	0
010440-54030	TRAINING & EDUCATION	7,500	7,500	7,500	7,776
010440-54080	LOCAL TRAVEL	3,556	4,000	4,000	3,183
010440-54200	PRINTING	24,442	30,000	30,000	21,956
010440-54490	MISCELLANEOUS	0	700	700	0
010440-54520	TELEPHONE	2,200	2,200	2,200	1,998
010440-54550	REPAIRS & MAINTENANCE	200	700	700	0
010440-54600	EQUIPMENT RENTAL	100	100	2,500	(12)
Total Other Cha	arges & Services	37,998	70,200	72,600	34,901
010440-55200	EQUIPMENT	100,625	0	0	0
Total Capital O	•	100,625	0	0	0
Total Capital O	anay	100,023	0	0	<u> </u>
010440-56250	LEASE PRINCIPAL EXPENSE	2,931	2,300	0	1,876
010440-56650	LEASE INTEREST EXPENSE	100	100	0	17
Total Debt Serv	rice	3,031	2,400	0	1,893
Total Expen	ditures	1,020,015	1,066,631	1,101,966	824,725
Total Expen	W17W1 W 0	1,020,015	1,000,001	1,101,700	02 1,723

DEPT 445: VEHICLE REGISTRATION

Account Number	Account Name	2024 Proposed Budget	2023 Revised Budget	2023 Original Budget	2022 Actual
010445-51030	PERSONNEL SALARIES	640,575	463,746	483,746	496,239
010445-52010	SOCIAL SECURITY TAXES	47,190	34,763	35,763	36,144
010445-52020	GROUP HEALTH INSURANCE	179,052	132,580	136,080	121,770
010445-52030	RETIREMENT	60,882	44,765	46,265	49,997
010445-52031	457 DEFERRED COMP EXPENSE	13,354	12,106	12,106	15,618
010445-52040	UNEMPLOYMENT INSURANCE	1,022	1,014	1,014	824
010445-52050	WORKERS COMPENSATION	830	808	808	895
Total Personne	I	942,905	689,782	715,782	721,487
010445-53100	OFFICE SUPPLIES	5,558	5,500	5,500	4,517
010445-53200	POSTAGE	13,000	10,000	10,000	13,160
010445-53300	OPERATING EXPENSES	6,028	7,000	7,000	7,810
Total Supplies	& Materials	24,586	22,500	22,500	25,487
010445-54030	TRAINING & EDUCATION	2,347	2,500	2,500	1,980
010445-54080	LOCAL TRAVEL	2,553	3,000	3,000	2,763
010445-54200	PRINTING	918	2,000	2,000	414
010445-54520	TELEPHONE	3,500	3,500	3,500	3,223
010445-54550	REPAIRS & MAINTENANCE	1,500	1,500	1,500	743
010445-54600	EQUIPMENT RENTAL	100	100	2,500	798
Total Other Ch	arges & Services	10,918	12,600	15,000	9,921
010445-56250	LEASE PRINCIPAL EXPENSE	1,165	2,300	0	0
010445-56650	LEASE INTEREST EXPENSE	100	100	0	0
Total Debt Serv	vice	1,265	2,400	0	0
Total Expen	ditures	979,674	727,282	753,282	756,895

DEPT 450: FACILITIES MANAGEMENT

		2024 Proposed	2023 Revised	2023 Original	
Account Number	Account Name	Budget	Budget	Budget	2022 Actual
010450-51030	PERSONNEL SALARIES	364,835	347,766	347,766	323,536
010450-51080	PART-TIME	25,003	23,811	23,811	16,663
010450-52010	SOCIAL SECURITY TAXES	29,594	28,725	28,725	26,453
010450-52020	GROUP HEALTH INSURANCE	96,600	90,720	90,720	79,455
010450-52030	RETIREMENT	40,189	38,474	38,474	37,120
010450-52031	457 DEFERRED COMP EXPENSE	20,882	20,759	20,759	19,122
010450-52040	UNEMPLOYMENT INSURANCE	656	821	821	599
010450-52050	WORKERS COMPENSATION	7,336	7,391	7,391	7,389
Total Personne	el	585,095	558,467	558,467	510,337
010450-53300	OPERATING EXPENSES	2,217	2,750	2,750	1,402
010450-53350	JANITORIAL SUPPLIES	623	880	2,730 880	476
010450-53560	GAS & OIL	11,557	9,900	9,900	15,454
010450-53750	SMALL EQUIPMENT	333	1,000	1,000	13,434
Total Supplies		14,730	14,530	14,530	17,332
Total Supplies	& Materials	14,730	14,550	14,550	17,332
010450-54030	TRAINING & EDUCATION	622	1,000	1,000	375
010450-54520	TELEPHONE	3,900	3,080	3,080	3,488
010450-54540	UTILITIES	324,656	341,000	341,000	329,720
010450-54550	REPAIRS & MAINTENANCE	136,115	104,621	104,000	126,303
010450-54555	CASUALTY LOSS REPAIRS	9,499	10,000	10,000	5,980
010450-54620	SERVICE CONTRACTS	219,232	242,000	242,000	206,874
Total Other Ch	arges & Services	694,024	701,701	701,080	672,740
010450-55100	IMPROVEMENTS	92,754	80,000	80,000	135,209
010450-55200	EQUIPMENT	0	0	0	0
010450-55250	VEHICLES	0	40,500	40,500	0
Total Capital C		92,754	120,500	120,500	135,209
Total Exper	nditures	1,386,603	1,395,198	1,394,577	1,335,618

DEPT 460: ELECTIONS

		2024 Proposed	2023 Revised	2023 Original	
Account Number	Account Name	Budget	Budget	Budget	2022 Actual
010460 51020	DEDCONNEL CALADIEC	197,497	146,081	176,081	120 191
010460-51030 010460-51080	PERSONNEL SALARIES PART-TIME	210,000	180,000	185,000	129,181
010460-51080	SOCIAL SECURITY TAXES	210,000 27,778	,	24,958	197,872 14,975
010460-52010	GROUP HEALTH INSURANCE		19,958		
010460-52020	RETIREMENT	55,200	39,840	51,840	32,796
010460-52030	457 DEFERRED COMP EXPENSE	18,549	13,545	16,545	12,896
		1,311	1,247	1,247	1,162
010460-52040	UNEMPLOYMENT INSURANCE	652	758	758	306
010460-52050	WORKERS COMPENSATION	478	602	602	576
Total Personne	I	511,465	402,031	457,031	389,764
010460-53100	OFFICE SUPPLIES	6,000	5,000	5,000	3,645
010460-53200	POSTAGE	48,000	40,000	40,000	42,576
010460-53300	OPERATING EXPENSES	15,000	15,000	15,000	9,915
010460-53750	SMALL EQUIPMENT	0	500	500	0
Total Supplies	*	69,000	60,500	60,500	56,136
Total Supplies	ce materials	07,000	00,500	00,500	30,130
010460-54020	COMPUTER SERVICES	70,000	50,000	50,000	47,446
010460-54030	TRAINING & EDUCATION	6,000	7,000	7,000	5,000
010460-54080	LOCAL TRAVEL	1,000	1,000	1,000	787
010460-54200	PRINTING	35,000	30,000	30,000	29,549
010460-54550	REPAIRS & MAINTENANCE	130,000	90,000	90,000	113,737
010460-54600	EQUIPMENT RENTAL	2,900	2,450	4,000	4,540
010460-54610	PROPERTY RENTAL	2,000	2,000	2,000	1,550
Total Other Ch	arges & Services	246,900	182,450	184,000	202,609
010460 56350	LEACE DDINGIDAL EVDENCE	2 000	1.500	0	1 220
010460-56250	LEASE PRINCIPAL EXPENSE	2,000	1,500	0	1,220
010460-56650	LEASE INTEREST EXPENSE	100	50	0	1 224
Total Debt Serv	vice	2,100	1,550	0	1,224
Total Expen	ditures	829,465	646,531	701,531	649,733
1		, , , ,	, -	, -	,

### DEPT 465: CHAPTER 19 VOTER REGISTRATION

Account Number	Account Name	2024 Proposed Budget	2023 Revised Budget	2023 Original Budget	2022 Actual
010465-53300	OPERATING EXPENDITURES	30,000	30,000	30,000	588
Total Supplies & Materials		30,000	30,000	30,000	588
Total Expen	ditures	30,000	30,000	30,000	588

DEPT 501: COUNTY COURT #1

		2024 Proposed	2023 Revised	2023 Original	
Account Number	Account Name	Budget	Budget	Budget	2022 Actual
010501-51010	ELECTED OFFICIAL SALARIES	192,988	192,150	192,150	190,530
010501-51030	PERSONNEL SALARIES	279,872	265,371	265,371	221,887
010501-51080	PART-TIME	12,300	5,500	5,500	292
010501-52010	SOCIAL SECURITY TAXES	33,952	31,114	31,114	27,628
010501-52020	GROUP HEALTH INSURANCE	69,000	64,800	64,800	56,430
010501-52030	RETIREMENT	45,704	44,250	44,250	41,890
010501-52031	457 DEFERRED COMP EXPENSE	16,998	16,754	16,754	16,419
010501-52040	UNEMPLOYMENT INSURANCE	468	558	558	369
010501-52050	WORKERS COMPENSATION	630	765	765	744
Total Personne	I	651,912	621,262	621,262	556,189
010501-53100	OFFICE SUPPLIES	1,400	1,500	1,500	1,321
010501-53200	POSTAGE	350	500	500	183
010501-53300	OPERATING EXPENSES	16,000	15,000	15,000	17,939
010501-53750	SMALL EQUIPMENT	1,300	1,000	1,000	3,377
Total Supplies	& Materials	19,050	18,000	18,000	22,820
010501-54030	TRAINING & EDUCATION	3,000	5,000	5,000	3,076
010501-54200	PRINTING	0	500	500	0
010501-54247	INTERPRETERS	2,500	5,000	5,000	112
010501-54250	APPOINTED LEGAL COUNSEL	150,000	130,000	130,000	85,001
010501-54260	CIVIL APPOINTMENTS & COSTS	78,009	79,000	79,000	69,675
010501-54270	OTHER CIVIL COURT COSTS	7,400	15,000	15,000	1,392
010501-54520	TELEPHONE	800	600	600	507
Total Other Ch	arges & Services	241,709	235,100	235,100	159,763
Total Expen	ditures	912,671	874,362	874,362	738,772

DEPT 502: COUNTY COURT #2

		2024 Proposed	2023 Revised	2023 Original	
Account Number	Account Name	Budget	Budget	Budget	2022 Actual
010502 51010	ELECTED OFFICIAL GALANTES	156500	164071	1 < 4 0 % 1	100.500
010502-51010	ELECTED OFFICIAL SALARIES	156,588	164,851	164,851	190,530
010502-51030	PERSONNEL SALARIES	216,829	206,572	172,572	120,465
010502-51080	PART-TIME	12,300	5,500	5,500	2,332
010502-52010	SOCIAL SECURITY TAXES	27,248	28,806	23,806	20,450
010502-52020	GROUP HEALTH INSURANCE	55,200	48,640	35,640	35,640
010502-52030	RETIREMENT	35,020	40,056	33,356	32,361
010502-52031	457 DEFERRED COMP EXPENSE	1,927	11,743	11,743	18,364
010502-52040	UNEMPLOYMENT INSURANCE	367	463	363	206
010502-52050	WORKERS COMPENSATION	501	764	564	567
Total Personne	I	505,980	507,395	448,395	420,915
010502 52100	OFFICE GUIDNI WEG	200	1.250	0.50	400
010502-53100	OFFICE SUPPLIES	800	1,350	850	499
010502-53200	POSTAGE	450	500	500	486
010502-53300	OPERATING EXPENSES	15,000	15,000	15,000	16,289
010502-53750	SMALL EQUIPMENT	500	5,000	1,000	0
Total Supplies	& Materials	16,750	21,850	17,350	17,274
010502-54030	TRAINING & EDUCATION	1,500	2,000	1,500	(154)
010502-54200	PRINTING	0	500	500	0
010502-54247	INTERPRETERS	3,900	7,500	7,500	1,338
010502-54250	APPOINTED LEGAL COUNSEL	150,000	130,000	130,000	87,119
010502-54260	CIVIL APPOINTMENTS & COSTS	41,142	50,000	50,000	27,050
010502-54265	VISITING JUDGES TRAVEL	500	0	0	0
010502-54270	OTHER CIVIL COURT COSTS	0	0	0	0
010502-54520	TELEPHONE	750	0	0	0
Total Other Ch	arges & Services	197,792	190,000	189,500	115,353
Total Expen	dituras	720,522	719,245	655,245	553,542
rotai Expen	unures	120,322	/17,243	055,245	333,342

DEPT 505: 15th DISTRICT COURT

		2024 Proposed	2023 Revised	2023 Original	
Account Number	Account Name	Budget	Budget	Budget	2022 Actual
010505-51030	PERSONNEL SALARIES	279,954	267,136	267,136	227,912
010505-51080	PART-TIME	27,600	34,969	34,969	21,309
010505-52010	SOCIAL SECURITY TAXES	21,708	21,200	21,200	17,638
010505-52020	GROUP HEALTH INSURANCE	55,200	51,840	51,840	43,560
010505-52030	RETIREMENT	26,835	28,943	28,943	24,102
010505-52031	457 DEFERRED COMP EXPENSE	7,664	8,107	8,107	6,974
010505-52040	UNEMPLOYMENT INSURANCE	492	629	629	413
010505-52050	WORKERS COMPENSATION	400	502	502	450
Total Personnel		419,853	413,326	413,326	342,358
010505-53100	OFFICE SUPPLIES	1,400	1,500	1,500	1,444
010505-53200	POSTAGE	348	400	400	320
010505-53300	OPERATING EXPENSES	17,000	18,000	18,000	17,546
010505-53750	SMALL EQUIPMENT	500	1,500	1,500	0
Total Supplies		19,248	21,400	21,400	19,310
010505-54030	TRAINING & EDUCATION	600	1,500	1,500	(575)
010505-54200	PRINTING	600	1,000	1,000	65
010505-54247	INTERPRETERS	7,500	10,000	10,000	8,029
010505-54250	APPOINTED LEGAL COUNSEL	300,000	262,000	262,000	236,791
010505-54260	CIVIL APPOINTMENTS & COSTS	2,000	7,000	7,000	0
010505-54265	VISITING JUDGES TRAVEL	400	1,000	1,000	348
010505-54270	OTHER CIVIL COURT COSTS	4,000	6,000	6,000	3,258
010505-54280	CPS APPOINTMENTS	100,000	100,000	100,000	64,493
010505-54490	MISCELLANEOUS	2,800	3,500	3,500	2,231
010505-54520	TELEPHONE	750	50	50	0
010505-54600	EQUIPMENT RENTAL	100	300	3,000	(268)
Total Other Cha	arges & Services	418,750	392,350	395,050	314,372
010505-56250	LEASE PRINCIPAL EXPENSE	2,000	2,600	0	1,918
010505-56650	LEASE INTEREST EXPENSE	100	100	0	8
Total Debt Serv		2,100	2,700	0	1,926
Total Expen	ditures	859,951	829,776	829,776	677,966
rotai Expen	uituics	039,931	629,770	029,170	077,900

DEPT 506: 59th DISTRICT COURT

		2024 Proposed	2023 Revised	2023 Original	
Account Number	Account Name	Budget	Budget	Budget	2022 Actual
010506-51030	PERSONNEL SALARIES	225,739	215,032	215,032	198,954
010506-51080	PART-TIME	12,300	8,860	8,860	2,113
010506-52010	SOCIAL SECURITY TAXES	16,873	15,870	15,870	14,211
010506-52020	GROUP HEALTH INSURANCE	41,400	38,880	38,880	35,640
010506-52030	RETIREMENT	21,779	20,746	20,746	20,097
010506-52031	457 DEFERRED COMP EXPENSE	7,691	7,329	7,329	6,882
010506-52040	UNEMPLOYMENT INSURANCE	381	466	466	333
010506-52050	WORKERS COMPENSATION	309	370	370	364
Total Personnel	I	326,472	307,553	307,553	278,594
010506-53100	OFFICE SUPPLIES	1,150	1,000	1,000	1,042
010506-53200	POSTAGE	400	400	400	381
010506-53300	OPERATING EXPENSES	3,400	3,000	3,000	4,769
010506-53750	SMALL EQUIPMENT	500	1,500	1,500	0
Total Supplies	& Materials	5,450	5,900	5,900	6,192
010506-54030	TRAINING & EDUCATION	2,700	3,500	3,500	1,913
010506-54200	PRINTING	630	1,000	1,000	63
010506-54247	INTERPRETERS	2,500	8,000	8,000	728
010506-54250	APPOINTED LEGAL COUNSEL	300,000	210,000	210,000	184,968
010506-54260	CIVIL APPOINTMENTS & COSTS	2,150	6,000	6,000	400
010506-54265	VISITING JUDGES TRAVEL	63	0	0	43
010506-54270	OTHER CIVIL COURT COSTS	1,950	4,500	4,500	476
010506-54280	CPS APPOINTMENTS	100,000	72,000	72,000	58,024
010506-54490	MISCELLANEOUS	2,575	2,850	2,850	2,231
010506-54520	TELEPHONE	600	0	0	0
010506-54600	EQUIPMENT RENTAL	50	200	750	(41)
Total Other Cha	arges & Services	413,218	308,050	308,600	248,805
010506-56250	LEASE PRINCIPAL EXPENSE	300	500	0	214
010506-56650	LEASE INTEREST EXPENSE	50	50	0	2
Total Debt Serv		350	550	0	216
Total Expen	ditures	745,490	622,053	622,053	533,807

DEPT 508: 397th DISTRICT COURT

		2024 Proposed	2023 Revised	2023 Original	
Account Number	Account Name	Budget	Budget	Budget	2022 Actual
010508-51030	PERSONNEL SALARIES	230,025	219,202	219,202	201,518
010508-51080	PART-TIME	12,300	5,537	5,537	5,227
010508-52010	SOCIAL SECURITY TAXES	17,847	16,493	16,493	15,161
010508-52020	GROUP HEALTH INSURANCE	41,400	38,880	38,880	33,660
010508-52030	RETIREMENT	22,364	21,155	21,155	20,699
010508-52031	457 DEFERRED COMP EXPENSE	9,676	7,534	7,534	6,985
010508-52040	UNEMPLOYMENT INSURANCE	387	472	472	343
010508-52050	WORKERS COMPENSATION	315	375	375	373
Total Personnel		334,314	309,648	309,648	283,966
010508-53100	OFFICE SUPPLIES	1,440	2,000	2,000	1,529
010508-53200	POSTAGE	400	600	600	393
010508-53300	OPERATING EXPENSES	2,440	2,500	2,500	2,471
010508-53750	SMALL EQUIPMENT	1,450	3,000	3,000	1,398
Total Supplies	& Materials	5,730	8,100	8,100	5,791
010508-54030	TRAINING & EDUCATION	3,125	4,000	4,000	2,737
010508-54200	PRINTING	0	600	600	0
010508-54247	INTERPRETERS	7,200	10,000	10,000	7,904
010508-54250	APPOINTED LEGAL COUNSEL	300,000	240,000	240,000	210,871
010508-54260	CIVIL APPOINTMENTS & COSTS	1,650	5,000	5,000	0
010508-54265	VISITING JUDGES TRAVEL	200	500	500	0
010508-54270	OTHER INDIGENT COURT COSTS	850	2,000	2,000	325
010508-54280	CPS APPOINTMENTS	100,000	85,000	85,000	86,208
010508-54490	MISCELLANEOUS	2,631	3,000	3,000	2,231
010508-54520	TELEPHONE	850	850	850	637
010508-54600	EQUIPMENT RENTAL	50	200	750	(41)
Total Other Cha	arges & Services	416,556	351,150	351,700	310,872
010508-56250	LEASE PRINCIPAL EXPENSE	300	500	0	214
010508-56650	LEASE INTEREST EXPENSE	50	50	0	2
Total Debt Serv	rice	350	550	0	216
Total Expen	ditures	756,950	669,448	669,448	600,845
Total Expen	dituics	130,930	007,440	007,740	000,043

DEPT 511: JUSTICE OF THE PEACE #1

		2024 Proposed	2023 Revised	2023 Original	2022
Account Number	Account Name	Budget	Budget	Budget	2022 Actual
010511-51010	ELECTED OFFICIAL SALARIES	86,747	83,216	83,216	87,224
010511-51030	PERSONNEL SALARIES	135,922	121,262	130,262	126,617
010511-52010	SOCIAL SECURITY TAXES	15,916	14,325	14,325	14,647
010511-52020	GROUP HEALTH INSURANCE	55,200	43,840	51,840	45,540
010511-52030	RETIREMENT	20,776	20,441	20,441	20,505
010511-52031	457 DEFERRED COMP EXPENSE	5,617	2,617	5,617	5,267
010511-52040	UNEMPLOYMENT INSURANCE	217	273	273	210
010511-52050	WORKERS COMPENSATION	290	356	356	390
Total Personnel		320,685	286,330	306,330	300,400
010511-53100	OFFICE SUPPLIES	2.500	2,000	2,000	1.751
010511-53100	POSTAGE	2,500 2,500	2,000	2,000	1,751 3,179
010511-53200	OPERATING EXPENSES	2,300 500	2,000 500	2,000 500	3,179 99
Total Supplies		5,500	4,500	4,500	5,029
Total Supplies	& iviaterials		4,300	4,500	3,029
010511-54000	PROFESSIONAL SERVICES	50,000	52,000	52,000	62,672
010511-54030	TRAINING & EDUCATION	4,000	8,800	8,800	2,824
010511-54080	LOCAL TRAVEL	3,020	2,600	2,600	2,442
010511-54200	PRINTING	100	200	200	44
010511-54520	TELEPHONE	775	900	900	706
010511-54550	REPAIRS & MAINTENANCE	0	200	200	0
010511-54600	EQUIPMENT RENTAL	50	200	2,100	(209)
Total Other Cha	arges & Services	57,945	64,900	66,800	68,479
010511-56250	LEASE PRINCIPAL EXPENSE	1,400	1,800	0	1,433
010511-56650	LEASE INTEREST EXPENSE	50	100	0	13
Total Debt Serv		1,450	1,900	0	1,446
Total Expen	ditures	385,580	357,630	377,630	375,354

DEPT 512: JUSTICE OF THE PEACE #2

		2024 Proposed	2023 Revised	2023 Original	
Account Number	Account Name	Budget	Budget	Budget	2022 Actual
010512-51010	ELECTED OFFICIAL SALARIES	81,655	77,732	77,732	72,874
010512-51030	PERSONNEL SALARIES	97,626	94,623	94,623	88,725
010512-52010	SOCIAL SECURITY TAXES	12,405	12,353	12,353	11,557
010512-52020	GROUP HEALTH INSURANCE	41,400	38,880	38,880	35,640
010512-52030	RETIREMENT	16,872	16,506	16,506	16,204
010512-52031	457 DEFERRED COMP EXPENSE	1,559	4,563	4,563	4,280
010512-52040	UNEMPLOYMENT INSURANCE	156	198	198	147
010512-52050	WORKERS COMPENSATION	233	288	288	292
Total Personne	1	251,906	245,143	245,143	229,719
010512-53100	OFFICE SUPPLIES	3,500	4,000	4,000	4,467
010512-53200	POSTAGE	3,500	3,000	3,000	1,865
010512-53300	OPERATING EXPENSES	2,000	2,000	2,000	1,213
Total Supplies	& Materials	9,000	9,000	9,000	7,545
010512-54000	PROFESSIONAL SERVICES	60,000	70,000	70,000	75,582
010512-54030	TRAINING & EDUCATION	4,000	2,500	2,500	4,318
010512-54080	LOCAL TRAVEL	3,500	4,300	4,300	2,723
010512-54200	PRINTING	500	800	800	214
010512-54520	TELEPHONE	3,000	3,000	3,000	3,233
010512-54600	EQUIPMENT RENTAL	50	100	1,400	(93)
Total Other Ch	arges & Services	71,050	80,700	82,000	85,977
		,			
010512-56250	LEASE PRINCIPAL EXPENSE	1,300	1,200	0	641
010512-56650	LEASE INTEREST EXPENSE	50	100	0	6
Total Debt Serv	vice	1,350	1,300	0	647
Total Expen	aditures	333,306	336,143	336,143	323,888
10th Expen			330,113	330,113	323,300

DEPT 513: JUSTICE OF THE PEACE #3

		2024 Proposed	2023 Revised	2023 Original	
Account Number	Account Name	Budget	Budget	Budget	2022 Actual
010513-51010	ELECTED OFFICIAL SALARIES	67,568	64,366	64,366	60,368
010513-51030	PERSONNEL SALARIES	45,220	42,781	42,781	40,131
010513-51080	PART-TIME	24,022	22,876	22,876	17,956
010513-52010	SOCIAL SECURITY TAXES	9,447	8,923	8,923	8,088
010513-52020	GROUP HEALTH INSURANCE	27,600	25,920	25,920	23,760
010513-52030	RETIREMENT	13,190	12,537	12,537	11,969
010513-52031	457 DEFERRED COMP EXPENSE	4,561	4,345	4,345	4,075
010513-52040	UNEMPLOYMENT INSURANCE	110	138	138	96
010513-52050	WORKERS COMPENSATION	178	218	218	214
Total Personne	1	191,896	182,104	182,104	166,657
010513-53100	OFFICE SUPPLIES	3,000	2,000	2,000	2,144
010513-53200	POSTAGE	800	800	800	537
010513-53300	OPERATING EXPENSES	1,500	1,000	1,000	917
010513-53750	SMALL EQUIPMENT	5,000	2,500	2,500	0
Total Supplies	& Materials	10,300	6,300	6,300	3,598
010513-54000	PROFESSIONAL SERVICES	50,000	50,000	50,000	71 244
			50,000	50,000	71,344
010513-54030	TRAINING & EDUCATION	3,000	4,000	4,000	596
010513-54080	LOCAL TRAVEL	5,000	5,000	5,000	2,561
010513-54200	PRINTING	150	150	150	44
010513-54520	TELEPHONE	2,300	2,300	2,300	1,447
010513-54540	UTILITIES	4,700	4,700	4,700	5,022
010513-54600	EQUIPMENT RENTAL	0	0	0	(857)
Total Other Ch	arges & Services	65,150	66,150	66,150	80,157
010513-56250	LEASE PRINCIPAL EXPENSE	0	0	0	855
010513-56650	LEASE INTEREST EXPENSE	$\overset{\circ}{0}$	0	0	2
Total Debt Serv		0	0	0	857
Total Expen	ditures	267,346	254,554	254,554	251,269

DEPT 514: JUSTICE OF THE PEACE #4

Account Number			2024 Proposed	2023 Revised	2023 Original	
010514-51030   PERSONNEL SALARIES   46,492   29,278   44,278   28,211   010514-51080   PART-TIME   22,090   16,041   21,041   19,371   101514-52010   SOCIAL SECURITY TAXES   9,711   9,761   9,761   9,761   7,769   010514-52020   GROUP HEALTH INSURANCE   27,600   13,680   22,680   20,790   010514-52030   RETIREMENT   12,558   11,060   12,060   10,515   010514-52040   UNEMPLOYMENT INSURANCE   109   131   131   77   101514-52050   WORKERS COMPENSATION   175   211   211   196   10514-52050   UNEMPLOYMENT INSURANCE   109   131   144,108   174,108   146,903   10514-5300   OFFICE SUPPLIES   2,700   2,600   2,600   1,505   010514-53200   POSTAGE   800   700   700   295   010514-53200   OPERATING EXPENSES   1,000   800   800   873   010514-53750   SMALL EQUIPMENT   2,400   600   600   0 0	Account Number	Account Name	Budget	Budget	Budget	2022 Actual
010514-51030   PERSONNEL SALARIES   46,492   29,278   44,278   28,211   010514-51080   PART-TIME   22,090   16,041   21,041   19,371   101514-52010   SOCIAL SECURITY TAXES   9,711   9,761   9,761   9,761   7,769   010514-52020   GROUP HEALTH INSURANCE   27,600   13,680   22,680   20,790   010514-52030   RETIREMENT   12,558   11,060   12,060   10,515   010514-52040   UNEMPLOYMENT INSURANCE   109   131   131   77   101514-52050   WORKERS COMPENSATION   175   211   211   196   10514-52050   UNEMPLOYMENT INSURANCE   109   131   144,108   174,108   146,903   10514-5300   OFFICE SUPPLIES   2,700   2,600   2,600   1,505   010514-53200   POSTAGE   800   700   700   295   010514-53200   OPERATING EXPENSES   1,000   800   800   873   010514-53750   SMALL EQUIPMENT   2,400   600   600   0 0	010514 51010	ELECTED OFFICIAL CALADIES	CC 000	(2.04)	62.046	50.074
010514-51080   PART-TIME   22,090   16,041   21,041   19,371   1010514-52010   SOCIAL SECURITY TAXES   9,711   9,761   9,761   7,769   10514-52020   GROUP HEALTH INSURANCE   27,600   13,680   22,680   20,790   10514-52030   RETIREMENT   12,558   11,060   12,060   10,515   1010514-52030   UNEMPLOYMENT INSURANCE   109   131   131   77   1010514-52050   WORKERS COMPENSATION   175   211   211   196   10514-52050   VORKERS COMPENSATION   184,743   144,108   174,108   146,903   10514-53100   OFFICE SUPPLIES   2,700   2,600   2,600   1,505   1010514-53200   POSTAGE   800   700   700   295   1010514-53200   OPERATING EXPENSES   1,000   800   800   873   1010514-53300   OPERATING EXPENSES   1,000   800   800   873   1010514-53300   OPERATING EXPENSES   1,000   800   800   873   1010514-5300   PROFESSIONAL SERVICES   50,000   4,700   4,700   2,673   1010514-54030   TRAINING & EDUCATION   6,000   5,000   5,000   2,316   1010514-54030   TRAINING & EDUCATION   6,000   5,000   5,000   2,316   1010514-54080   LOCAL TRAVEL   6,000   5,000   5,000   4,048   1010514-54540   UTILITIES   4,500   6,000   5,000   5,000   4,799   1010514-54540   UTILITIES   4,500   6,000   6,000   6,000   4,579   1010514-54540   EUIPMENT RENTAL   0   0   0   800   (545)   10514-54600   EQUIPMENT RENTAL   0   0   0   800   (545)   10514-5650   LEASE PRINCIPAL EXPENSE   620   750   0   1,132   10514-56600   LEASE INTEREST EXPENSE   12   50   0   3   10514-56600   LEASE INTEREST EXPENSE   12   50   0   3   10514-56600   1,135   10514-56600   LEASE INTEREST EXPENSE   12   50   0   0   1,135   10514-56600   1,135   10514-56600   1,135						
010514-52010   SOCIAL SECURITY TAXES   9,711   9,761   9,761   7,769     010514-52020   GROUP HEALTH INSURANCE   27,600   13,680   22,680   20,790     010514-52030   RETIREMENT   12,558   11,060   12,060   10,515     010514-52040   UNEMPLOYMENT INSURANCE   109   131   131   77     010514-52050   WORKERS COMPENSATION   175   211   211   196     Total Personnel   2,700   2,600   2,600   2,600   1,505     010514-53100   OFFICE SUPPLIES   2,700   2,600   2,600   2,500   2,950     010514-53200   POSTAGE   800   700   700   295     010514-53730   OPERATING EXPENSES   1,000   800   800   873     010514-53750   SMALL EQUIPMENT   2,400   600   600   0     Total Supplies & Materials   6,900   4,700   4,700   2,673     010514-54000   PROFESSIONAL SERVICES   50,000   4,7500   5,000   2,316     010514-54030   TRAINING & EDUCATION   6,000   5,000   5,000   4,048     010514-54030   TRAINING & EDUCATION   6,000   5,000   5,000   4,048     010514-5400   PRINTING   251   150   150   279     010514-5400   PRINTING   2,000   2,500   2,500   4,048     010514-5400   PRINTING   2,000   2,500   2,500   3,000     010514-5400   EQUIPMENT RENTAL   0   0   0   800   6,459     010514-5450   TELEPHONE   2,000   2,500   2,500   3,000     010514-5450   ELASE PRINCIPAL EXPENSE   620   750   0   1,132     010514-5650   LEASE PRINCIPAL EXPENSE   620   750   0   1,132     010514-5650   LEASE INTEREST EXPENSE   12   50   0   3     010514-56650   LEASE INTEREST EXPENSE   12   50   0   3     010514-56650   LEASE INTEREST EXPENSE   12   50   0   0   1,135     010514-56650   LEASE INTEREST EXPENSE   12   50   0   0   1,135     010514-56650   LEASE INTEREST EXPENSE   12   50   0   0   1,135     010514-56650   LEASE INTEREST EXPENSE   12   50   0   0   1,135     010514-56650   LEASE INTEREST EXPENSE   12   50   0   0   1,135     010514-56650   LEASE INTEREST EXPENSE   12   50			· · · · · · · · · · · · · · · · · · ·	,	,	
010514-52020         GROUP HEALTH INSURANCE         27,600         13,680         22,680         20,790           010514-52030         RETIREMENT         12,558         11,060         12,060         10,515           010514-52040         UNEMPLOYMENT INSURANCE         109         131         131         77           010514-52050         WORKERS COMPENSATION         175         211         211         196           Total Personnel         184,743         144,108         174,108         146,903           010514-53100         OFFICE SUPPLIES         2,700         2,600         2,600         1,505           010514-53100         POFTAGE         800         700         700         295           010514-53200         POSTAGE         800         700         700         295           010514-53300         OPERATING EXPENSES         1,000         800         800         873           010514-53750         SMALL EQUIPMENT         2,400         600         600         0           Total Supplies & Materials         50,000         47,500         47,500         67,423           010514-54000         PROFESSIONAL SERVICES         50,000         4,500         5,000         5,000         2,316			· · · · · · · · · · · · · · · · · · ·			,
12,558   11,060   12,060   10,515   101514-52040   UNEMPLOYMENT INSURANCE   109   131   131   77   101514-52050   WORKER COMPENSATION   175   211   211   196   184,743   144,108   174,108   146,903   10514-53100   OFFICE SUPPLIES   2,700   2,600   2,600   2,600   1,505   10514-53200   POSTAGE   800   700   700   700   295   10514-53300   OPERATING EXPENSES   1,000   800   800   873   101514-53750   SMALL EQUIPMENT   2,400   600   600   600   0   0   10514-53000   PROFESSIONAL SERVICES   50,000   4,700   4,700   2,673   10514-54000   PROFESSIONAL SERVICES   50,000   47,500   5,000   2,316   101514-54030   TRAINING & EDUCATION   6,000   5,000   5,000   4,048   101514-54520   PRINTING   251   150   150   279   101514-54520   PRINTING   251   150   150   279   101514-54520   PRINTING   2,000   2,500   2,500   1,923   101514-54540   UTILITIES   4,500   6,000   6,000   4,579   101514-54520   ELEPHONE   2,000   2,500   2,500   2,500   1,923   101514-54520   ELEPHONE   2,000   2,500   6,000   6,000   4,579   101514-54520   ELEPHONE   2,000   2,500   2,500   2,500   1,923   101514-54520   ELEPHONE   2,000   2,500   6,000   6,000   4,579   101514-54520   ELEPHONE   2,000   2,500   2,500   2,500   2,500   2,500   1,923   1,500						
10514-52040   UNEMPLOYMENT INSURANCE   109   131   131   77						
101514-52050         WORKERS COMPENSATION         175         211         211         196           Total Personnel         184,743         144,108         174,108         146,903           010514-53100         OFFICE SUPPLIES         2,700         2,600         2,600         1,505           010514-53200         POSTAGE         800         700         700         295           010514-53300         OPERATING EXPENSES         1,000         800         800         873           010514-53750         SMALL EQUIPMENT         2,400         600         600         0           Total Supplies & Materials         6,900         47,000         47,000         47,000         2,673           010514-54000         PROFESSIONAL SERVICES         50,000         47,500         47,500         67,423           010514-54030         TRAINING & EDUCATION         6,000         5,000         5,000         2,316           010514-54080         LOCAL TRAVEL         6,000         5,000         5,000         4,48           010514-54200         PRINTING         251         150         150         279           010514-54520         TELEPHONE         2,000         2,500         2,500         1,923			· ·			*
Total Personnel         184,743         144,108         174,108         146,903           010514-53100         OFFICE SUPPLIES         2,700         2,600         2,600         1,505           010514-53200         POSTAGE         800         700         700         295           010514-53300         OPERATING EXPENSES         1,000         800         800         873           010514-53750         SMALL EQUIPMENT         2,400         600         600         0           Total Supplies & Materials         6,900         47,500         47,500         2,673           010514-54000         PROFESSIONAL SERVICES         50,000         47,500         47,500         67,423           010514-54000         PROFESSIONAL SERVICES         50,000         47,500         47,500         67,423           010514-54000         PROFESSIONAL SERVICES         50,000         47,500         47,500         67,423           010514-54080         LOCAL TRAVEL         6,000         5,000         5,000         2,316           010514-54200         PRINTING         251         150         150         279           010514-54520         TELEPHONE         2,000         2,500         2,500         1,223					_	
010514-53100         OFFICE SUPPLIES         2,700         2,600         2,600         1,505           010514-53200         POSTAGE         800         700         700         295           010514-53300         OPERATING EXPENSES         1,000         800         800         873           010514-53750         SMALL EQUIPMENT         2,400         600         600         600         0           Total Supplies & Materials         6,900         4,700         4,700         2,673           010514-54000         PROFESSIONAL SERVICES         50,000         47,500         47,500         67,423           010514-54030         TRAINING & EDUCATION         6,000         5,000         5,000         2,316           010514-54080         LOCAL TRAVEL         6,000         5,000         5,000         4,048           010514-54200         PRINTING         251         150         150         279           010514-54520         TELEPHONE         2,000         2,500         2,500         1,923           010514-54540         UTILITIES         4,500         6,000         6,000         4,509           010514-54600         EQUIPMENT RENTAL         0         0         800         (545)      <						
010514-53200         POSTAGE         800         700         700         295           010514-53300         OPERATING EXPENSES         1,000         800         800         873           010514-53750         SMALL EQUIPMENT         2,400         600         600         0           Total Supplies & Materials         6,900         4,700         4,700         2,673           010514-54000         PROFESSIONAL SERVICES         50,000         47,500         47,500         67,423           010514-54030         TRAINING & EDUCATION         6,000         5,000         5,000         2,316           010514-54080         LOCAL TRAVEL         6,000         5,000         5,000         4,48           010514-54200         PRINTING         251         150         150         279           010514-54520         TELEPHONE         2,000         2,500         2,500         1,923           010514-54540         UTILITIES         4,500         6,000         6,000         4,579           010514-54600         EQUIPMENT RENTAL         0         0         800         (545)           Total Other Charges & Services         68,751         66,150         66,950         80,023           010514-5650	Total Personne		184,743	144,108	174,108	146,903
010514-53200         POSTAGE         800         700         700         295           010514-53300         OPERATING EXPENSES         1,000         800         800         873           010514-53750         SMALL EQUIPMENT         2,400         600         600         0           Total Supplies & Materials         6,900         4,700         4,700         2,673           010514-54000         PROFESSIONAL SERVICES         50,000         47,500         47,500         67,423           010514-54030         TRAINING & EDUCATION         6,000         5,000         5,000         2,316           010514-54080         LOCAL TRAVEL         6,000         5,000         5,000         4,48           010514-54200         PRINTING         251         150         150         279           010514-54520         TELEPHONE         2,000         2,500         2,500         1,923           010514-54540         UTILITIES         4,500         6,000         6,000         4,579           010514-54600         EQUIPMENT RENTAL         0         0         800         (545)           Total Other Charges & Services         68,751         66,150         66,950         80,023           010514-5650	010514-53100	OFFICE SUPPLIES	2.700	2.600	2 600	1 505
010514-53300         OPERATING EXPENSES         1,000         800         800         873           010514-53750         SMALL EQUIPMENT         2,400         600         600         0           Total Supplies & Materials         6,900         4,700         4,700         2,673           010514-54000         PROFESSIONAL SERVICES         50,000         47,500         47,500         67,423           010514-54030         TRAINING & EDUCATION         6,000         5,000         5,000         2,316           010514-54080         LOCAL TRAVEL         6,000         5,000         5,000         4,048           010514-54200         PRINTING         251         150         150         279           010514-54520         TELEPHONE         2,000         2,500         2,500         1,923           010514-54540         UTILITIES         4,500         6,000         6,000         4,579           010514-54600         EQUIPMENT RENTAL         0         0         800         545           Total Other Charges & Services         68,751         66,150         66,950         80,023           010514-56250         LEASE PRINCIPAL EXPENSE         12         50         0         1,132           0105			,			
010514-53750         SMALL EQUIPMENT         2,400         600         600         0           Total Supplies & Materials         6,900         4,700         4,700         2,673           010514-54000         PROFESSIONAL SERVICES         50,000         47,500         47,500         67,423           010514-54030         TRAINING & EDUCATION         6,000         5,000         5,000         2,316           010514-54080         LOCAL TRAVEL         6,000         5,000         5,000         4,048           010514-54200         PRINTING         251         150         150         279           010514-54520         TELEPHONE         2,000         2,500         2,500         1,923           010514-54540         UTILITIES         4,500         6,000         6,000         4,579           010514-54600         EQUIPMENT RENTAL         0         0         800         (545)           Total Other Charges & Services         68,751         66,150         66,950         80,023           010514-5650         LEASE PRINCIPAL EXPENSE         620         750         0         1,132           010514-56650         LEASE INTEREST EXPENSE         12         50         0         3           Total						
Total Supplies & Materials         6,900         4,700         4,700         2,673           010514-54000         PROFESSIONAL SERVICES         50,000         47,500         47,500         67,423           010514-54030         TRAINING & EDUCATION         6,000         5,000         5,000         2,316           010514-54080         LOCAL TRAVEL         6,000         5,000         5,000         4,048           010514-54200         PRINTING         251         150         150         279           010514-54520         TELEPHONE         2,000         2,500         2,500         1,923           010514-54540         UTILITIES         4,500         6,000         6,000         4,579           010514-54600         EQUIPMENT RENTAL         0         0         800         (545)           Total Other Charges & Services         68,751         66,150         66,950         80,023           010514-56250         LEASE PRINCIPAL EXPENSE         620         750         0         1,132           010514-56650         LEASE INTEREST EXPENSE         12         50         0         3           Total Debt Service         632         800         0         1,135			· · · · · · · · · · · · · · · · · · ·			
010514-54000         PROFESSIONAL SERVICES         50,000         47,500         47,500         67,423           010514-54030         TRAINING & EDUCATION         6,000         5,000         5,000         2,316           010514-54080         LOCAL TRAVEL         6,000         5,000         5,000         4,048           010514-54200         PRINTING         251         150         150         279           010514-54520         TELEPHONE         2,000         2,500         2,500         1,923           010514-54540         UTILITIES         4,500         6,000         6,000         4,579           010514-54600         EQUIPMENT RENTAL         0         0         800         (545)           Total Other Charges & Services         68,751         66,150         66,950         80,023           010514-56250         LEASE PRINCIPAL EXPENSE         620         750         0         1,132           010514-56650         LEASE INTEREST EXPENSE         12         50         0         3           Total Debt Service         632         800         0         1,135		•				
010514-54030         TRAINING & EDUCATION         6,000         5,000         5,000         2,316           010514-54080         LOCAL TRAVEL         6,000         5,000         5,000         4,048           010514-54200         PRINTING         251         150         150         279           010514-54520         TELEPHONE         2,000         2,500         2,500         1,923           010514-54540         UTILITIES         4,500         6,000         6,000         4,579           010514-54600         EQUIPMENT RENTAL         0         0         800         (545)           Total Other Charges & Services         68,751         66,150         66,950         80,023           010514-56250         LEASE PRINCIPAL EXPENSE         620         750         0         1,132           010514-56650         LEASE INTEREST EXPENSE         12         50         0         3           Total Debt Service         632         800         0         1,135						
010514-54080         LOCAL TRAVEL         6,000         5,000         5,000         4,048           010514-54200         PRINTING         251         150         150         279           010514-54520         TELEPHONE         2,000         2,500         2,500         1,923           010514-54540         UTILITIES         4,500         6,000         6,000         4,579           010514-54600         EQUIPMENT RENTAL         0         0         800         (545)           Total Other Charges & Services         68,751         66,150         66,950         80,023           010514-56250         LEASE PRINCIPAL EXPENSE         620         750         0         1,132           010514-56650         LEASE INTEREST EXPENSE         12         50         0         3           Total Debt Service         632         800         0         1,135	010514-54000	PROFESSIONAL SERVICES	50,000	47,500	47,500	67,423
010514-54200         PRINTING         251         150         150         279           010514-54520         TELEPHONE         2,000         2,500         2,500         1,923           010514-54540         UTILITIES         4,500         6,000         6,000         4,579           010514-54600         EQUIPMENT RENTAL         0         0         800         (545)           Total Other Charges & Services         68,751         66,150         66,950         80,023           010514-56250         LEASE PRINCIPAL EXPENSE         620         750         0         1,132           010514-56650         LEASE INTEREST EXPENSE         12         50         0         3           Total Debt Service         632         800         0         1,135	010514-54030	TRAINING & EDUCATION	6,000	5,000	5,000	2,316
010514-54520       TELEPHONE       2,000       2,500       2,500       1,923         010514-54540       UTILITIES       4,500       6,000       6,000       4,579         010514-54600       EQUIPMENT RENTAL       0       0       800       (545)         Total Other Charges & Services       68,751       66,150       66,950       80,023         010514-56250       LEASE PRINCIPAL EXPENSE       620       750       0       1,132         010514-56650       LEASE INTEREST EXPENSE       12       50       0       3         Total Debt Service       632       800       0       1,135	010514-54080	LOCAL TRAVEL	6,000	5,000	5,000	4,048
010514-54540         UTILITIES         4,500         6,000         6,000         4,579           010514-54600         EQUIPMENT RENTAL         0         0         800         (545)           Total Other Charges & Services         68,751         66,150         66,950         80,023           010514-56250         LEASE PRINCIPAL EXPENSE         620         750         0         1,132           010514-56650         LEASE INTEREST EXPENSE         12         50         0         3           Total Debt Service         632         800         0         1,135	010514-54200	PRINTING	251	150	150	279
010514-54600         EQUIPMENT RENTAL         0         0         800         (545)           Total Other Charges & Services         68,751         66,150         66,950         80,023           010514-56250         LEASE PRINCIPAL EXPENSE         620         750         0         1,132           010514-56650         LEASE INTEREST EXPENSE         12         50         0         3           Total Debt Service         632         800         0         1,135	010514-54520	TELEPHONE	2,000	2,500	2,500	1,923
Total Other Charges & Services         68,751         66,150         66,950         80,023           010514-56250         LEASE PRINCIPAL EXPENSE         620         750         0         1,132           010514-56650         LEASE INTEREST EXPENSE         12         50         0         3           Total Debt Service         632         800         0         1,135	010514-54540	UTILITIES	4,500	6,000	6,000	4,579
010514-56250       LEASE PRINCIPAL EXPENSE       620       750       0       1,132         010514-56650       LEASE INTEREST EXPENSE       12       50       0       3         Total Debt Service       632       800       0       1,135			0	0	800	(545)
010514-56650       LEASE INTEREST EXPENSE       12       50       0       3         Total Debt Service       632       800       0       1,135	Total Other Ch	arges & Services	68,751	66,150	66,950	80,023
010514-56650       LEASE INTEREST EXPENSE       12       50       0       3         Total Debt Service       632       800       0       1,135	010514 56250	I EASE DDINCIDAL EVDENSE	620	750	0	1 122
Total Debt Service 632 800 0 1,135						
Total Expenditures 261,026 215,758 245,758 230,734	Total Debt Sel	VICC	032	800	0	1,133
	Total Expen	nditures	261,026	215,758	245,758	230,734

DEPT 521: CONSTABLE #1

		2024 Proposed	2023 Revised	2023 Original	
Account Number	Account Name	Budget	Budget	Budget	2022 Actual
010521-51010	ELECTED OFFICIAL SALARIES	63,074	60,054	60,054	56,284
010521-51080	PART-TIME	40,188	38,273	38,273	0
010521-52010	SOCIAL SECURITY TAXES	7,851	7,470	7,470	4,246
010521-52020	GROUP HEALTH INSURANCE	13,800	12,960	12,960	11,880
010521-52030	RETIREMENT	10,031	9,552	9,552	5,869
010521-52031	457 DEFERRED COMP EXPENSE	4,258	4,054	4,054	3,799
010521-52040	UNEMPLOYMENT INSURANCE	64	70	70	0
010521-52050	WORKERS COMPENSATION	1,578	1,915	1,915	775
Total Personne	1	140,844	134,348	134,348	82,853
010521-53100	OFFICE SUPPLIES	1,270	3,500	3,500	311
010521-53300	OPERATING EXPENSES	1,422	3,627	3,000	15
010521-53560	GAS & OIL	4,000	6,000	6,000	3,001
010521-53585	VEHICLE MAINTENANCE	5,000	4,000	4,000	1,225
010521-53585	REPAIRS & MAINTENANCE SUPPLIES	0	4,925	3,000	1,161
010521-53750	SMALL EQUIPMENT	7,500	1,000	1,000	0
Total Supplies		19,192	23,052	20,500	5,713
010501 54500	TELEDIONE	1.000			
010521-54520	TELEPHONE	1,000	0	0	980
Total Other Ch	arges & Services	1,000	0	0	980
Total Expen	aditures	161,036	157,400	154,848	89,546

DEPT 522: CONSTABLE #2

Account Number	Account Name	Budget	Dudget	<b>.</b> .	
		C	Budget	Budget	2022 Actual
010522-51010	ELECTED OFFICIAL SALARIES	60,114	57,235	57,235	53,670
010522-52010	SOCIAL SECURITY TAXES	4,067	3,793	3,793	3,553
010522-52020	GROUP HEALTH INSURANCE	13,800	12,960	12,960	11,880
010522-52030	RETIREMENT	5,987	5,701	5,701	5,597
010522-52031	457 DEFERRED COMP EXPENSE	4,058	3,863	3,863	3,623
010522-52050	WORKERS COMPENSATION	919	872	872	739
Total Personnel		88,945	84,424	84,424	79,062
010522-53100	OFFICE SUPPLIES	1,000	500	500	0
010522-53300	OPERATING EXPENSES	1,500	1,000	1,000	124
010522-53560	GAS & OIL	4,000	4,000	4,000	2,035
010522-53585	VEHICLE MAINTENANCE	1,500	1,500	1,500	659
010522-53590	REPAIRS & MAINTENANCE SUPPLIES	0	0	0	19
010522-53750	SMALL EQUIPMENT	500	0	0	0
Total Supplies &	Materials	8,500	7,000	7,000	2,837
010522-54520	TELEPHONE	500	500	500	373
Total Other Char	ges & Services	500	500	500	373
Total Expendi	itures	97,945	91,924	91,924	82,272

DEPT 523: CONSTABLE #3

		2024 Proposed	2023 Revised	2023 Original	
Account Number	Account Name	Budget	Budget	Budget	2022 Actual
010523-51010	ELECTED OFFICIAL SALARIES	57,537	54,791	54,791	51,394
010523-52010	SOCIAL SECURITY TAXES	3,623	3,369	3,369	3,162
010523-52020	GROUP HEALTH INSURANCE	13,800	12,960	12,960	11,880
010523-52030	RETIREMENT	5,730	5,457	5,457	5,359
010523-52031	457 DEFERRED COMP EXPENSE	3,884	3,699	3,699	3,469
010523-52050	WORKERS COMPENSATION	880	835	835	708
Total Personne	I	85,454	81,111	81,111	75,972
010523-53100	OFFICE SUPPLIES	150	150	150	0
010523-53300	OPERATING EXPENSES	500	700	700	362
010523-53400	UNIFORMS	0	800	800	0
010523-53560	GAS & OIL	1,100	1,500	1,500	741
010523-53585	VEHICLE MAINTENANCE	200	950	950	0
010523-53750	SMALL EQUIPMENT	0	3,650	3,650	0
Total Supplies	& Materials	1,950	7,750	7,750	1,103
010523-54520	TELEPHONE	400	750	750	423
Total Other Ch	arges & Services	400	750	750	423
Total Expen	ditures	87,804	89,611	89,611	77,498

DEPT 524: CONSTABLE #4

		2024 Proposed	2023 Revised	2023 Original	
Account Number	Account Name	Budget	Budget	Budget	2022 Actual
010524-51010	ELECTED OFFICIAL SALARIES	57,297	54,551	54,551	51,153
010524-52010	SOCIAL SECURITY TAXES	3,713	3,347	3,347	3,124
010524-52020	GROUP HEALTH INSURANCE	13,800	12,960	12,960	11,880
010524-52030	RETIREMENT	5,707	5,433	5,433	5,334
010524-52031	457 DEFERRED COMP EXPENSE	3,868	3,682	3,682	3,453
010524-52050	WORKERS COMPENSATION	876	831	831	704
Total Personne	1	85,261	80,804	80,804	75,648
010524-53100	OFFICE SUPPLIES	500	300	300	170
010524-53300	OPERATING EXPENSES	1,000	2,000	2,000	384
010524-53560	GAS & OIL	3,500	4,000	4,000	3,579
010524-53585	VEHICLE MAINTENANCE	975	975	975	64
010524-53590	REPAIRS & MAINTENANCE SUPPLIES	0	0	0	652
<b>Total Supplies</b>	& Materials	5,975	7,275	7,275	4,849
010524-54520	TELEPHONE	1,000	1,000	1,000	885
Total Other Ch	arges & Services	1,000	1,000	1,000	885
Total Exper	nditures	92,236	89,079	89,079	81,382

DEPT 530: DISTRICT CLERK

		2024 Proposed	2023 Revised	2023 Original	
Account Number	Account Name	Budget	Budget	Budget	2022 Actual
010530-51010	ELECTED OFFICIAL SALARIES	94,520	89,996	89,996	84,408
010530-51030	PERSONNEL SALARIES	570,542	521,314	541,314	473,173
010530-51080	PART-TIME	26,345	23,093	25,093	19,118
010530-52010	SOCIAL SECURITY TAXES	51,571	47,400	48,400	42,574
010530-52020	GROUP HEALTH INSURANCE	163,232	155,520	155,520	129,690
010530-52030	RETIREMENT	66,528	61,153	63,153	58,205
010530-52031	457 DEFERRED COMP EXPENSE	21,633	21,342	21,342	19,204
010530-52040	UNEMPLOYMENT INSURANCE	952	1,215	1,215	819
010530-52050	WORKERS COMPENSATION	845	1,116	1,116	1,039
Total Personnel		996,168	922,149	947,149	828,230
010530-53100	OFFICE SUPPLIES	4,000	6,500	6,500	2,183
010530-53200	POSTAGE	39,000	40,000	40,000	36,121
010530-53300	OPERATING EXPENSES	6,000	6,000	6,000	7,622
010530-53360	PASSPORT SUPPLY EXPENSES	5,000	7,500	7,500	2,061
010530-53750	SMALL EQUIPMENT	3,000	4,000	4,000	2,780
Total Supplies	& Materials	57,000	64,000	64,000	50,767
010530-54030	TRAINING & EDUCATION	5,000	8,600	8,600	5,760
010530-54080	LOCAL TRAVEL	0	250	250	0
010530-54200	PRINTING	2,000	2,000	2,000	2,725
010530-54285	JURY COSTS	75,000	80,829	80,000	86,245
010530-54520	TELEPHONE	1,100	1,000	1,000	1,123
010530-54540	UTILITIES	4,000	4,000	4,000	0
010530-54550	REPAIRS & MAINTENANCE	0	1,500	1,500	0
010530-54600	EQUIPMENT RENTAL	500	4,000	6,000	4,363
Total Other Cha	arges & Services	87,600	102,179	103,350	100,216
010530-56250	LEASE PRINCIPAL EXPENSE	3,400	1,900	0	1,808
010530-56650	LEASE INTEREST EXPENSE	100	100	0	16
Total Debt Serv		3,500	2,000	0	1,824
Total Deat Bell		3,500	2,000	0	1,024
Total Expen	ditures	1,144,268	1,090,328	1,114,499	981,037

DEPT 535: COURT COLLECTIONS

	2024 Proposed	2023 Revised	2023 Original	
Account Name	Budget	Budget	Budget	2022 Actual
	153,369	144,573	144,573	135,492
SOCIAL SECURITY TAXES	11,655	10,455	10,455	9,775
GROUP HEALTH INSURANCE	41,400	38,880	38,880	35,640
RETIREMENT	14,773	13,929	13,929	13,668
457 DEFERRED COMP EXPENSE	4,962	4,723	4,723	4,425
UNEMPLOYMENT INSURANCE	246	303	303	225
WORKERS COMPENSATION	199	242	242	244
	226,604	213,105	213,105	199,469
OFFICE SUPPLIES	3,000	3 000	3 000	3,034
				2,489
	,			107
	500		500	479
SMALL EQUIPMENT	500	0	0	0
& Materials	8,600	9,401	9,401	6,109
TRAINING & EDUCATION	4 121	4 500	4 500	2,757
PRINTING				570
arges & Services	4,621	6,000	6,000	3,327
ditures	239,825	228,506	228,506	208,905
	PERSONNEL SALARIES SOCIAL SECURITY TAXES GROUP HEALTH INSURANCE RETIREMENT 457 DEFERRED COMP EXPENSE UNEMPLOYMENT INSURANCE WORKERS COMPENSATION  OFFICE SUPPLIES POSTAGE OPERATING EXPENSES UNIFORMS SMALL EQUIPMENT & Materials  TRAINING & EDUCATION PRINTING arges & Services	Account Name         Budget           PERSONNEL SALARIES         153,369           SOCIAL SECURITY TAXES         11,655           GROUP HEALTH INSURANCE         41,400           RETIREMENT         14,773           457 DEFERRED COMP EXPENSE         4,962           UNEMPLOYMENT INSURANCE         246           WORKERS COMPENSATION         199           OFFICE SUPPLIES         3,000           POSTAGE         3,000           OPERATING EXPENSES         1,600           UNIFORMS         500           SMALL EQUIPMENT         500           & Materials         8,600           TRAINING & EDUCATION         4,121           PRINTING         500           arges & Services         4,621	PERSONNEL SALARIES         153,369         144,573           SOCIAL SECURITY TAXES         11,655         10,455           GROUP HEALTH INSURANCE         41,400         38,880           RETIREMENT         14,773         13,929           457 DEFERRED COMP EXPENSE         4,962         4,723           UNEMPLOYMENT INSURANCE         246         303           WORKERS COMPENSATION         199         242           OFFICE SUPPLIES         3,000         3,000           POSTAGE         3,000         3,000           OPERATING EXPENSES         1,600         2,901           UNIFORMS         500         500           SMALL EQUIPMENT         500         0           & Materials         8,600         9,401           TRAINING & EDUCATION         4,121         4,500           PRINTING         500         1,500           arges & Services         4,621         6,000	Account Name         Budget         Budget         Budget           PERSONNEL SALARIES         153,369         144,573         144,573           SOCIAL SECURITY TAXES         11,655         10,455         10,455           GROUP HEALTH INSURANCE         41,400         38,880         38,880           RETIREMENT         14,773         13,929         13,929           457 DEFERRED COMP EXPENSE         4,962         4,723         4,723           UNEMPLOYMENT INSURANCE         246         303         303           WORKERS COMPENSATION         199         242         242           226,604         213,105         213,105           OFFICE SUPPLIES         3,000         3,000         3,000           POSTAGE         3,000         3,000         3,000           OPERATING EXPENSES         1,600         2,901         2,901           UNIFORMS         500         500         500           SMALL EQUIPMENT         500         0         0           & Materials         8,600         9,401         9,401           TRAINING & EDUCATION         4,121         4,500         4,500           Arges & Services         4,621         6,000         6,000

DEPT 540: DISTRICT ATTORNEY

		2024 Proposed	2023 Revised	2023 Original	
Account Number	Account Name	Budget	Budget	Budget	2022 Actual
010540-51010	ELECTED OFFICIAL SALARIES	18,040	18,040	18,040	18,109
010540-51030	PERSONNEL SALARIES	2,532,925	2,345,086	2,351,648	2,100,463
010540-51080	PART-TIME	49,594	45,572	55,572	36,951
010540-52010	SOCIAL SECURITY TAXES	192,240	179,454	176,896	156,404
010540-52020	GROUP HEALTH INSURANCE	426,073	371,648	382,322	328,280
010540-52030	RETIREMENT	253,451	232,751	234,648	217,752
010540-52031	457 DEFERRED COMP EXPENSE	85,855	84,711	84,711	74,215
010540-52040	UNEMPLOYMENT INSURANCE	4,180	5,194	5,121	3,583
010540-52050	WORKERS COMPENSATION	1,799	1,754	1,697	1,551
Total Personne	1	3,564,157	3,284,210	3,310,655	2,937,308
010540-53100	OFFICE SUPPLIES	10,000	10,000	10,000	9,587
010540-53200	POSTAGE	2,500	2,500	2,500	1,570
010540-53300	OPERATING EXPENSES	44,500	46,100	46,100	44,947
010540-53560	GAS & OIL	7,200	7,200	7,200	6,842
010540-53570	TIRES, BATTERIES & ACCESSORIES	0	0	0	1,304
010540-53585	VEHICLE MAINTENANCE	4,500	3,000	3,000	1,028
010540-53750	SMALL EQUIPMENT	0	2,500	2,500	1,961
Total Supplies	& Materials	68,700	71,300	71,300	67,239

DEPT 540: DISTRICT ATTORNEY (continued)

		2024 Proposed	2023 Revised	2023 Original	
Account Number	Account Name	Budget	Budget	Budget	2022 Actual
010540-54000	PROFESSIONAL SERVICES	0	0	0	657
010540-54030	TRAINING & EDUCATION	16,500	21,000	21,000	16,118
010540-54200	PRINTING	4,000	4,000	4,000	0
010540-54254	OTHER CRIMINAL COURT COSTS	33,800	33,800	33,800	43,145
010540-54270	OTHER COURT COSTS	26,000	26,000	26,000	840
010540-54490	MISCELLANEOUS	0	500	500	0
010540-54520	TELEPHONE	1,300	1,500	1,500	1,094
010540-54550	REPAIRS & MAINTENANCE	0	2,500	2,500	0
010540-54600	EQUIPMENT RENTAL	3,500	3,200	7,500	3,389
Total Other Ch	arges & Services	85,100	92,500	96,800	65,243
010540-56250	LEASE PRINCIPAL EXPENSE	4,400	4,200	0	4,146
010540-56650	LEASE INTEREST EXPENSE	100	100	0	37
Total Debt Serv	vice	4,500	4,300	0	4,183
Total Expen	ditures	3,722,457	3,452,310	3,478,755	3,073,973

### DEPT 545: JUVENILE PROGRAMS

Account Number	Account Name	2024 Proposed Budget	2023 Revised Budget	2023 Original Budget	2022 Actual
010545-54675 Total Other Cha	JUVENILE PROBATION FUNDING rges & Services	1,920,402 1,920,402	1,737,238 1,737,238	1,737,238 1,737,238	1,358,869 1,358,869
Total		1,920,402	1,737,238	1,737,238	1,358,869

DEPT 550: SHERIFF

		2024 Proposed	2023 Revised	2023 Original	
Account Number	Account Name	Budget	Budget	Budget	2022 Actual
010550-51010	ELECTED OFFICIAL SALARIES	117,657	112,017	112,017	105,010
010550-51030	PERSONNEL SALARIES	3,910,331	3,700,298	3,761,467	3,487,225
010550-51050	COMPENSATORY TIME	55,000	0	0	0
010550-51060	OVERTIME	37,500	37,500	37,500	36,136
010550-51080	PART-TIME	26,556	52,963	56,963	49,673
010550-52010	SOCIAL SECURITY TAXES	293,561	283,404	281,930	264,989
010550-52020	GROUP HEALTH INSURANCE	759,000	681,760	712,800	600,930
010550-52030	RETIREMENT	386,196	376,188	375,545	370,238
010550-52031	457 DEFERRED COMP EXPENSE	84,716	89,120	94,671	93,337
010550-52040	UNEMPLOYMENT INSURANCE	6,296	6,615	8,014	5,973
010550-52050	WORKERS COMPENSATION	51,870	52,188	56,107	47,887
Total Personnel		5,728,683	5,392,053	5,497,014	5,061,398
010550-53100	OFFICE SUPPLIES	14,000	13,500	13,500	11,767
010550-53200	POSTAGE	3,200	3,200	3,200	2,775
010550-53300	OPERATING EXPENSES	105,596	275,011	112,537	59,366
010550-53400	UNIFORMS	73,962	66,832	63,471	74,462
010550-53410	AMMUNITION	50,000	92,544	50,000	26,971
010550-53560	GAS & OIL	218,773	190,000	190,000	275,140
010550-53585	VEHICLE MAINTENANCE	140,000	105,000	105,000	106,308
010550-53750	SMALL EQUIPMENT	7,275	39,712	36,527	25,621
010550-53800	VEHICLE ACCESSORIES	0	31,106	16,599	58,666
Total Supplies	& Materials	612,806	816,905	590,834	641,076
010550-54030	TRAINING & EDUCATION	75,000	75,000	75,000	92,783
010550-54200	PRINTING	2,500	3,083	2,500	1,121
010550-54520	TELEPHONE	95,000	95,000	95,000	94,506
010550-54540	UTILITIES	8,500	7,500	7,500	9,007

DEPT 550: SHERIFF (continued)

		2024 Proposed	2023 Revised	2023 Original	
Account Number	Account Name	Budget	Budget	Budget	2022 Actual
010550-54550	REPAIRS & MAINTENANCE	6,040	10,000	10,000	1,412
010550-54600	EQUIPMENT RENTAL	61,700	46,935	50,235	52,109
010550-54610	PROPERTY RENTAL	725	725	725	660
Total Other Ch	arges & Services	249,465	238,243	240,960	251,598
010550-55200	EQUIPMENT	127,750	270,785	118,080	31,415
010550-55250	VEHICLES	272,016	358,486	325,224	133,969
010550-55260	VEHICLE ACCESSORIES	134,715	142,790	142,790	0
010550-55350	COMMUNICATIONS EQUIPMENT	91,881	0	0	6,728
010550-55400	GUNS	0	0	0	0
Total Capital O	Outlay	626,362	772,061	586,094	172,112
010550-56250	LEASE PRINCIPAL EXPENSE	3,200	3,200	0	3,059
010550-56650	LEASE INTEREST EXPENSE	100	100	0	26
Total Debt Serv	vice	3,300	3,300	0	3,085
Total Expen	ditures	7,220,616	7,222,562	6,914,902	6,129,269

DEPT 557: FIRE MARSHAL

		2024 Proposed	2023 Revised	2023 Original	
Account Number	Account Name	Budget	Budget	Budget	2022 Actual
010557-51030	PERSONNEL SALARIES	160,867	0	0	0
010557-52010	SOCIAL SECURITY TAXES	11,503	0	0	0
010557-52020	GROUP HEALTH INSURANCE	27,600	0	0	0
010557-52030	RETIREMENT	15,713	0	0	0
010557-52031	457 DEFERRED COMP EXPENSE	7,551	0	0	0
010557-52040	UNEMPLOYMENT INSURANCE	257	0	0	0
010557-52050	WORKERS COMPENSATION	2,459	0	0	0
Total Personne		225,950	0	0	0
010557-53100	OFFICE SUPPLIES	900	0	0	0
010557-53200	POSTAGE	100	0	0	0
010557-53300	OPERATING EXPENSES	2,350	0	0	0
010557-53400	UNIFORMS	1,350	0	0	0
010557-53410	AMMUNITION	500	0	0	0
010557-53560	GAS & OIL	15,300	0	0	0
010557-53585	VEHICLE MAINTENANCE	5,000	0	0	0
010557-53750	SMALL EQUIPMENT	1,000	0	0	0
Total Supplies	& Materials	26,500	0	0	0
010557-54030	TRAINING & EDUCATION	5,000	0	0	0
010557-54080	LOCAL TRAVEL	500	0	0	0
010557-54200	PRINTING	100	0	0	0
010557-54220	DUES & PUBLICATIONS	300	0	0	0
010557-54420	MEDICAL SUPPLIES	100	0	0	0
010557-54520	TELEPHONE	1,500	0	0	0
Total Other Ch	arges & Services	7,500	0	0	0
Total E	ditance	250.050	-	-	
Total Expen	lattures	259,950	0	0	0

DEPT 560: NTRA FIRE PROTECTION

		2024 Proposed	2023 Revised	2023 Original	
Account Number	Account Name	Budget	Budget	Budget	2022 Actual
010560-51030	PERSONNEL SALARIES	275,452	385,620	385,620	314,803
010560-51050	COMPENSATORY TIME	42,000	0	0	0
010560-51080	PART-TIME	35,770	33,770	35,770	35,132
010560-52010	SOCIAL SECURITY TAXES	26,495	30,541	31,541	25,834
010560-52020	GROUP HEALTH INSURANCE	82,800	77,760	77,760	53,460
010560-52030	RETIREMENT	35,466	40,537	40,537	34,918
010560-52031	457 DEFERRED COMP EXPENSE	8,912	8,064	13,064	7,532
010560-52040	UNEMPLOYMENT INSURANCE	594	885	885	581
010560-52050	WORKERS COMPENSATION	4,830	6,919	8,919	7,212
Total Personne	I	512,319	584,096	594,096	479,472
010560-53100	OFFICE SUPPLIES	750	1,000	1,000	816
010560-53200	POSTAGE	25	25	25	76
010560-53300	OPERATING EXPENSES	5,000	5,000	5,000	7,924
010560-53350	JANITORIAL SUPPLIES	800	800	800	496
010560-53400	UNIFORMS	2,500	4,040	3,200	839
010560-53430	CHEMICAL SUPPLIES	15,000	10,000	10,000	0
010560-53450	MEDICAL SUPPLIES	1,500	2,000	2,000	452
010560-53560	GAS, OIL, ETC.	3,000	3,000	3,000	901
010560-53570	TIRES, BATTERIES & ACCESSORIES	10,000	14,150	14,000	11,371
010560-53585	VEHICLE MAINTENANCE	8,000	8,000	8,000	7,891
Total Supplies	& Materials	46,575	48,015	47,025	30,766
010560-54030	TRAINING & EDUCATION	5,000	10,000	10,000	13,442
010560-54080	LOCAL TRAVEL	0	150	150	0
010560-54220	DUES AND PUBLICATIONS	500	800	800	150
010560-54340	CONTRACT SERVICES	5,000	5,000	5,000	7,033

DEPT 560: NTRA FIRE PROTECTION (continued)

		2024 Proposed	2023 Revised	2023 Original	
Account Number	Account Name	Budget	Budget	Budget	2022 Actual
010560-54520	TELEPHONE	2,500	2,500	2,500	2,014
010560-54540	UTILITIES	9,500	9,500	9,500	9,330
010560-54560	PPE MAINTENANCE AND REPLACEMENT	10,000	26,120	15,000	6,905
Total Other Ch	arges & Services	32,500	54,070	42,950	38,874
010560-55200	EQUIPMENT	16,261	14,000	14,000	11,623
Total Capital C	Outlay	16,261	14,000	14,000	11,623
Total Expen	nditures	607,655	700,181	698,071	560,735

DEPT 565: PUBLIC SAFETY COMMUNICATIONS

A N l	At N	2024 Proposed	2023 Revised	2023 Original	2022 A1
Account Number	Account Name	Budget	Budget	Budget	2022 Actual
010565-51030	PERSONNEL SALARIES	858,035	779,195	721,649	675,444
010565-51050	COMPENSATORY TIME	20,000	0	0	0
010565-51080	PART-TIME	0	0	0	0
010565-52010	SOCIAL SECURITY TAXES	64,576	56,697	52,537	49,279
010565-52020	GROUP HEALTH INSURANCE	207,000	181,440	168,480	147,510
010565-52030	RETIREMENT	81,924	72,812	67,686	66,342
010565-52031	457 DEFERRED COMP EXPENSE	7,558	3,835	3,835	3,800
010565-52040	UNEMPLOYMENT INSURANCE	1,394	1,631	1,515	1,127
010565-52050	WORKERS COMPENSATION	993	2,035	1,943	1,669
Total Personnel		1,241,480	1,097,645	1,017,645	945,171
010565-53100	OFFICE SUPPLIES	4,000	4,000	4,000	3,315
010565-53200	POSTAGE	4,000	100	100	0,313
010565-53300	OPERATING EXPENSES	3,167	5,000	5,000	2,005
010565-53400	UNIFORMS	1,786	1,000	1,000	1,942
010565-53750	SMALL EQUIPMENT	0	500	500	1,942
Total Supplies		8,986	10,600	10,600	7,262
Total Supplies	& Materials	0,700	10,000	10,000	7,202
010565-54000	PROFESSIONAL SERVICES	2,000	1,580	1,580	0
010565-54030	TRAINING & EDUCATION	10,000	10,000	10,000	9,275
010565-54200	PRINTING	50	250	250	0
010565-54520	TELEPHONE	1,000	1,600	1,600	1,418
010565-54530	LEASED LINES	38,874	38,874	38,874	31,233
010565-54550	REPAIRS & MAINTENANCE	12,000	18,145	18,145	8,323
010565-54600	EQUIPMENT RENTAL	0	0	2,265	0
010565-54610	PROPERTY RENTAL	1,000	3,600	3,600	437
Total Other Cha	arges & Services	64,924	74,049	76,314	50,686
010565-55200	EQUIPMENT	0	66,611	0	0
Total Capital O		0	66,611	0	0
Total Capital O	auuj		00,011	0	<u> </u>
Total Expen	ditures	1,315,390	1,248,905	1,104,559	1,003,119

DEPT 575: COUNTY JAIL

		2024 Proposed	2023 Revised	2023 Original	
Account Number	Account Name	Budget	Budget	Budget	2022 Actual
		. =			
010575-51030	PERSONNEL SALARIES	6,762,136	6,116,837	6,272,214	5,629,220
010575-51050	COMPENSATORY TIME	175,000	0	0	0
010575-51080	PART-TIME	92,487	73,076	88,076	50,087
010575-52010	SOCIAL SECURITY TAXES	507,092	457,535	467,169	416,427
010575-52020	GROUP HEALTH INSURANCE	1,490,400	1,177,720	1,408,640	1,137,189
010575-52030	RETIREMENT	649,738	584,653	601,422	561,731
010575-52031	457 DEFERRED COMP EXPENSE	79,337	72,394	80,843	71,626
010575-52040	UNEMPLOYMENT INSURANCE	11,021	10,712	13,429	9,413
010575-52050	WORKERS COMPENSATION	94,566	86,314	97,487	78,158
Total Personnel		9,861,777	8,579,241	9,029,280	7,953,851
010575-53100	OFFICE SUPPLIES	18,500	18,500	18,500	20,529
010575-53200	POSTAGE	500	1,000	1,000	688
010575-53300	OPERATING EXPENSES	15,000	20,000	20,000	17,154
010575-53350	JANITORIAL SUPPLIES	68,717	70,000	70,000	58,150
010575-53400	UNIFORMS	40,000	71,646	60,000	45,031
010575-53560	GAS & OIL	20,000	25,000	25,000	19,774
010575-53585	VEHICLE MAINTENANCE	10,000	18,500	15,000	3,816
010575-53590	REPAIRS & MAINTENANCE SUPPLIES	0	0	0	30,940
010575-53660	EMPLOYEE MEDICAL	4,000	6,000	6,000	2,073
010575-53680	GROCERIES	1,176,500	905,000	905,000	829,617
010575-53690	KITCHEN SUPPLIES	5,000	7,500	7,500	2,821
010575-53750	SMALL EQUIPMENT	26,150	26,150	26,150	16,701
Total Supplies	& Materials	1,384,367	1,169,296	1,154,150	1,047,294
010575-54000	PROFESSIONAL SERVICES	50,000	100,000	100,000	35
010575-54030	TRAINING & EDUCATION	50,000	58,099	58,099	47,197
010575-54050	INMATE HOUSING	400,000	205,000	205,000	246,915

DEPT 575: COUNTY JAIL (continued)

	,	2024 Proposed	2023 Revised	2023 Original	
Account Number	Account Name	Budget	Budget	Budget	2022 Actual
010575-54100	PRISONER TRANSPORT	65,000	60,000	60,000	66,364
010575-54200	PRINTING	200	250	250	0
010575-54520	TELEPHONE	12,000	8,500	8,500	7,456
010575-54540	UTILITIES	140,000	150,000	150,000	137,682
010575-54550	REPAIRS & MAINTENANCE	80,000	109,580	108,500	19,519
010575-54560	LIFE SYSTEM EQUIPMENT	13,000	13,000	13,000	12,886
010575-54600	EQUIPMENT RENTAL	0	700	4,800	(731)
010575-54610	PROPERTY RENTAL	4,100	4,030	4,030	3,840
Total Other Cha	arges & Services	814,300	709,159	712,179	541,163
010575-56250	LEASE PRINCIPAL EXPENSE	3,500	4,000	0	2,530
010575-56650	LEASE INTEREST EXPENSE	100	100	0	6
Total Debt Serv	ice	3,600	4,100	0	2,536
Total Expend	litures	12,064,044	10,461,796	10,895,609	9,544,844

DEPT 580: COUNTY JAIL MEDICAL

DEPT 580: COUN	TY JAIL MEDICAL	2024 Proposed	2023 Revised	2023 Original	
Account Number	Account Name	Budget	Budget	Budget	2022 Actual
010580-51030	PERSONNEL SALARIES	575,232	525,810	525,810	510,437
010580-51050	COMPENSATORY TIME	18,000	0	0	0
010580-51080	PART-TIME	91,480	160,000	160,000	150,222
010580-52010	SOCIAL SECURITY TAXES	48,612	48,508	48,508	48,037
010580-52020	GROUP HEALTH INSURANCE	147,978	130,479	130,479	103,799
010580-52030	RETIREMENT	64,206	65,087	65,087	65,699
010580-52031	457 DEFERRED COMP EXPENSE	12,367	11,786	11,786	11,700
010580-52040	UNEMPLOYMENT INSURANCE	1,080	1,419	1,419	1,092
010580-52050	WORKERS COMPENSATION	10,294	10,245	10,245	9,056
Total Personnel		969,249	953,334	953,334	900,042
010580-53100	OFFICE SUPPLIES	3,500	5,500	5,500	3,758
010580-53200	POSTAGE	40	100	100	15
010580-53300	OPERATING EXPENSES	1,500	3,000	3,000	2,775
010580-53350	JANITORIAL SUPPLIES	50	200	200	0
010580-53750	SMALL EQUIPMENT	350	5,250	5,250	0
Total Supplies	& Materials	5,440	14,050	14,050	6,548
010580-54020	COMPUTER SERVICES	0	18,000	18,000	0
010580-54030	TRAINING & EDUCATION	1,000	6,000	6,000	1,750
010580-54080	LOCAL TRAVEL	148	400	400	45
010580-54300	LIABILITY INSURANCE	58,000	70,000	70,000	58,626
010580-54360	HOSPITAL SERVICES	250	2,000	2,000	0
010580-54380	PHYSICIANS SERVICES	39,500	47,000	47,000	38,500
010580-54400	MENTAL HEALTH SERVICES	65,000	65,000	65,000	28,423
010580-54410	LAB & X-RAY SERVICES	4,200	2,200	2,200	3,103
010580-54415	PRESCRIPTION MEDICATIONS	32,000	30,000	30,000	22,693
010580-54420	MEDICAL SUPPLIES	19,000	25,000	25,000	25,057
010580-54435	DENTAL	20,500	30,000	30,000	18,030
010580-54440	OUT-OF-COUNTY INMATE MEDICAL	450	500	500	1,913
010580-54520	TELEPHONE	641	700	700	620
010580-54600	EQUIPMENT RENTAL	1,000	1,200	1,800	1,044
Total Other Cha	arges & Services	241,689	298,000	298,600	199,804
010580-56250	LEASE PRINCIPAL EXPENSE	500	500	0	478
010580-56650	LEASE INTEREST EXPENSE	21	100	0	2
Total Debt Serv	rice	521	600	0	480
Total		1,216,899	1,265,984	1,265,984	1,106,874

DEPT 606: INDIGENT HEALTH

Account Number	Account Name	2024 Proposed Budget	2023 Revised Budget	2023 Original Budget	2022 Actual
010606-51030	PERSONNEL SALARIES	121,160	86,739	132,739	69,457
010606-51080	PART-TIME	27,672	25,360	26,360	24,268
010606-52010	SOCIAL SECURITY TAXES	11,320	8,531	13,031	6,676
010606-52020	GROUP HEALTH INSURANCE	43,804	26,076	46,576	20,767
010606-52030	RETIREMENT	14,100	10,537	17,037	9,318
010606-52031	457 DEFERRED COMP EXPENSE	2,276	2,003	3,503	1,638
010606-52040	UNEMPLOYMENT INSURANCE	238	376	376	155
010606-52050	WORKERS COMPENSATION	387	270	270	136
Total Personne	I	220,957	159,892	239,892	132,415
010606-53100	OFFICE SUPPLIES	2,000	3,000	3,000	2,091
010606-53200	POSTAGE	2,000	3,000	3,000	1,543
010606-53300	OPERATING EXPENSES	1,000	1,000	1,000	739
010606-53750	SMALL EQUIPMENT	100	300	300	0
Total Supplies		5,100	7,300	7,300	4,373
010606-54000	PROFESSIONAL SERVICES	41,000	44,000	44,000	42.921
010606-54000	TRAINING & EDUCATION	41,000 3,000	44,000 5,000	5,000	43,831 2,535
010606-54080	LOCAL TRAVEL	53	50	50	
010606-54200	PRINTING	100	500	500	0
010606-54452	PATIENT CARE - INTERGOVERNMENTAL	1,476,000	1,476,000	1,476,000	1,078,562
010606-54600	EQUIPMENT RENTAL	1,470,000	1,470,000	2,800	
		1,520,253	1,525,650	1,528,350	1,124,856
Total Other Cli	arges & Services	1,320,233	1,323,030	1,320,330	1,124,630
010606-56250	LEASE PRINCIPAL EXPENSE	2,400	2,600	0	2,380
010606-56650	LEASE INTEREST EXPENSE	100	100	0	6
Total Debt Serv	vice	2,500	2,700	0	2,386
Total Expen	ditures	1,748,810	1,695,542	1,775,542	1,264,030
		-,,010	-,,- :=	-,··-,-· <b>-</b>	-,,000

DEPT 607: HEALTH DEPT ADMINISTRATION

10607-52010   SOCIAL SECURITY TAXES   5,046   6,033   7,033   4,00007-52020   GROUP HEALTH INSURANCE   13,872   13,891   18,891   10,0007-52030   RETIREMENT   6,568   7,318   9,318   6,00007-52031   457 DEFERRED COMP EXPENSE   2,350   4,233   4,233   3,300007-52040   UNEMPLOYMENT INSURANCE   107   200	Account Number	Account Name	2024 Proposed Budget	2023 Revised Budget	2023 Original Budget	2022 Actual
10607-52010   SOCIAL SECURITY TAXES   5,046   6,033   7,033   4,00007-52020   GROUP HEALTH INSURANCE   13,872   13,891   18,891   10,0007-52030   RETIREMENT   6,568   7,318   9,318   6,010607-52031   457 DEFERRED COMP EXPENSE   2,350   4,233   4,233   3,300007-52040   UNEMPLOYMENT INSURANCE   107   200	010607-51030	PERSONNEL SALARIES	68,051	73,663	85,663	59,474
10607-52020   GROUP HEALTH INSURANCE   13,872   13,891   18,891   10,0007-52030   RETIREMENT   6,568   7,318   9,318   6,000607-52031   457 DEFERRED COMP EXPENSE   2,350   4,233   4,233   3,40007-52040   UNEMPLOYMENT INSURANCE   107   200	010607-52010	SOCIAL SECURITY TAXES	•	,	*	4,297
010607-52031   457 DEFERRED COMP EXPENSE   2,350   4,233   4,233   3,4     010607-52040   UNEMPLOYMENT INSURANCE   107   200   200     010607-52050   WORKERS COMPENSATION   178   188   188     Total Personnel   96,172   105,526   125,526   84,2     010607-53100   OFFICE SUPPLIES   1,220   3,000   3,000   2,4     010607-53200   POSTAGE   28   75   75     010607-53300   OPERATING EXPENSES   1,270   1,500   1,500   1,500     010607-53350   JANITORIAL SUPPLIES   452   600   600   7,500     Total Supplies & Materials   2,970   5,175   5,175   3,5     010607-54030   TRAINING & EDUCATION   4,500   6,500   6,500   2,4     010607-54080   LOCAL TRAVEL   657   850   850   4     010607-54080   LOCAL TRAVEL   657   850   850   4     010607-54200   DUES & PUBLICATIONS   2,750   3,250   3,250   3,250     010607-54200   TELEPHONE   2,100   1,900   1,900   2,0     010607-54540   UTILITIES   485   500   500   500     010607-54540   EQUIPMENT RENTAL   50   200   400     Total Other Charges & Services   10,592   13,700   13,900   8,0     010607-56250   LEASE PRINCIPAL EXPENSE   50   50   0	010607-52020	GROUP HEALTH INSURANCE	· · · · · · · · · · · · · · · · · · ·	· · · · · · · · · · · · · · · · · · ·	,	10,690
107   200	010607-52030	RETIREMENT	6,568	7,318	9,318	6,157
178   188   188   188   188   189   196,172   105,526   125,526	010607-52031	457 DEFERRED COMP EXPENSE	2,350	4,233	4,233	3,460
Total Personnel         96,172         105,526         125,526         84,500           010607-53100         OFFICE SUPPLIES         1,220         3,000         3,000         2,200           010607-53200         POSTAGE         28         75         75           010607-53300         OPERATING EXPENSES         1,270         1,500         1,500         1,600           010607-53350         JANITORIAL SUPPLIES         452         600         600         600         2           Total Supplies & Materials         2,970         5,175         5,175         3,5           010607-54030         TRAINING & EDUCATION         4,500         6,500         6,500         2,3           010607-54080         LOCAL TRAVEL         657         850         850         4           010607-54180         ADVERTISING         50         500         500           010607-54220         DUES & PUBLICATIONS         2,750         3,250         3,250         2,9           010607-54520         TELEPHONE         2,100         1,900         1,900         2,0           010607-54600         EQUIPMENT RENTAL         50         200         400         400           Total Other Charges & Services         10,592	010607-52040	UNEMPLOYMENT INSURANCE	107	200	200	97
010607-53100         OFFICE SUPPLIES         1,220         3,000         3,000         2,20           010607-53200         POSTAGE         28         75         75           010607-53300         OPERATING EXPENSES         1,270         1,500         1,500         1,500           010607-53350         JANITORIAL SUPPLIES         452         600         600         3           Total Supplies & Materials         2,970         5,175         5,175         3,5           010607-54030         TRAINING & EDUCATION         4,500         6,500         6,500         2,3           010607-54080         LOCAL TRAVEL         657         850         850         4           010607-54180         ADVERTISING         50         500         500           010607-54220         DUES & PUBLICATIONS         2,750         3,250         3,250         2,5           010607-54520         TELEPHONE         2,100         1,900         1,900         2,           010607-54600         EQUIPMENT RENTAL         50         200         400           Total Other Charges & Services         10,592         13,700         13,900         8,0           010607-5650         LEASE PRINCIPAL EXPENSE         50         50 </td <td>010607-52050</td> <td>WORKERS COMPENSATION</td> <td>178</td> <td>188</td> <td>188</td> <td>129</td>	010607-52050	WORKERS COMPENSATION	178	188	188	129
010607-53200         POSTAGE         28         75         75           010607-53300         OPERATING EXPENSES         1,270         1,500         1,500         1,           010607-53350         JANITORIAL SUPPLIES         452         600         600         2           Total Supplies & Materials         2,970         5,175         5,175         3,5           010607-54030         TRAINING & EDUCATION         4,500         6,500         6,500         2,3           010607-54080         LOCAL TRAVEL         657         850         850         4           010607-54180         ADVERTISING         50         500         500           010607-54220         DUES & PUBLICATIONS         2,750         3,250         3,250         2,           010607-54540         TELEPHONE         2,100         1,900         1,900         2,           010607-54540         UTILITIES         485         500         500         400           Total Other Charges & Services         10,592         13,700         13,900         8,6           010607-56650         LEASE PRINCIPAL EXPENSE         100         150         0           010607-56650         LEASE INTEREST EXPENSE         50         50	Total Personne	1	96,172	105,526	125,526	84,304
010607-53200         POSTAGE         28         75         75           010607-53300         OPERATING EXPENSES         1,270         1,500         1,500         1,           010607-53350         JANITORIAL SUPPLIES         452         600         600         2           Total Supplies & Materials         2,970         5,175         5,175         3,9           010607-54030         TRAINING & EDUCATION         4,500         6,500         6,500         2,8           010607-54080         LOCAL TRAVEL         657         850         850         4           010607-54180         ADVERTISING         50         500         500           010607-54220         DUES & PUBLICATIONS         2,750         3,250         3,250         2,3           010607-54520         TELEPHONE         2,100         1,900         1,900         2,           010607-54600         EQUIPMENT RENTAL         50         200         400           Total Other Charges & Services         10,592         13,700         13,900         8,0           010607-56650         LEASE PRINCIPAL EXPENSE         100         150         0         0	010607-53100	OFFICE SUPPLIES	1,220	3,000	3,000	2,571
010607-53350         JANITORIAL SUPPLIES         452         600         600           Total Supplies & Materials         2,970         5,175         5,175         3,5           010607-54030         TRAINING & EDUCATION         4,500         6,500         6,500         2,4           010607-54080         LOCAL TRAVEL         657         850         850         4           010607-54180         ADVERTISING         50         500         500           010607-54220         DUES & PUBLICATIONS         2,750         3,250         3,250         2,           010607-54520         TELEPHONE         2,100         1,900         1,900         2,           010607-54540         UTILITIES         485         500         500         400           Total Other Charges & Services         10,592         13,700         13,900         8,0           010607-56250         LEASE PRINCIPAL EXPENSE         100         150         0           010607-56650         LEASE INTEREST EXPENSE         50         50         0	010607-53200	POSTAGE			*	7
010607-53350         JANITORIAL SUPPLIES         452         600         600         3           Total Supplies & Materials         2,970         5,175         5,175         3,5           010607-54030         TRAINING & EDUCATION         4,500         6,500         6,500         2,3           010607-54080         LOCAL TRAVEL         657         850         850         850         4           010607-54180         ADVERTISING         50         500         500         500         500           010607-54220         DUES & PUBLICATIONS         2,750         3,250         3,250         2,50           010607-54520         TELEPHONE         2,100         1,900         1,900         2,00           010607-54540         UTILITIES         485         500         500         400           Total Other Charges & Services         10,592         13,700         13,900         8,00           010607-56250         LEASE PRINCIPAL EXPENSE         100         150         0           010607-56650         LEASE INTEREST EXPENSE         50         50         0	010607-53300	OPERATING EXPENSES	1,270	1,500	1,500	1,003
010607-54030       TRAINING & EDUCATION       4,500       6,500       6,500       2,8         010607-54080       LOCAL TRAVEL       657       850       850       2         010607-54180       ADVERTISING       50       500       500         010607-54220       DUES & PUBLICATIONS       2,750       3,250       3,250       2,3         010607-54520       TELEPHONE       2,100       1,900       1,900       2,0         010607-54540       UTILITIES       485       500       500       2         010607-54600       EQUIPMENT RENTAL       50       200       400         Total Other Charges & Services       10,592       13,700       13,900       8,0         010607-56250       LEASE PRINCIPAL EXPENSE       100       150       0       0         010607-56650       LEASE INTEREST EXPENSE       50       50       0	010607-53350	JANITORIAL SUPPLIES	*			360
010607-54080         LOCAL TRAVEL         657         850         850         2           010607-54180         ADVERTISING         50         500         500           010607-54220         DUES & PUBLICATIONS         2,750         3,250         3,250         2,3           010607-54520         TELEPHONE         2,100         1,900         1,900         2,0           010607-54540         UTILITIES         485         500         500         500           010607-54600         EQUIPMENT RENTAL         50         200         400         50           Total Other Charges & Services         10,592         13,700         13,900         8,0           010607-56250         LEASE PRINCIPAL EXPENSE         100         150         0           010607-56650         LEASE INTEREST EXPENSE         50         50         0	Total Supplies	& Materials	2,970	5,175	5,175	3,941
010607-54080         LOCAL TRAVEL         657         850         850         2           010607-54180         ADVERTISING         50         500         500           010607-54220         DUES & PUBLICATIONS         2,750         3,250         3,250         2,3           010607-54520         TELEPHONE         2,100         1,900         1,900         2,0           010607-54540         UTILITIES         485         500         500         500           010607-54600         EQUIPMENT RENTAL         50         200         400         50           Total Other Charges & Services         10,592         13,700         13,900         8,0           010607-56250         LEASE PRINCIPAL EXPENSE         100         150         0           010607-56650         LEASE INTEREST EXPENSE         50         50         0	010607-54030	TRAINING & EDUCATION	4,500	6,500	6,500	2,878
010607-54180       ADVERTISING       50       500       500         010607-54220       DUES & PUBLICATIONS       2,750       3,250       3,250       2,50         010607-54520       TELEPHONE       2,100       1,900       1,900       2,00         010607-54540       UTILITIES       485       500       500       500         010607-54600       EQUIPMENT RENTAL       50       200       400         Total Other Charges & Services       10,592       13,700       13,900       8,00         010607-56250       LEASE PRINCIPAL EXPENSE       100       150       0       0         010607-56650       LEASE INTEREST EXPENSE       50       50       0	010607-54080	LOCAL TRAVEL				490
010607-54520       TELEPHONE       2,100       1,900       1,900       2,         010607-54540       UTILITIES       485       500       500       2         010607-54600       EQUIPMENT RENTAL       50       200       400         Total Other Charges & Services       10,592       13,700       13,900       8,0         010607-56250       LEASE PRINCIPAL EXPENSE       100       150       0       0         010607-56650       LEASE INTEREST EXPENSE       50       50       0       0	010607-54180	ADVERTISING	50	500	500	97
010607-54520       TELEPHONE       2,100       1,900       1,900       2,000         010607-54540       UTILITIES       485       500       500       500       200         010607-54600       EQUIPMENT RENTAL       50       200       400       400         Total Other Charges & Services       10,592       13,700       13,900       8,00         010607-56250       LEASE PRINCIPAL EXPENSE       100       150       0       0         010607-56650       LEASE INTEREST EXPENSE       50       50       0	010607-54220	DUES & PUBLICATIONS	2,750	3,250	3,250	2,500
010607-54540         UTILITIES         485         500         500         400           010607-54600         EQUIPMENT RENTAL         50         200         400           Total Other Charges & Services         10,592         13,700         13,900         8,6           010607-56250         LEASE PRINCIPAL EXPENSE         100         150         0         0           010607-56650         LEASE INTEREST EXPENSE         50         50         0         0	010607-54520	TELEPHONE	2,100		1,900	2,166
Total Other Charges & Services       10,592       13,700       13,900       8,00         010607-56250       LEASE PRINCIPAL EXPENSE       100       150       0         010607-56650       LEASE INTEREST EXPENSE       50       50       0	010607-54540	UTILITIES	485	500	500	456
010607-56250       LEASE PRINCIPAL EXPENSE       100       150       0         010607-56650       LEASE INTEREST EXPENSE       50       50       0	010607-54600	EQUIPMENT RENTAL	50	200	400	98
010607-56650 LEASE INTEREST EXPENSE 50 50 0	Total Other Ch	arges & Services	10,592	13,700	13,900	8,685
010607-56650 LEASE INTEREST EXPENSE 50 50 0	010607-56250	LEASE PRINCIPAL EXPENSE	100	150	0	139
						0
					0	139
Total Expenditures 109,884 124,601 144,601 97,0	Total Expen	ditures	109.884	124,601	144,601	97,069

#### DEPT 610: CONTRACTUAL EMERGENCY SERVICES

Account Number	Account Name	2024 Proposed Budget	2023 Revised Budget	2023 Original Budget	2022 Actual
010610-54850	AMBULANCE CONTRACTS	0	1,061,440	1,061,440	991,600
010610-54855	FIRE & AMBULANCE PROTECTION	2,853,000	0	0	0
010610-54860	FIRE FIGHTING CONTRACTS	0	521,090	521,090	486,912
Total Other Cha	arges & Services	2,853,000	1,582,530	1,582,530	1,478,512
Total		2,853,000	1,582,530	1,582,530	1,478,512

DEPT 615: EMERGENCY MANAGEMENT

Account Number Account Name  010615-51030 PERSONNEL SALARIES 010615-51050 COMPENSATORY TIME 010615-52010 SOCIAL SECURITY TAXES	Budget  166,973 5,000 13,055 27,600 17,370	Budget 168,719 0 12,446	Budget 168,719 0	2022 Actual 149,593 0
010615-51050 COMPENSATORY TIME	5,000 13,055 27,600	0	0	
	5,000 13,055 27,600	0	0	
010615-52010 SOCIAL SECURITY TAXES	27,600	12,446	10.446	
	,		12,446	10,991
010615-52020 GROUP HEALTH INSURANCE	17 370	25,920	25,920	26,730
010615-52030 RETIREMENT	17,570	16,559	16,559	15,236
010615-52031 457 DEFERRED COMP EXPENSE	9,197	8,764	8,764	6,250
010615-52040 UNEMPLOYMENT INSURANCE	283	354	354	246
010615-52050 WORKERS COMPENSATION	527	742	742	708
Total Personnel	240,005	233,504	233,504	209,754
010615-53100 OFFICE SUPPLIES	2,420	3,000	3,000	2,456
010615-53200 POSTAGE	300	750	750	2
010615-53300 OPERATING EXPENSES	22,000	16,500	16,500	20,509
010615-53310 EOC OPERATING	4,780	5,000	5,000	4,703
010615-53560 GAS & OIL	1,675	2,000	2,000	2,099
010615-53570 TIRES, BATTERIES & ACCESSORIES	900	0	0	0
010615-53585 VEHICLE MAINTENANCE	500	1,000	1,000	1,961
010615-53590 REPAIRS & MAINTENANCE SUPPLIES	0	0	0	500
010615-53750 SMALL EQUIPMENT	3,700	5,000	5,000	4,536
Total Supplies & Materials	36,275	33,250	33,250	36,766
010615-54000 PROFESSIONAL SERVICES	25	0	0	78
010615-54030 TRAINING & EDUCATION	6,000	8,000	8,000	8,126
010615-54035 EMC TRAVEL	4,750	6,000	6,000	6,026
010615-54080 LOCAL TRAVEL	800	2,400	2,400	638
010615-54200 PRINTING	500	1,500	1,500	25
010615-54520 TELEPHONE	7,500	9,000	9,000	6,449
010615-54550 REPAIRS & MAINTENANCE	200	500	500	0
010615-54875 INTERLOCAL PROJECTS	70,000	53,625	53,625	48,651
Total Other Charges & Services	89,775	81,025	81,025	69,993
Total	366,055	347,779	347,779	316,513

DEPT 620: ANIMAL CONTROL

		2024 Proposed	2023 Revised	2023 Original	
Account Number	Account Name	Budget	Budget	Budget	2022 Actual
010620-51030	PERSONNEL SALARIES	64,213	61,272	61,272	57,362
010620-51080	PART-TIME	31,562	30,054	30.054	24,559
010620-52010	SOCIAL SECURITY TAXES	7,093	6,799	6,799	6,125
010620-52020	GROUP HEALTH INSURANCE	16,329	15,317	15,317	13,792
010620-52030	RETIREMENT	8,976	8,570	8,570	8,073
010620-52031	457 DEFERRED COMP EXPENSE	429	528	528	751
010620-52040	UNEMPLOYMENT INSURANCE	153	191	191	137
010620-52050	WORKERS COMPENSATION	2,067	3,177	3,177	2,797
Total Personne	1	130,822	125,908	125,908	113,596
010620-53100	OFFICE SUPPLIES	100	400	400	224
010620-53200	POSTAGE	50	120	120	7
010620-53300	OPERATING EXPENSES	1,500	3,000	3,000	2,343
010620-53350	JANITORIAL SUPPLIES	484	600	600	437
010620-53560	GAS & OIL	4,500	5,000	5,000	5,737
010620-53570	TIRES, BATTERIES & ACCESSORIES	150	2,500	2,500	0
010620-53585	VEHICLE MAINTENANCE	850	2,500	2,500	14
010620-53590	REPAIRS & MAINTENANCE SUPPLIES	0	0	0	1,454
Total Supplies	& Materials	7,634	14,120	14,120	10,216
010620-54030	TRAINING & EDUCATION	500	3,500	3,500	3,163
010620-54520	TELEPHONE	1,298	1,500	1,500	1,193
010620-54540	UTILITIES	390	400	400	400
010620-54550	REPAIRS & MAINTENANCE SUPPLIES	300	2,000	2,000	0
010620-54880	ANIMAL POUND SERVICES	44,000	45,000	45,000	28,387
Total Other Ch	arges & Services	46,488	52,400	52,400	33,143
Total Evenan	ditumo	194 044	102 429	102 429	156 055
Total Expen	anures	184,944	192,428	192,428	156,955

#### DEPT 625: HUMAN SERVICES

Account Number	Account Name	2024 Proposed Budget	2023 Revised Budget	2023 Original Budget	2022 Actual
	DIGENT BURIALS	36,000	36,000	36,000	39,200
Total Other Charges	s & Services	36,000	36,000	36,000	39,200
Total Expenditur	es	36,000	36,000	36,000	39,200

DEPT 630: VETERANS SERVICES

		2024 Proposed	2023 Revised	2023 Original	2022 4 1
Account Number	Account Name	Budget	Budget	Budget	2022 Actual
010630-51030	PERSONNEL SALARIES	71,365	67,947	67,947	63,694
010630-51080	PART-TIME	21,977	20,929	20,929	18,704
010630-52010	SOCIAL SECURITY TAXES	7,099	6,590	6,590	6,115
010630-52020	GROUP HEALTH INSURANCE	13,800	12,960	12,960	11,880
010630-52030	RETIREMENT	9,220	8,778	8,778	8,524
010630-52031	457 DEFERRED COMP EXPENSE	5,476	5,214	5,214	4,860
010630-52040	UNEMPLOYMENT INSURANCE	149	187	187	137
010630-52050	WORKERS COMPENSATION	122	149	149	149
Total Personne	1	129,208	122,754	122,754	114,063
010630-53100	OFFICE SUPPLIES	735	1,600	1,600	314
010630-53200	POSTAGE	175	400	400	84
010630-53300	OPERATING EXPENSES	500	1,300	1,300	0
010630-53750	SMALL EQUIPMENT	600	0	0	1,799
Total Supplies	& Materials	2,010	3,300	3,300	2,197
010630-54030	TRAINING & EDUCATION	1,400	2,400	2,400	598
010630-54080	LOCAL TRAVEL	100	1,200	1,200	0
010630-54200	PRINTING	500	600	600	80
010630-54520	TELEPHONE	1,100	1,500	1,500	776
010630-54600	EQUIPMENT RENTAL	500	300	1,400	185
Total Other Ch	arges & Services	3,600	6,000	7,100	1,639
010630-55175	LEASED ASSET	0	0	0	3,217
Total Capital O		0	0	0	3,217
010630-56250	LEASE PRINCIPAL EXPENSE	1,400	1,000	0	92
010630-56650	LEASE INTEREST EXPENSE	100	100	0	0
Total Debt Serv		1,500	1,100	0	92
Total Expen	ditures	136,318	133,154	133,154	121,208
= = =p •		== 3,810	,10.	,	,200

DEPT 665: AGRILIFE EXTENSION

Account Number	Account Name	2024 Proposed Budget	2023 Revised Budget	2023 Original Budget	2022 Actual
7 recount 1 vamoer	Account Name	Duaget	Duaget	Budget	2022 / Ictuar
010665-51030	PERSONNEL SALARIES	123,489	110,929	110,929	71,182
010665-51080	PART-TIME	0	0	0	12,361
010665-52010	SOCIAL SECURITY TAXES	9,417	8,487	8,487	6,384
010665-52020	GROUP HEALTH INSURANCE	13,800	12,960	12,960	0
010665-52030	RETIREMENT	2,911	2,149	2,149	1,207
010665-52031	457 DEFERRED COMP EXPENSE	316	316	316	0
010665-52040	UNEMPLOYMENT INSURANCE	198	233	233	140
010665-52050	WORKERS COMPENSATION	41	38	38	22
Total Personne	I	150,172	135,112	135,112	91,296
010665-53100	OFFICE SUPPLIES	2,000	2,500	2,500	1,172
010665-53200	POSTAGE	300	600	600	377
010665-53300	OPERATING EXPENSES	354	600	600	11
010665-53750	SMALL EQUIPMENT	1,400	5,134	3,500	0
Total Supplies	& Materials	4,054	8,834	7,200	1,560
010665-54030	TRAINING & EDUCATION	3,000	4,500	4,500	2,130
010665-54080	LOCAL TRAVEL	12,000	12,000	12,000	8,003
010665-54490	MISCELLANEOUS	260	400	400	380
010665-54520	TELEPHONE	67	200	200	0
010665-54600	EQUIPMENT RENTAL	1,350	1,350	2,000	2,091
Total Other Ch	arges & Services	16,677	18,450	19,100	12,604
010665-56250	LEASE PRINCIPAL EXPENSE	600	600	0	641
010665-56650	LEASE INTEREST EXPENSE	50	50	0	6
Total Debt Serv		650	650	0	647
Total Expen	ditures	171.553	163,046	161.412	106,107
Total Expen	ditures	171,553	163,046	161,412	106

DEPT 715: DEVELOPMENT SERVICES

Account Number	Account Name	2024 Proposed Budget	2023 Revised Budget	2023 Original Budget	2022 Actual
010715-51030	PERSONNEL SALARIES	240,229	185,958	213,958	199,393
010715-52010	SOCIAL SECURITY TAXES	17,214	13,979	22,479	14,634
010715-52020	GROUP HEALTH INSURANCE	41,400	20,760	45,360	28,710
010715-52030	RETIREMENT	22,413	17,563	29,163	20,005
010715-52031	457 DEFERRED COMP EXPENSE	8,621	1,321	8,621	5,386
010715-52040	UNEMPLOYMENT INSURANCE	385	638	638	331
010715-52050	WORKERS COMPENSATION	311	507	507	360
Total Personne	I	330,573	240,726	320,726	268,819
010715-53100	OFFICE SUPPLIES	1,420	2,000	2,000	962
010715-53200	POSTAGE	28	50	50	30
010715-53300	OPERATING EXPENSES	4,881	12,000	12,000	1,409
010715-53750	SMALL EQUIPMENT	0	0	0	0
Total Supplies	& Materials	6,329	14,050	14,050	2,401
010715-54000	PROFESSIONAL SERVICES	125,000	100,000	85,000	78,092
010715-54030	TRAINING & EDUCATION	6,645	9,000	9,000	7,922
010715-54080	LOCAL TRAVEL	817	0	0	817
010715-54200	PRINTING	76	100	100	76
010715-54220	DUES & PUBLICATIONS	1,071	800	800	1,071
010715-54520	TELEPHONE	876	1,000	1,000	744
Total Other Ch	arges & Services	134,485	110,900	95,900	88,722
010715-55200	EQUIPMENT	0	0	0	0
Total Capital C	Outlay	0	0	0	0
Total Exper	aditures	471,387	365,676	430,676	359,942

DEPT 730: ON-SITE SEWAGE INSPECTION

Account Number	Account Name	2024 Proposed Budget	2023 Revised Budget	2023 Original Budget	2022 Actual
7 recount Trumber	Ticcount Tunic	Budget	Buager	Buaget	2022 / Ictuar
010730-51030	PERSONNEL SALARIES	144,475	134,921	134,921	119,263
010730-52010	SOCIAL SECURITY TAXES	10,496	9,923	9,923	8,652
010730-52020	GROUP HEALTH INSURANCE	41,400	38,880	38,880	27,720
010730-52030	RETIREMENT	14,169	12,958	12,958	12,016
010730-52031	457 DEFERRED COMP EXPENSE	7,386	3,961	3,961	3,718
010730-52040	UNEMPLOYMENT INSURANCE	231	283	283	197
010730-52050	WORKERS COMPENSATION	198	201	201	191
Total Personne	·l	218,355	201,127	201,127	171,757
010730-53100	OFFICE SUPPLIES	1,000	1,200	1,200	935
010730-53200	POSTAGE	3,200	3,000	3,000	3,837
010730-53300	OPERATING EXPENSES	15,445	15,000	15,000	17,378
010730-53560	GAS & OIL	3,500	6,500	6,500	558
010730-53585	VEHICLE MAINTENANCE	1,500	1,500	1,500	621
<b>Total Supplies</b>	& Materials	24,645	27,200	27,200	23,329
010730-54030	TRAINING & EDUCATION	0	5,100	5,100	3,658
010730-54080	LOCAL TRAVEL	3,000	2,000	2,000	12,775
010730-54200	PRINTING	2,000	1,000	1,000	760
010730-54520	TELEPHONE	803	2,500	2,500	1,798
010730-54540	UTILITIES	2,094	0	0	0
Total Other Ch	arges & Services	7,897	10,600	10,600	18,991
010730-55200	EQUIPMENT	0	0	0	0
Total Capital C		0	0	0	0
			<u> </u>		
Total Exper	nditures	250,897	238,927	238,927	214,077

DEPT 775: INTERGOVERNMENTAL

Account Number	Account Name	2024 Proposed Budget	2023 Revised Budget	2023 Original Budget	2022 Actual
010775-56700	AID TO OTHER GOVTS-SOIL CONSER	22,000	22,000	22,000	22,000
010775-56710	AID TO OTHER GOVTS-TCC	90,000	46,200	46,200	46,200
010775-56720	AID TO OTHER GOVTS-TCOG	9,000	8,750	8,750	8,314
010775-56730	AID TO OTHER GOVTS-LIBRARIES	18,920	18,920	18,920	18,920
010775-56740	AID TO OTHER GOVTS-FRONTIER VILLAGE	6,000	6,000	6,000	6,000
010775-56745	AID TO OTHER GOVTS-TAPS	84,000	84,000	84,000	84,000
010775-56750	AID TO OTHER GOVTS- CRISIS CENTER	6,500	6,500	6,500	6,500
010775-56760	AID TO OTHER GOVTS-SENIOR NUTRITION	15,000	15,000	15,000	15,000
Aid to Other Go	overnments	251,420	207,370	207,370	206,934
Total Expen	ditures	251,420	207,370	207,370	206,934
DEPT 800: OPER	ATING TRANSFERS OUT	2024 Proposed	2023 Revised	2023 Original	
Account Number	Account Name	Budget	Budget	Budget	2022 Actual
010000 57000	TRANSFERS TO OTHER EVINES	257.270	41.000	41,000	600,000
010800-57000	TRANSFERS TO OTHER FUNDS	257,270	41,000	41,000	688,000
010800-57290	CHILD PROTECTIVE SERVICES	6,500	6,500	6,500	6,500
010800-57335	VICTIMS ASSISTANCE	79,089	75,123	75,123	34,330
010800-57336 Total Transfers	DOMESTIC VIOLENCE GRANT MATCH	59,063 401,922	56,129 178,752	56,129	51,723
Total Transfers		401,922	178,732	178,752	780,553
Total Expen	ditures	401,922	178,752	178,752	780,553
Total General Fund	d Expenditures	54,830,706	49,394,981	49,838,575	62,820,640
Excess (Deficiency	y) of Revenues over Expenditures	(2,356,905)	(1,397,290)	(3,283,908)	(10,800,308)
Beginning Fund B	alance	13,651,307	15,048,597	15,048,597	25,848,905
Ending Fund Balar	nce	11,294,402	13,651,307	11,764,689	15,048,597

<b>Tobacco Settlement Trust</b> – to account for the Court to support public health in Grayson Cou	he assets received from the Tobacco Lawsuit unty.	Settlement to be used by the Commissioners

# GRAYSON COUNTY, TEXAS TOBACCO SETTLEMENT FUNDS 2024 Proposed Budget

Account Number	Account Name	2024 Proposed Budget	2023 Revised Budget	2023 Original Budget	2022 Actual
020-42100	TOBACCO SETTLEMENT FUNDS	65,000	75,000	75,000	75,470
Total Intergove	ernmental	65,000	75,000	75,000	75,470
020-49000	INVESTMENT EARNINGS	2,000	2,000	2,000	4,141
Total Investme	ent Earnings	2,000	2,000	2,000	4,141
Total Rever	nues	67,000	77,000	77,000	79,611
020800-57499 Total Transfer	TRANSFER TO PUBLIC HEALTH	65,000 65,000	350,000 350,000	350,000 350,000	642,640 642,640
Total Expen	nditures	65,000	350,000	350,000	642,640
Excess (Deficienc	y) of Revenues over Expenditures	2,000	(273,000)	(273,000)	(563,029)
Beginning Fund E	Balance	11,094	284,094	284,094	847,123
Ending Fund Bala	nnce	13,094	11,094	11,094	284,094

Special Revenue Funds
Special revenue funds are used to account for specific revenues that are legally restricted to expenditure for a particular purpose.

Road and Bridge Precinct #1 - to account for the operation, construction and maintenance of roads and bridges in southern Grayson County. Financing is provided by a special annual property tax levy to the extent miscellaneous revenues (principally fines and fees of office) are not sufficient to provide such financing. The County is divided into four precincts; each precinct is provided with a separate budget administered by the County Commissioner elected from such precinct.

### GRAYSON COUNTY, TEXAS PRECINCT 1

#### 2024 Proposed Budget

Account Number	Account Name	2024 Proposed Budget	2023 Revised Budget	2023 Original Budget	2022 Actual
210-40100	CURRENT TAX COLLECTIONS	1,710,000	1,550,000	1,550,000	1,058,720
210-40150	DELINQUENT TAXES	12,000	16,000	16,000	12,483
210-40200	PENALTY & INTEREST	18,000	14,000	14,000	13,722
Total Property	Taxes	1,740,000	1,580,000	1,580,000	1,084,925
	-				
210-42350	STATE FLOOD CONTROL PAYMENTS	40,000	36,000	36,000	41,094
210-43000	STATE GRANT REVENUE	0	0	0	80,930
210-43450	STATE GROSS & AXLE WEIGHT	41,000	41,000	41,000	44,118
Total Intergove	rnmental	81,000	77,000	77,000	166,142
210-45530	TAX ASSESSOR VEHICLE REG.	463,000	463,000	463,000	448,603
Total Fees of O	office	463,000	463,000	463,000	448,603
210-48000	COUNTY COURT FINES	48,000	45,000	45,000	42,706
210-48100	DISTRICT COURT FINES	43,000	46,000	46,000	45,093
210-48200	JUSTICE OF THE PEACE FINES	60,000	72,000	72,000	71,374
Total Fines	-	151,000	163,000	163,000	159,173
210-49000	INVESTMENT EARNINGS	10,000	10,000	10,000	14,078
Total Investmen	nt Earnings	10,000	10,000	10,000	14,078
210-49500	SALE OF FIXED ASSETS	0	45,139	0	0
210-49600	DONATIONS	0	0	0	500
210-49800	CONTRACTED ROAD WORK	65,000	65,000	65,000	102,037
210-49820	CULVERTS	0	0	0	6,005
Total Miscellar	neous Revenue	65,000	110,139	65,000	108,542
210-49970	TRANSFER IN/CASH MATCH	0	0	0	500,000
Total Other Fin		0	0	0	500,000
	<u>-</u>				
Total Reven	ues	2,510,000	2,403,139	2,358,000	2,481,463

# GRAYSON COUNTY, TEXAS PRECINCT 1 2024 Proposed Budget

		2024 Proposed	2023 Revised	2023 Original	
Account Number	Account Name	Budget	Budget	Budget	2022 Actual
210701-51010	ELECTED OFFICIAL SALARIES	37,760	35,951	35,951	33,710
210701-51010	PERSONNEL SALARIES	719,018	685,085	685,085	625,520
210701-51030	PART-TIME	50,820	48,406	48,406	10,699
210701-51080	SOCIAL SECURITY TAXES	57,856	53,902	53,902	46,688
210701-52010	GROUP HEALTH INSURANCE	*			
		198,720	186,624	186,624	162,078
210701-52030 210701-52031	RETIREMENT 457 DEFERRED COMP EXPENSE	73,225	69,889	69,889	66,964
		28,040	28,173	28,173	26,223
210701-52040	UNEMPLOYMENT COMPENSATION	1,233	1,535	1,535	1,054
210701-52050	WORKERS COMPENSATION	10,769	10,241	10,241	9,822
Total Personnel		1,177,441	1,119,806	1,119,806	982,758
210701 52200	ODED ATING EVDENIGEG	25,000	25.000	25 000	27.216
210701-53300	OPERATING EXPENSES	25,000	25,000	25,000	27,216
210701-53500	CULVERTS	20,000	15,000	15,000	26,199
210701-53510	BRIDGES	5,000	5,000	5,000	0
210701-53530	ROCK	415,000	565,144	550,000	205,736
210701-53540	ROAD OILS	435,000	450,000	450,000	344,055
210701-53550	ROAD SIGNS	10,000	10,000	10,000	8,971
210701-53560	GAS, OIL, ETC.	125,000	125,000	125,000	110,320
210701-53580	PARTS	50,000	50,000	50,000	48,718
210701-53585	VEHICLE MAINTENANCE	25,000	25,000	25,000	17,582
210701-53590	REPAIR & MAINTENANCE SUPPLIES	0	0	0	28,549
Total Supplies	& Materials	1,110,000	1,270,144	1,255,000	817,346
210701-54490	MISCELLANEOUS EXPENSE	500	500	500	0
210701-54520	TELEPHONE	2,200	2,000	2,000	2,100
210701-54540	UTILITIES	16,000	14,000	14,000	13,085
210701-54550	REPAIRS & MAINTENANCE	30,000	30,000	30,000	0
210701-54600	EQUIPMENT RENTAL	50,000	50,000	50,000	41,183
Total Other Cha	arges & Services	98,700	96,500	96,500	56,368

# GRAYSON COUNTY, TEXAS PRECINCT 1 2024 Proposed Budget

		2024 Proposed	2023 Revised	2023 Original	
Account Number	Account Name	Budget	Budget	Budget	2022 Actual
					_
210701-55150	MACHINERY	0	0	0	115,069
210701-55200	EQUIPMENT	150,000	125,000	125,000	0
210701-55250	VEHICLES	0	90,139	45,000	34,650
Total Capital C	Outlay	150,000	215,139	170,000	149,719
					_
210750-56200	DEBT SERVICE PRINCIPAL	50,000	50,000	50,000	0
210750-56600	DEBT SERVICE INTEREST	6,000	6,000	6,000	0
Total Debt Ser	vice	56,000	56,000	56,000	0
Total Exper	nditures	2,592,141	2,757,589	2,697,306	2,006,191
Excess (Deficienc	y) of Revenues over Expenditures	(82,141)	(354,450)	(339,306)	475,272
Beginning Fund B	alance	910,754	1,265,204	1,265,204	789,932
Ending Fund Bala	nce	828,613	910,754	925,898	1,265,204

Road and Bridge Precinct #2 - to account for the operation, construction and maintenance of roads and bridges in eastern Gray County. Financing is provided by a special annual property tax levy to the extent miscellaneous revenues (principally fines and office) are not sufficient to provide such financing. The County is divided into four precincts; each precinct is provided with a subudget administered by the County Commissioner elected from such precinct.	ees of

### GRAYSON COUNTY, TEXAS PRECINCT 2

#### 2024 Proposed Budget

Account Number	Account Name	2024 Proposed Budget	2023 Revised Budget	2023 Original Budget	2022 Actual
220-40100	CURRENT TAX COLLECTIONS	1,710,000	1,550,000	1,550,000	1,058,720
220-40150	DELINQUENT TAXES	12,000	1,330,000	16,000	1,038,720
220-40130	PENALTY & INTEREST	18,000	14,000	14,000	13,722
Total Property		1,740,000	1,580,000	1,580,000	1,084,925
Total Troperty	Takes	1,740,000	1,500,000	1,500,000	1,004,723
220-42350	STATE FLOOD CONTROL PAYMENTS	40,000	36,000	36,000	41,094
220-43450	STATE GROSS & AXLE WEIGHT	41,000	41,000	41,000	44,118
Total Intergove	rnmental	81,000	77,000	77,000	85,212
					_
220-45530	TAX ASSESSOR VEHICLE REG.	463,000	463,000	463,000	448,603
Total Fees of O	office	463,000	463,000	463,000	448,603
220-48000	COUNTY COURT FINES	48,000	45,000	45,000	42,706
220-48100	DISTRICT COURT FINES	43,000	46,000	46,000	45,093
220-48200	JUSTICE OF THE PEACE FINES	60,000	72,000	72,000	71,374
Total Fines		151,000	163,000	163,000	159,173
220-49000	INVESTMENT EARNINGS	10,000	10,000	10,000	7,101
Total Investmen	nt Earnings	10,000	10,000	10,000	7,101
220-49500	SALE OF FIXED ASSETS	0	0	0	69,599
220-49800	CONTRACTED ROAD WORK	0	0	0	1,027
220-49820	CULVERTS	0	0	0	828
220-49820	MISCELLANEOUS REVENUE	0	0	0	267
Total Miscellar		0	0	0	71,721
Total Wilscellan	icous Revenue		0	0	/1,/21
220-49970	TRANSFER IN/CASH MATCH	0	0	0	500,000
Total Other Fin	ancing Sources	0	0	0	500,000
Total Reven	ues	2,445,000	2,293,000	2,293,000	2,356,735

# GRAYSON COUNTY, TEXAS PRECINCT 2 2024 Proposed Budget

Account Number	Account Name	2024 Proposed	2023 Revised	2023 Original Budget	2022 Actual
Account Number	Account Name	Budget	Budget	Duuget	2022 Actual
220702-51010	ELECTED OFFICIAL SALARIES	37,496	36,191	36,191	33,951
220702-51030	PERSONNEL SALARIES	782,413	747,137	747,137	669,005
220702-51080	PART-TIME	46,386	42,978	42,978	18,943
220702-52010	SOCIAL SECURITY TAXES	63,975	60,246	60,246	52,590
220702-52020	GROUP HEALTH INSURANCE	198,720	185,328	185,328	160,856
220702-52030	RETIREMENT	78,449	75,120	75,120	70,787
220702-52031	457 DEFERRED COMP EXPENSE	20,903	20,034	20,034	21,498
220702-52040	UNEMPLOYMENT COMPENSATION	1,328	1,652	1,652	1,138
220702-52050	WORKERS COMPENSATION	11,055	11,564	11,564	11,235
Total Personne	ıl	1,240,725	1,180,250	1,180,250	1,040,003
					_
220702-53300	OPERATING EXPENSES	20,000	32,000	32,000	8,341
220702-53400	UNIFORMS	8,000	8,500	8,500	7,922
220702-53500	CULVERTS	15,000	45,000	45,000	41,307
220702-53510	BRIDGES	0	5,000	5,000	0
220702-53530	ROCK	410,000	410,000	410,000	408,831
220702-53540	ROAD OILS	302,000	275,000	275,000	298,634
220702-53550	ROAD SIGNS	7,500	7,500	7,500	5,644
220702-53560	GAS, OIL, ETC.	145,000	145,000	145,000	131,244
220702-53580	PARTS	75,000	75,000	75,000	48,801
220702-53585	VEHICLE MAINTENANCE	20,000	20,000	20,000	8,935
220702-53590	REPAIR & MAINTENANCE SUPPLIES	0	0	0	22,359
Total Supplies	& Materials	1,002,500	1,023,000	1,023,000	982,018
220702-54520	TELEPHONE	3,500	4,000	4,000	2,847
220702-54540	UTILITIES	8,000	8,000	8,000	5,405
220702-54550	REPAIRS & MAINTENANCE	20,000	25,000	25,000	11,081
220702-54600	EQUIPMENT RENTAL	45,000	3,000	3,000	0
Total Other Ch	arges & Services	76,500	40,000	40,000	19,333

# GRAYSON COUNTY, TEXAS PRECINCT 2 2024 Proposed Budget

		2024 Proposed	2023 Revised	2023 Original	
Account Number	Account Name	Budget	Budget	Budget	2022 Actual
220702-55200	EQUIPMENT	327,500	200,000	200,000	334,026
220702-55250	VEHICLES	0	0	0	78,853
Total Capital O	outlay	327,500	200,000	200,000	412,879
Total Expen	ditures	2,647,225	2,443,250	2,443,250	2,454,233
Excess (Deficiency	y) of Revenues over Expenditures	(202,225)	(150,250)	(150,250)	(97,498)
•	•				
Beginning Fund B	alance	256,992	407,242	407,242	504,740
Ending Fund Balan	nce	54,767	256,992	256,992	407,242

<b>Road and Bridge Precinct</b> #3 - to account for the operation, construction and maintenance of roads and bridges in western Grayson County. Financing is provided by a special annual property tax levy to the extent miscellaneous revenues (principally fines and fees of office) are not sufficient to provide such financing. The County is divided into four precincts; each precinct is provided with a separate budget administered by the County Commissioner elected from such precinct.

### GRAYSON COUNTY, TEXAS PRECINCT 3

#### 2024 Proposed Budget

Account Number	Account Name	2024 Proposed Budget	2023 Revised Budget	2023 Original Budget	2022 Actual
230-40100	CURRENT TAX COLLECTIONS	1,710,000	1,550,000	1,550,000	1,058,720
230-40150	DELINQUENT TAXES	12,000	1,550,000	1,550,000	1,038,720
230-40130	PENALTY & INTEREST	18,000	14,000	14,000	13,722
Total Property	<del>-</del>	1,740,000	1,580,000	1,580,000	1,084,925
Total Troperty	-	1,740,000	1,560,000	1,500,000	1,004,723
230-42350	STATE FLOOD CONTROL PAYMENTS	40,000	36,000	36,000	41,094
230-43000	STATE GRANT REVENUE	0	0	0	42,258
230-43450	STATE GROSS & AXLE WEIGHT	41,000	41,000	41,000	44,118
Total Intergover	rnmental	81,000	77,000	77,000	127,470
	_				
230-45530	TAX ASSESSOR VEHICLE REG.	463,000	463,000	463,000	448,603
Total Fees of O	ffice	463,000	463,000	463,000	448,603
230-48000	COUNTY COURT FINES	48,000	45,000	45,000	42,706
230-48100	DISTRICT COURT FINES	43,000	46,000	46,000	45,093
230-48200	JUSTICE OF THE PEACE FINES	60,000	72,000	72,000	71,374
Total Fines	<u>-</u>	151,000	163,000	163,000	159,173
230-49000	INVESTMENT EARNINGS	10,000	10,000	10,000	8,089
Total Investmen	nt Earnings	10,000	10,000	10,000	8,089
230-49500	SALE OF FIXED ASSETS	0	101,766	0	17,991
230-49800	CONTRACTED ROAD WORK	90,000	90,000	90,000	390,237
230-49820	CULVERTS	0	0	0	5,237
Total Miscellan	eous Revenue	90,000	191,766	90,000	413,465
230-49970	TRANSFER IN/CASH MATCH	0	0	0	500,000
Total Other Fin		0	0	0	500,000
Total Other Till	_	0	0	0	300,000
Total Reven	ues	2,535,000	2,484,766	2,383,000	2,741,725

# GRAYSON COUNTY, TEXAS PRECINCT 3 2024 Proposed Budget

230703-51010   ELECTED OFFICIAL SALARIES   37,760   35,951   35,951   33,710   230703-51030   PERSONNEL SALARIES   837,486   796,444   796,444   643,560   230703-51080   PART-TIME   28,004   26,677   26,131   230703-52010   SOCIAL SECURITY TAXES   65,906   62,133   62,133   50,948   230703-52020   GROUP HEALTH INSURANCE   212,520   199,584   199,584   159,282   230703-52030   RETIREMENT   86,850   82,751   82,751   71,159   230703-52031   457 DEFERRED COMP EXPENSE   27,611   28,068   28,068   25,064   230703-52030   UNEMPLOYMENT COMPENSATION   1,386   1,596   1,596   1,112   230703-52050   WORKERS COMPENSATION   11,311   10,568   10,568   10,232   10,000   10,000   10,000   9,209   230703-53300   OPERATING EXPENSE   10,000   10,000   10,000   9,383   230703-53400   UNIFORMS   11,000   11,000   11,000   9,383   230703-53500   CULVERTS   40,000   35,000   25,000   58,102   230703-53530   ROCK   400,000   325,000   25,000   58,102   230703-53530   ROCK   400,000   325,000   325,000   282,353   230703-53550   ROAD SIGNS   3,000   3,000   3,000   3,000   3,661   230703-53550   ROAD SIGNS   3,000   3,000   3,000   3,661   230703-53550   ROAD SIGNS   3,000   3,000   3,000   3,861   230703-53550   ROAD SIGNS   3,000   3,000   3,000   3,882   230703-53550   ROAD SIGNS   3,000   3,000   3,000   3,882   230703-53550   ROAD SIGNS   3,000	Account Number	Account Name	2024 Proposed Budget	2023 Revised Budget	2023 Original Budget	2022 Actual
230703-51030   PERSONNEL SALARIES   837,486   796,444   796,444   643,560   230703-51080   PART-TIME   28,004   26,677   26,677   26,131   230703-52010   SOCIAL SECURITY TAXES   65,906   62,133   62,133   50,948   230703-52020   GROUP HEALTH INSURANCE   212,520   199,584   199,584   150,282   230703-52030   RETIREMENT   86,850   82,751   82,751   71,159   230703-52031   457 DEFERRED COMP EXPENSE   27,611   28,068   28,068   25,064   230703-52040   UNEMPLOYMENT COMPENSATION   1,386   1,596   1,596   1,112   230703-52050   WORKERS COMPENSATION   11,311   10,568   10,568   10,232   10,104   10,000   10,000   10,000   10,000   2,209   230703-53300   OPERATING EXPENSES   10,000   10,000   11,000   11,000   9,209   230703-53400   UNIFORMS   11,000   11,000   11,000   11,000   9,383   230703-53500   CULVERTS   40,000   35,000   25,000   58,102   230703-53540   ROKE   40,000   325,000   25,000   58,102   230703-53540   ROKE   40,000   325,000   325,000   325,000   282,353   230703-53540   ROAD OILS   450,000   400,000   400,000   367,285   230703-53550   ROAD SIGNS   3,000	220702 51010	ELECTED OFFICIAL GALADIES	27.7.0	25.051	25.051	22.710
230703-51080   PART-TIME   28,004   26,677   26,677   26,131   230703-52010   SOCIAL SECURITY TAXES   65,906   62,133   62,133   50,948   230703-52020   GROUP HEALTH INSURANCE   212,520   199,584   199,584   1190,282   230703-52030   RETIREMENT   86,850   82,751   82,751   71,159   230703-52031   457 DEFERRED COMP EXPENSE   27,611   28,068   28,068   25,064   230703-52040   UNEMPLOYMENT COMPENSATION   1,386   1,596   1,596   1,112   230703-52050   WORKERS COMPENSATION   11,311   10,568   10,568   10,232   Total Personnel   1,308,834   1,243,772   1,243,772   1,012,198   1,308,834   1,243,772   1,243,772   1,012,198   1,308,330   OPERATING EXPENSES   10,000   10,000   10,000   9,209   230703-53400   UNIFORMS   11,000   11,000   11,000   9,383   230703-53500   CULVERTS   40,000   35,000   25,000   58,102   230703-53530   ROCK   400,000   325,000   325,000   282,353   230703-53530   ROCK   400,000   325,000   325,000   282,353   230703-53540   ROAD OILS   450,000   400,000   400,000   367,285   230703-53550   ROAD SIGNS   3,000   3,000   3,861   230703-53550   ROAD SIGNS   3,000   3,000   3,861   230703-53550   ROAD SIGNS   3,000   35,000   35,000   35,000   35,900   35,900   38,852   230703-53580   PARTS   50,000   65,000   50,000   59,897   230703-53580   PARTS   50,000   65,000   50,000   59,897   230703-53580   PARTS   50,000   65,000   50,000   50,000   59,897   230703-53580   REPAIR & MAINTENANCE   35,000   35,000   35,000   33,882   230703-53580   REPAIR & MAINTENANCE   35,000   4,500   4,500   4,500   4,500   4,500   4,500   0,000   4,5000   0,000   4,5000   0,000   4,5000   0,000   4,5000   0,00			,		,	
230703-52010   SOCIAL SECURITY TAXES   65,906   62,133   62,133   50,948     230703-52020   GROUP HEALTH INSURANCE   212,520   199,584   199,584   150,282     230703-52030   RETIREMENT   86,850   82,751   82,751   71,159     230703-52031   457 DEFERRED COMP EXPENSE   27,611   28,068   28,068   25,064     230703-52040   UNEMPLOYMENT COMPENSATION   1,386   1,596   1,596   1,112     230703-52050   WORKERS COMPENSATION   11,311   10,568   10,568   10,232     Total Personnel   1,308,834   1,243,772   1,243,772   1,012,198     230703-53300   OPERATING EXPENSES   10,000   11,000   11,000   9,209     230703-53300   UNIFORMS   11,000   11,000   11,000   9,383     230703-53500   CULVERTS   40,000   35,000   25,000   58,102     230703-53510   BRIDGES   20,000   20,000   20,000   14,097     230703-53510   BRIDGES   20,000   30,000   325,000   282,353     230703-53530   ROCK   400,000   325,000   325,000   282,353     230703-53540   ROAD OILS   450,000   400,000   400,000   367,285     230703-53550   ROAD SIGNS   3,000   3,000   3,000   3,861     230703-53550   ROAD SIGNS   3,000   3,000   3,000   3,861     230703-53580   PARTS   50,000   65,000   50,000   59,897     230703-53580   PARTS   50,000   65,000   50,000   59,897     230703-53580   REPAIR & MAINTENANCE SUPPLIES   0   0   0   0   61,018     Total Supplies & Materials   1,194,000   1,079,000   1,054,000   1,084,542     230703-54520   TELEPHONE   4,500   4,500   4,500   0,900   9,939     230703-54550   REPAIRS & MAINTENANCE   9,000   9,000   9,000   9,939     230703-54560   EQUIPMENT RENTAL   1,000   55,000   45,000   0			,			
230703-52020   GROUP HEALTH INSURANCE   212,520   199,584   199,584   150,282   230703-52030   RETIREMENT   86,850   82,751   71,159   230703-52031   457 DEFERRED COMP EXPENSE   27,611   28,068   28,068   25,064   230703-52040   UNEMPLOYMENT COMPENSATION   1,386   1,596   1,596   1,112   230703-52050   WORKERS COMPENSATION   11,311   10,568   10,568   10,232   1,000   10,000   10,000   10,000   10,000   2000   230703-53300   OPERATING EXPENSES   10,000   10,000   11,000   11,000   9,209   230703-53400   UNIFORMS   11,000   11,000   11,000   11,000   3383   230703-53500   CULVERTS   40,000   35,000   25,000   58,102   230703-53510   BRIDGES   20,000   20,000   20,000   14,097   230703-53530   ROCK   400,000   325,000   325,000   282,353   230703-53550   ROAD OILS   450,000   400,000   400,000   367,285   230703-53550   ROAD SIGNS   3,000   3,000   3,000   3,861   230703-53550   ROAD SIGNS   3,000   3,000   3,000   3,861   230703-53580   PARTS   50,000   65,000   50,000   59,897   230703-53580   PARTS   50,000   65,000   35,000   35,000   33,882   230703-53580   PARTS   50,000   65,000   50,000   59,897   230703-53580   REPAIR & MAINTENANCE   35,000   35,000   35,000   33,802   33003-53585   VEHICLE MAINTENANCE   50,000   4,500   4,500   4,500   2,448   230703-54520   TELEPHONE   4,500   4,500   4,500   2,448   230703-54500   UTILITIES   9,000   9,000   9,000   9,393   230703-54550   REPAIR & MAINTENANCE   60,000   55,000   45,000   0 0   2,000			,	· ·	,	
230703-52030   RETIREMENT   86,850   82,751   82,751   71,159   230703-52031   457 DEFERRED COMP EXPENSE   27,611   28,068   28,068   25,064   230703-52040   UNEMPLOYMENT COMPENSATION   1,386   1,596   1,596   1,112   230703-52050   WORKERS COMPENSATION   11,311   10,568   10,568   10,232   1,308,834   1,243,772   1,243,772   1,012,198   1,308,334   1,243,772   1,243,772   1,012,198   1,308,334   1,243,772   1,243,772   1,012,198   1,30703-53400   UNIFORMS   11,000   11,000   11,000   9,383   230703-53500   CULVERTS   40,000   35,000   25,000   58,102   230703-53510   BRIDGES   20,000   20,000   20,000   14,097   230703-53530   ROCK   400,000   325,000   325,000   325,000   282,3573   230703-53540   ROAD OILS   450,000   400,000   400,000   367,285   230703-53550   ROAD SIGNS   3,000   3,000   3,000   3,861   230703-53580   PARTS   50,000   65,000   50,000   59,897   230703-53580   PARTS   50,000   65,000   50,000   59,897   230703-53580   REPAIR & MAINTENANCE   35,000   35,000   35,000   33,000   33,882   230703-53590   REPAIR & MAINTENANCE SUPPLIES   0 0 0 0 0 61,018   Total Supplies & Materials   1,194,000   1,079,000   1,054,000   1,084,542   230703-54520   TELEPHONE   4,500   4,500   4,500   2,448   230703-54500   REPAIR & MAINTENANCE   60,000   55,000   45,000   0 2,000   230703-54500   REPAIR & MAINTENANCE   60,000   55,000   45,000   0 2,000   230703-54500   EQUIPMENT RENTAL   1,000   1,00			,	· ·		
230703-52031   457 DEFERRED COMP EXPENSE   27,611   28,068   28,068   25,064   230703-52040   UNEMPLOYMENT COMPENSATION   1,386   1,596   1,596   1,112   230703-52050   WORKERS COMPENSATION   11,311   10,568   10,568   10,232   1,308,834   1,243,772   1,243,772   1,012,198   1,308,834   1,243,772   1,243,772   1,012,198   1,308,834   1,243,772   1,243,772   1,012,198   1,308,834   1,243,772   1,012,198   1,308,834   1,243,772   1,012,198   1,000   1,000   1,000   1,000   9,209   230703-53300   OPERATING EXPENSES   10,000   10,000   11,000   11,000   9,383   230703-53500   CULVERTS   40,000   35,000   25,000   58,102   230703-53510   BRIDGES   20,000   20,000   20,000   14,097   230703-53530   ROCK   400,000   325,000   325,000   282,353   230703-53540   ROAD OILS   450,000   400,000   400,000   367,285   230703-53550   ROAD SIGNS   3,000   3,000   3,000   3,861   230703-53560   GAS, OIL, ETC.   175,000   175,000   175,000   185,455   230703-53580   PARTS   50,000   65,000   50,000   59,897   230703-53580   REPAIR & MAINTENANCE   35,000   35,000   33,000   33,002   33,002   230703-53585   VEHICLE MAINTENANCE SUPPLIES   0   0   0   0   0   0   0   0   0			,		,	,
230703-52040   UNEMPLOYMENT COMPENSATION   1,386   1,596   1,596   1,112			,	· ·	,	
230703-52050   WORKERS COMPENSATION   11,311   10,568   10,568   10,232   1,308,834   1,243,772   1,243,772   1,012,198   1,308,834   1,243,772   1,243,772   1,012,198   1,308,834   1,243,772   1,243,772   1,012,198   1,000   1,000   1,000   1,000   9,209   230703-53300   UNIFORMS   11,000   11,000   11,000   11,000   9,383   230703-53500   CULVERTS   40,000   35,000   25,000   58,102   230703-53510   BRIDGES   20,000   20,000   20,000   14,097   230703-53530   ROCK   400,000   325,000   325,000   282,353   230703-53540   ROAD OILS   450,000   400,000   400,000   367,285   230703-53550   ROAD SIGNS   3,000   3,000   3,000   3,861   230703-53560   GAS, OIL, ETC.   175,000   175,000   175,000   185,455   230703-53580   PARTS   50,000   65,000   50,000   59,897   230703-53585   VEHICLE MAINTENANCE   35,000   35,000   35,000   33,882   230703-53590   REPAIR & MAINTENANCE SUPPLIES   0   0   0   61,018   Total Supplies & Materials   1,194,000   1,079,000   1,054,000   1,084,542   230703-54500   TELEPHONE   4,500   4,500   4,500   2,448   230703-54500   TELEPHONE   4,500   4,500   4,500   9,939   230703-54550   REPAIRS & MAINTENANCE   60,000   55,000   45,000   0   230703-54500   EQUIPMENT RENTAL   1,000   1,000   1,000   1,000   0	230703-52031	457 DEFERRED COMP EXPENSE		· ·		
Total Personnel         1,308,834         1,243,772         1,243,772         1,012,198           230703-53300         OPERATING EXPENSES         10,000         10,000         10,000         9,209           230703-53400         UNIFORMS         11,000         11,000         11,000         9,383           230703-53500         CULVERTS         40,000         35,000         25,000         58,102           230703-53510         BRIDGES         20,000         20,000         20,000         14,097           230703-53530         ROCK         400,000         325,000         325,000         282,353           230703-53540         ROAD OILS         450,000         400,000         300,000         367,285           230703-53550         ROAD SIGNS         3,000         3,000         3,000         3,000         3,861           230703-53560         GAS, OIL, ETC.         175,000         175,000         175,000         175,000         185,455           230703-53580         PARTS         50,000         65,000         50,000         59,897           230703-53590         REPAIR & MAINTENANCE         35,000         35,000         35,000         35,000         33,882           230703-54520         TELEPHONE	230703-52040	UNEMPLOYMENT COMPENSATION	1,386	1,596	1,596	1,112
230703-53300         OPERATING EXPENSES         10,000         10,000         10,000         9,209           230703-53400         UNIFORMS         11,000         11,000         11,000         9,383           230703-53500         CULVERTS         40,000         35,000         25,000         58,102           230703-53510         BRIDGES         20,000         20,000         20,000         20,000         14,097           230703-53530         ROCK         400,000         325,000         325,000         282,353           230703-53540         ROAD OILS         450,000         400,000         30,000         3,000         3,000         3,000         3,000         3,861           230703-53550         ROAD SIGNS         3,000         3,000         3,000         3,861         230703-53580         PARTS         50,000         65,000         175,000         185,455           230703-53580         PARTS         50,000         65,000         50,000         59,897           230703-53585         VEHICLE MAINTENANCE         35,000         35,000         35,000         33,882           230703-53590         REPAIR & MAINTENANCE SUPPLIES         0         0         0         61,018           Total Supplies & Material	230703-52050	WORKERS COMPENSATION	11,311	10,568	10,568	10,232
230703-53400         UNIFORMS         11,000         11,000         11,000         9,383           230703-53500         CULVERTS         40,000         35,000         25,000         58,102           230703-53510         BRIDGES         20,000         20,000         20,000         14,097           230703-53530         ROCK         400,000         325,000         325,000         282,353           230703-53540         ROAD OILS         450,000         400,000         400,000         367,285           230703-53550         ROAD SIGNS         3,000         3,000         3,000         3,000         3,861           230703-53560         GAS, OIL, ETC.         175,000         175,000         175,000         185,455           230703-53580         PARTS         50,000         65,000         50,000         59,897           230703-53590         REPAIR & MAINTENANCE         35,000         35,000         35,000         33,882           230703-54520         TELEPHONE         4,500         4,500         4,500         2,448           230703-54540         UTILITIES         9,000         9,000         9,000         9,939           230703-54550         REPAIRS & MAINTENANCE         60,000         55,000	Total Personnel		1,308,834	1,243,772	1,243,772	1,012,198
230703-53400         UNIFORMS         11,000         11,000         11,000         9,383           230703-53500         CULVERTS         40,000         35,000         25,000         58,102           230703-53510         BRIDGES         20,000         20,000         20,000         14,097           230703-53530         ROCK         400,000         325,000         325,000         282,353           230703-53540         ROAD OILS         450,000         400,000         400,000         367,285           230703-53550         ROAD SIGNS         3,000         3,000         3,000         3,000         3,861           230703-53560         GAS, OIL, ETC.         175,000         175,000         175,000         185,455           230703-53580         PARTS         50,000         65,000         50,000         59,897           230703-53590         REPAIR & MAINTENANCE         35,000         35,000         35,000         33,882           230703-54520         TELEPHONE         4,500         4,500         4,500         2,448           230703-54540         UTILITIES         9,000         9,000         9,000         9,939           230703-54550         REPAIRS & MAINTENANCE         60,000         55,000						
230703-53500         CULVERTS         40,000         35,000         25,000         58,102           230703-53510         BRIDGES         20,000         20,000         20,000         14,097           230703-53530         ROCK         400,000         325,000         325,000         282,353           230703-53540         ROAD OILS         450,000         400,000         400,000         367,285           230703-53550         ROAD SIGNS         3,000         3,000         3,000         3,000         3,861           230703-53560         GAS, OIL, ETC.         175,000         175,000         175,000         175,000         185,455           230703-53580         PARTS         50,000         65,000         50,000         59,897           230703-53590         REPAIR & MAINTENANCE         35,000         35,000         35,000         33,882           230703-54520         TELEPHONE         4,500         4,500         4,500         2,448           230703-54540         UTILITIES         9,000         9,000         9,000         9,000         9,000         9,000         9,000         9,000         9,000         9,000         9,000         9,000         9,000         0         1,000         1,000         <	230703-53300	OPERATING EXPENSES	10,000	10,000	10,000	9,209
230703-53510         BRIDGES         20,000         20,000         20,000         14,097           230703-53530         ROCK         400,000         325,000         325,000         282,353           230703-53540         ROAD OILS         450,000         400,000         400,000         367,285           230703-53550         ROAD SIGNS         3,000         3,000         3,000         3,000         3,861           230703-53560         GAS, OIL, ETC.         175,000         175,000         175,000         185,455           230703-53580         PARTS         50,000         65,000         50,000         59,897           230703-53585         VEHICLE MAINTENANCE         35,000         35,000         35,000         33,882           230703-53590         REPAIR & MAINTENANCE SUPPLIES         0         0         0         61,018           Total Supplies & Materials         1,194,000         1,079,000         1,054,000         1,084,542           230703-54520         TELEPHONE         4,500         4,500         9,000         9,000         9,000         9,000         9,000         9,000         9,000         9,000         9,000         9,000         9,000         9,000         1,000         0         2,000	230703-53400	UNIFORMS	11,000	11,000	11,000	9,383
230703-53530         ROCK         400,000         325,000         325,000         282,353           230703-53540         ROAD OILS         450,000         400,000         400,000         367,285           230703-53550         ROAD SIGNS         3,000         3,000         3,000         3,000         3,861           230703-53560         GAS, OIL, ETC.         175,000         175,000         175,000         185,455           230703-53580         PARTS         50,000         65,000         50,000         59,897           230703-53585         VEHICLE MAINTENANCE         35,000         35,000         35,000         33,882           230703-53590         REPAIR & MAINTENANCE SUPPLIES         0         0         0         61,018           Total Supplies & Materials         1,194,000         1,079,000         1,054,000         1,084,542           230703-54520         TELEPHONE         4,500         4,500         4,500         2,448           230703-54540         UTILITIES         9,000         9,000         9,000         9,939           230703-54550         REPAIRS & MAINTENANCE         60,000         55,000         45,000         0           230703-54600         EQUIPMENT RENTAL         1,000         1,0	230703-53500	CULVERTS	40,000	35,000	25,000	58,102
230703-53540         ROAD OILS         450,000         400,000         400,000         367,285           230703-53550         ROAD SIGNS         3,000         3,000         3,000         3,861           230703-53560         GAS, OIL, ETC.         175,000         175,000         175,000         185,455           230703-53580         PARTS         50,000         65,000         50,000         59,897           230703-53585         VEHICLE MAINTENANCE         35,000         35,000         35,000         33,882           230703-53590         REPAIR & MAINTENANCE SUPPLIES         0         0         0         61,018           Total Supplies & Materials         1,194,000         1,079,000         1,054,000         1,084,542           230703-54520         TELEPHONE         4,500         4,500         4,500         2,448           230703-54540         UTILITIES         9,000         9,000         9,000         9,939           230703-54550         REPAIRS & MAINTENANCE         60,000         55,000         45,000         0           230703-54600         EQUIPMENT RENTAL         1,000         1,000         1,000         0	230703-53510	BRIDGES	20,000	20,000	20,000	14,097
230703-53550         ROAD SIGNS         3,000         3,000         3,000         3,861           230703-53560         GAS, OIL, ETC.         175,000         175,000         175,000         185,455           230703-53580         PARTS         50,000         65,000         50,000         59,897           230703-53585         VEHICLE MAINTENANCE         35,000         35,000         35,000         33,882           230703-53590         REPAIR & MAINTENANCE SUPPLIES         0         0         0         61,018           Total Supplies & Materials         1,194,000         1,079,000         1,054,000         1,084,542           230703-54520         TELEPHONE         4,500         4,500         4,500         2,448           230703-54540         UTILITIES         9,000         9,000         9,000         9,939           230703-54550         REPAIRS & MAINTENANCE         60,000         55,000         45,000         0           230703-54600         EQUIPMENT RENTAL         1,000         1,000         1,000         0	230703-53530	ROCK	400,000	325,000	325,000	282,353
230703-53560         GAS, OIL, ETC.         175,000         175,000         175,000         185,455           230703-53580         PARTS         50,000         65,000         50,000         59,897           230703-53585         VEHICLE MAINTENANCE         35,000         35,000         35,000         35,000         33,882           230703-53590         REPAIR & MAINTENANCE SUPPLIES         0         0         0         61,018           Total Supplies & Materials         1,194,000         1,079,000         1,054,000         1,084,542           230703-54520         TELEPHONE         4,500         4,500         4,500         2,448           230703-54540         UTILITIES         9,000         9,000         9,000         9,939           230703-54550         REPAIRS & MAINTENANCE         60,000         55,000         45,000         0           230703-54600         EQUIPMENT RENTAL         1,000         1,000         1,000         0	230703-53540	ROAD OILS	450,000	400,000	400,000	367,285
230703-53580         PARTS         50,000         65,000         50,000         59,897           230703-53585         VEHICLE MAINTENANCE         35,000         35,000         35,000         33,882           230703-53590         REPAIR & MAINTENANCE SUPPLIES         0         0         0         61,018           Total Supplies & Materials         1,194,000         1,079,000         1,054,000         1,084,542           230703-54520         TELEPHONE         4,500         4,500         4,500         2,448           230703-54540         UTILITIES         9,000         9,000         9,000         9,939           230703-54550         REPAIRS & MAINTENANCE         60,000         55,000         45,000         0           230703-54600         EQUIPMENT RENTAL         1,000         1,000         1,000         0	230703-53550	ROAD SIGNS	3,000	3,000	3,000	3,861
230703-53580         PARTS         50,000         65,000         50,000         59,897           230703-53585         VEHICLE MAINTENANCE         35,000         35,000         35,000         33,882           230703-53590         REPAIR & MAINTENANCE SUPPLIES         0         0         0         61,018           Total Supplies & Materials         1,194,000         1,079,000         1,054,000         1,084,542           230703-54520         TELEPHONE         4,500         4,500         4,500         2,448           230703-54540         UTILITIES         9,000         9,000         9,000         9,939           230703-54550         REPAIRS & MAINTENANCE         60,000         55,000         45,000         0           230703-54600         EQUIPMENT RENTAL         1,000         1,000         1,000         0	230703-53560	GAS, OIL, ETC.	175,000	175,000	175,000	185,455
230703-53585         VEHICLE MAINTENANCE         35,000         35,000         35,000         33,882           230703-53590         REPAIR & MAINTENANCE SUPPLIES         0         0         0         61,018           Total Supplies & Materials         1,194,000         1,079,000         1,054,000         1,084,542           230703-54520         TELEPHONE         4,500         4,500         4,500         2,448           230703-54540         UTILITIES         9,000         9,000         9,000         9,939           230703-54550         REPAIRS & MAINTENANCE         60,000         55,000         45,000         0           230703-54600         EQUIPMENT RENTAL         1,000         1,000         1,000         0	230703-53580					
230703-53590         REPAIR & MAINTENANCE SUPPLIES         0         0         0         61,018           Total Supplies & Materials         1,194,000         1,079,000         1,054,000         1,084,542           230703-54520         TELEPHONE         4,500         4,500         4,500         2,448           230703-54540         UTILITIES         9,000         9,000         9,000         9,939           230703-54550         REPAIRS & MAINTENANCE         60,000         55,000         45,000         0           230703-54600         EQUIPMENT RENTAL         1,000         1,000         1,000         0	230703-53585	VEHICLE MAINTENANCE	35,000	35,000	35,000	33,882
Total Supplies & Materials         1,194,000         1,079,000         1,054,000         1,084,542           230703-54520         TELEPHONE         4,500         4,500         4,500         2,448           230703-54540         UTILITIES         9,000         9,000         9,000         9,939           230703-54550         REPAIRS & MAINTENANCE         60,000         55,000         45,000         0           230703-54600         EQUIPMENT RENTAL         1,000         1,000         1,000         0		REPAIR & MAINTENANCE SUPPLIES				
230703-54520       TELEPHONE       4,500       4,500       4,500       2,448         230703-54540       UTILITIES       9,000       9,000       9,000       9,939         230703-54550       REPAIRS & MAINTENANCE       60,000       55,000       45,000       0         230703-54600       EQUIPMENT RENTAL       1,000       1,000       1,000       0			1.194.000	1.079.000	1.054.000	
230703-54540         UTILITIES         9,000         9,000         9,000         9,939           230703-54550         REPAIRS & MAINTENANCE         60,000         55,000         45,000         0           230703-54600         EQUIPMENT RENTAL         1,000         1,000         1,000         0			, , , , , , , ,	, ,	, ,	7 7-
230703-54550       REPAIRS & MAINTENANCE       60,000       55,000       45,000       0         230703-54600       EQUIPMENT RENTAL       1,000       1,000       1,000       0	230703-54520	TELEPHONE	4,500	4,500	4,500	2,448
230703-54550       REPAIRS & MAINTENANCE       60,000       55,000       45,000       0         230703-54600       EQUIPMENT RENTAL       1,000       1,000       1,000       0	230703-54540	UTILITIES	9,000	9,000	9,000	9,939
230703-54600 EQUIPMENT RENTAL 1,000 1,000 0	230703-54550	REPAIRS & MAINTENANCE	60,000		*	*
			,			0
		•	74,500	69,500	59,500	12,387

# GRAYSON COUNTY, TEXAS PRECINCT 3 2024 Proposed Budget

		2024 Proposed	2023 Revised	2023 Original	
Account Number	Account Name	Budget	Budget	Budget	2022 Actual
230703-55200	EQUIPMENT	210,000	65,000	65,000	211,629
Total Capital O	utlay	210,000	65,000	65,000	211,629
230750-56200	DEBT SERVICE PRINCIPAL	110,000	155,266	88,500	86,452
230750-56600	DEBT SERVICE INTEREST	8,400	4,500	4,500	6,531
Total Debt Ser	vice	118,400	159,766	93,000	92,983
Total Expend	ditures	2,905,734	2,617,038	2,515,272	2,413,739
Excess (Deficiency	y) of Revenues over Expenditures	(370,734)	(132,272)	(132,272)	327,986
_	_				
Beginning Fund Ba	alance	405,821	538,093	538,093	210,107
		<del></del>		_	
Ending Fund Balar	nce	35,087	405,821	405,821	538,093

Road and Bridge Precinct #4 - to account for the operation, construction and maintenance of roads and bridges in northwestern Grayson County. Financing is provided by a special annual property tax levy to the extent miscellaneous revenues (principally fines and fees of office) are not sufficient to provide such financing. The County is divided into four precincts; each precinct is provided with a separate budget administered by the County Commissioner elected from such precinct.

### GRAYSON COUNTY, TEXAS PRECINCT 4

#### 2024 Proposed Budget

Account Number	Account Name	2024 Proposed Budget	2023 Revised Budget	2023 Original Budget	2022 Actual
240-40100	CURRENT TAX COLLECTIONS	1,710,000	1,550,000	1,550,000	1,058,720
240-40150	DELINQUENT TAXES	12,000	16,000	16,000	12,483
240-40200	PENALTY & INTEREST	18,000	14,000	14,000	13,722
Total Property	Γaxes	1,740,000	1,580,000	1,580,000	1,084,925
240-42350	STATE FLOOD CONTROL PAYMENTS	40,000	36,000	36,000	41,094
240-43000	STATE GRANT REVENUE	0	0	0	0
240-43450	STATE GROSS & AXLE WEIGHT	41,000	41,000	41,000	44,118
Total Intergove	rnmental	81,000	77,000	77,000	85,212
240-45530	TAX ASSESSOR VEHICLE REG-	463,000	463,000	463,000	448,603
Total Fees of O	ffice	463,000	463,000	463,000	448,603
240-48000	COUNTY COURT FINES	48,000	45,000	45,000	42,706
240-48100	DISTRICT COURT FINES	43,000	46,000	46,000	45,093
240-48200	JUSTICE OF THE PEACE FINES	60,000	72,000	72,000	71,374
Total Fines		151,000	163,000	163,000	159,173
240-49000	INVESTMENT EARNINGS	10,000	10,000	10,000	8,952
Total Investmen	nt Earnings	10,000	10,000	10,000	8,952
240-49500	SALE OF FIXED ASSETS	0	40,000	0	0
240-49800	CONTRACTED ROAD WORK	0	0	0	36,060
240-49820	CULVERT SALES	100,000	100,000	0	96,309
Total Miscellan	eous Revenue	100,000	140,000	0	132,369
240-49970	TRANSFER IN/CASH MATCH	0	0	0	500,000
240-49980	CAPITAL LEASE PROCEEDS	0	0	0	171,189
Total Other Fin	ancing Sources	0	0	0	671,189
Total Reven	ues	2,545,000	2,433,000	2,293,000	2,590,423

# GRAYSON COUNTY, TEXAS PRECINCT 4 2024 Proposed Budget

Account Number	Account Name	2024 Proposed	2023 Revised	2023 Original	2022 Astual
Account Number	Account Name	Budget	Budget	Budget	2022 Actual
240704-51010	ELECTED OFFICIAL SALARIES	37,496	35,999	35,999	33,768
240704-51030	PERSONNEL SALARIES	807,837	767,480	767,480	633,936
240704-51080	PART-TIME	31,321	29,828	29,828	114
240704-52010	SOCIAL SECURITY TAXES	63,909	60,923	60,923	47,913
240704-52020	GROUP HEALTH INSURANCE	212,520	198,288	198,288	159,865
240704-52030	RETIREMENT	84,435	80,752	80,752	68,187
240704-52031	457 DEFERRED COMP EXPENSE	27,667	30,426	30,426	29,794
240704-52040	UNEMPLOYMENT COMPENSATION	1,335	1,674	1,674	1,043
240704-52050	WORKERS COMPENSATION	10,706	11,637	11,637	9,983
Total Personne		1,277,226	1,217,007	1,217,007	984,603
240704-53300	OPERATING EXPENSES	10,000	10,000	10,000	62,442
240704-53400	UNIFORMS	11,000	11,000	11,000	8,689
240704-53500	CULVERTS	115,000	113,000	13,000	112,406
240704-53510	BRIDGES	5,000	5,000	5,000	0
240704-53530	ROCK	275,000	264,000	264,000	141,735
240704-53540	ROAD OILS	360,000	360,000	360,000	328,467
240704-53550	ROAD SIGNS	10,000	10,000	10,000	4,955
240704-53560	GAS, OIL, ETC-	200,000	192,000	192,000	146,315
240704-53580	PARTS	100,000	90,000	90,000	62,920
240704-53585	VEHICLE MAINTENANCE	35,000	30,000	30,000	28,200
240704-53590	REPAIR & MAINTENANCE SUPPLIES	0	0	0	15,903
240704-53750	SMALL EQUIPMENT	0	0	0	6,530
Total Supplies	& Materials	1,121,000	1,085,000	985,000	918,562

# GRAYSON COUNTY, TEXAS PRECINCT 4 2024 Proposed Budget

		2024 Proposed	2023 Revised	2023 Original	
Account Number	Account Name	Budget	Budget	Budget	2022 Actual
240704-54000	PROFESSIONAL SERVICES	5,000	5,000	5,000	12,766
240704-54030	TRAINING & EDUCATION	0	0	0	416
240704-54490	MISCELLANEOUS EXPENSE	2,000	2,000	2,000	0
240704-54520	TELEPHONE	8,000	8,000	8,000	6,814
240704-54540	UTILITIES	17,000	15,000	15,000	11,677
240704-54550	REPAIRS & MAINTENANCE	40,000	35,000	35,000	120
240704-54600	EQUIPMENT RENTAL	15,000	15,000	15,000	0
Total Other Ch	arges & Services	87,000	80,000	80,000	31,793
					_
240704-55150	MACHINERY	100,000	100,000	60,000	238,201
240704-55250	VEHICLES	55,000	0	0	0
Total Capital C	Outlay	155,000	100,000	60,000	238,201
					_
240750-56200	DEBT SERVICE PRINCIPAL	144,500	145,000	145,000	163,072
240750-56600	DEBT SERVICE INTEREST	6,600	11,000	11,000	10,139
Total Debt Servi	ice	151,100	156,000	156,000	173,211
Total Expen	ditures	2,791,326	2,638,007	2,498,007	2,346,370
Excess (Deficiency	y) of Revenues over Expenditures	(246,326)	(205,007)	(205,007)	244,053
Beginning Fund B	alance	568,522	773,529	773,529	529,476
Ending Fund Balar	nce	322,196	568,522	568,522	773,529

# GRAYSON COUNTY, TEXAS METROPOLITAN PLANNING ORGANIZATION 2024 Proposed Budget

Account Number	Account Name	2024 Proposed Budget	2023 Revised Budget	2023 Original Budget	2022 Actual
243-43200	FEDERAL REVENUE	191,500	284,986	284,986	236,116
Total Miscellar		191,500	284,986	284,986	236,116
Total Rever	nuae	191,500	284,986	284,986	236,116
Total Revel	iues	171,300	204,700	204,700	230,110
243706-51030	PERSONNEL SALARIES	0	74,400	74,400	72,015
243706-52010	SOCIAL SECURITY TAXES	0	5,355	5,355	5,235
243706-52020	GROUP HEALTH INSURANCE	0	5,940	5,940	5,400
243706-52030	RETIREMENT	0	7,487	7,487	7,383
243706-52031	457 DEFERRED COMP EXPENSE	0	2,232	2,232	1,813
243706-52040	UNEMPLOYMENT INSURANCE	0	145	145	88
243706-52050	WORKERS COMPENSATION	0	167	167	163
Total Personne	ol .	0	95,726	95,726	92,097
243706-53100	OFFICE SUPPLIES	0	600	600	185
243706-53300	OPERATING EXPENSES	8,160	8,160	8,160	8,324
Total Supplies	& Materials	8,160	8,760	8,760	8,509
243706-54000	PROFESSIONAL SERVICES	183,340	165,000	165,000	134,860
243706-54030	TRAINING & EDUCATION	0	15,500	15,500	650
	arges & Services	183,340	180,500	180,500	135,510
Total Exper	nditures	191,500	284,986	284,986	236,116
Excess (Deficienc	y) of Revenues over Expenditures	0	0	0	0
Beginning Fund B	alance	0	0	0	0
Ending Fund Bala	nce	0	0	0	0

Grayson County Employee Activity Fund - To account for funds received from courthouse vending revenues. Funds received are used to support activities directed at improving employee morale, including an annual awards and recognition event.

#### GRAYSON COUNTY, TEXAS EMPLOYEE ACTIVITY FUND 2024 Proposed Budget

Account Number	Account Name	2024 Proposed Budget	2023 Revised Budget	2023 Original Budget	2022 Actual
250-49000	INVESTMENT EARNINGS	0	0	0	10
Total Investme	ent Earnings	0	0	0	10
250-49770	DRINK VENDING COMMISSIONS	1,500	1,500	1,500	1,770
250-49775	SNACK VENDING COMMISSIONS	800	1,000	1,000	586
Total Miscella	neous Revenue	2,300	2,500	2,500	2,356
250-49970	TRANSFER IN/CASH MATCH	6,000	6,000	6,000	5,000
Total Other Fir	nancing Sources	6,000	6,000	6,000	5,000
Total Rever	nues	8,300	8,500	8,500	7,366
250406-53310 250406-53330 Total Supplies	EMPLOYEE BANQUET MISCELLANEOUS EMPLOYEE EXP & Materials	7,000 1,500 8,500	7,000 1,500 8,500	7,000 1,500 8,500	5,899 868 6,767
Total Expen	nditures	8,500	8,500	8,500	6,767
Excess (Deficienc	y) of Revenues over Expenditures	(200)	0	0	599
Beginning Fund B	alance	1,415	1,415	1,415	816
Ending Fund Bala	ince	1,215	1,415	1,415	1,415

<b>Ioliday Lights Fund</b> – begun in 2001 from donations received from private foundations, this fund is used to account perations of the holiday lighting program at Loy Park, in Denison, Texas. Donations are received from park visitors asis, and expenses include utilities, security services, and purchase of new displays.	

#### GRAYSON COUNTY, TEXAS HOLIDAY LIGHTS 2024 Proposed Budget

Account Number	Account Name	2024 Proposed Budget	2023 Revised Budget	2023 Original Budget	2022 Actual
7 iccount i vuinoci	7 CCOURT Value	Budget	Duaget	Budget	2022 / Ictual
253-49000	INVESTMENT EARNINGS	800	800	800	1,924
Total Investment Earnings		800	800	800	1,924
253-49500	SALE OF FIXED ASSETS	0	0	0	0
253-49600	DONATIONS	90,000	110,000	110,000	111,358
Total Miscellaneous Revenue		90,000	110,000	110,000	111,358
Total Revenues		90,800	110,800	110,800	113,282

#### GRAYSON COUNTY, TEXAS HOLIDAY LIGHTS 2024 Proposed Budget

Account Number	Account Name	2024 Proposed Budget	2023 Revised Budget	2023 Original Budget	2022 Actual
			<u> </u>	<u> </u>	-
253660-51030	PERSONNEL SALARIES	37,000	37,000	37,000	28,376
253660-51080	PART-TIME	25,000	25,000	25,000	10,401
253660-52010	SOCIAL SECURITY TAXES	3,000	3,000	3,000	1,411
253660-52020	GROUP HEALTH INSURANCE	1,000	1,000	1,000	819
253660-52030	RETIREMENT	1,000	1,000	1,000	872
253660-52031	457 DEFERRED COMP EXPENSE	500	500	500	426
253660-52040	UNEMPLOYMENT INSURANCE	50	50	50	25
253660-52050	WORKERS COMPENSATION	1,000	1,000	1,000	365
Total Personne	:1	68,550	68,550	68,550	42,695
253660-53300	OPERATING EXPENSES	25,000	25,000	25,000	15,706
Total Supplies	& Materials	25,000	25,000	25,000	15,706
253660-55200	EQUIPMENT	70,000	70,000	70,000	0
Total Capital C	Outlay	70,000	70,000	70,000	0
•	•		·	•	
Total Exper	nditures	163,550	163,550	163,550	58,401
Excess (Deficienc	y) of Revenues over Expenditures	(72,750)	(52,750)	(52,750)	54,881
`	1	· · /	, , ,	, ,	
Beginning Fund B	alance	165,912	218,662	218,662	163,781
Ending Fund Bala	nce	93,162	165,912	165,912	218,662

**Tax Assessor-Collector Special Inventory Tax Fund** – to account for interest earned in the operation of the special inventory function of the Tax Assessor-Collectors office. Tax Code Chapter 23 specifies that: "The collector shall retain any interest generated by the escrow account to defray the cost of administration of the prepayment procedure established by this section. Interest generated by an escrow account created as provided by this section is the sole property of the collector, and that interest may be used by no entity other than the collector. Interest generated by an escrow account may not be used to reduce or otherwise affect the annual appropriation to the collector that would otherwise be made."

### GRAYSON COUNTY, TEXAS TAX ASSESSOR-COLLECTOR SPECIAL INVENTORY TAX 2024 Proposed Budget

Account Number	Account Name	2024 Proposed Budget	2023 Revised Budget	2023 Original Budget	2022 Actual
255-45590	TAX ASSESSOR S-I-T PENALTY	2,000	2,600	1,200	1,022
Total Fees of C	Office	2,000	2,600	1,200	1,022
255-49000	INVESTMENT EARNINGS	200	700	200	241
Total Investme	nt Earnings	200	700	200	241
Total Rever	nues	2,200	3,300	1,400	1,263
255440-53300	OPERATING EXPENDITURES	25,000	5,000	28,000	0
Total Supplies	& Materials	25,000	5,000	28,000	0
Total Exper	nditures	25,000	5,000	28,000	0
Excess (Deficiency) of Revenues over Expenditures		(22,800)	(1,700)	(26,600)	1,263
Beginning Fund B	alance	25,178	26,878	26,878	25,615
Ending Fund Bala	nce	2,378	25,178	278	26,878

Tax Assessor-Collector Special Inventory Tax Penalty Fund – This fund accounts for the \$500 penalty forfeited for taxpayers' failure to file or file timely for special inventory tax reporting. These funds are appropriated only to the collector for operations as needed.	•

#### GRAYSON COUNTY, TEXAS TAX ASSESSOR-COLLECTOR SPECIAL INVENTORY TAX PENALTY 2024 Proposed Budget

Account Number	Account Name	2024 Proposed Budget	2023 Revised Budget	2023 Original Budget	2022 Actual
		6		g	
256-45595	TAX ASSESSOR 23.122 SIT PENALTY	2,000	12,500	3,000	2,750
Total Fees of C	Office	2,000	12,500	3,000	2,750
256-49000	INVESTMENT EARNINGS	40	40	40	60
Total Investme	nt Earnings	40	40	40	60
Total Rever	nues	2,040	12,540	3,040	2,810
256440-53300	OPERATING EXPENDITURES	20,000	0	10,500	0
256440-53750	SMALL EQUIPMENT	0	0	0	0_
Total Supplies	& Materials	20,000	0	10,500	0
Total Exper	nditures	20,000	0	10,500	0
Excess (Deficienc	y) of Revenues over Expenditures	(17,960)	12,540	(7,460)	2,810
Beginning Fund B	alance	20,360	7,820	7,820	5,010
Ending Fund Bala	nce	2,400	20,360	360	7,820

Courthouse Security Fund - created during the year ended September 30, 1993 for the purpose of providing security services in the form of additional security personnel, additional equipment designed to prevent unauthorized entrance to the premises, or equipment designed to detect possession of unlawful weapons on the premises. The revenue for this fund will be derived from fees assessed to individuals convicted of misdemeanor or felony criminal charges in either county or district courts.

## GRAYSON COUNTY, TEXAS COURTHOUSE SECURITY FUND 2024 Proposed Budget

Account Number         Account Name         Budget         Budget         Budget         2022 Actual           265-45305         COUNTY CLERK PROBATE         18,000         16,000         16,000         17,247           265-45315         COUNTY CLERK CIVIL         6,300         6,000         6,000         6,530           265-45320         COUNTY CLERK CRIMINAL         5,500         5,000         5,000         5,182           265-45360         COUNTY CLERK MISCELLANEOUS         34,000         45,000         45,000         44,706           265-45600         DISTRICT CLERK         36,000         22,000         22,000         26,467           265-46000         JUSTICE OF THE PEACE         8,000         9,000         9,000         9,656           Total Fees of Office         107,800         103,000         103,000         109,788           265-49000         INVESTMENT EARNINGS         200         20         20         48           Total Investment Earnings         200         300         300         400           Total Miscellaneous Revenue         200         300         300         400           265-49970         TRANSFER IN/CASH MATCH         45,000         58,575         35,000         11,000 <th></th> <th></th> <th>2024 Proposed</th> <th>2023 Revised</th> <th>2023 Original</th> <th></th>			2024 Proposed	2023 Revised	2023 Original	
265-45315         COUNTY CLERK CIVIL         6,300         6,000         6,000         6,530           265-45320         COUNTY CLERK CRIMINAL         5,500         5,000         5,000         5,182           265-45360         COUNTY CLERK MISCELLANEOUS         34,000         45,000         45,000         44,706           265-45600         DISTRICT CLERK         36,000         22,000         22,000         26,467           265-46000         JUSTICE OF THE PEACE         8,000         9,000         9,000         9,656           Total Fees of Office         107,800         103,000         103,000         109,788           265-49000         INVESTMENT EARNINGS         200         20         20         48           Total Investment Earnings         200         300         300         300         400           265-49950         MISCELLANEOUS REVENUE         200         300         300         400           Total Miscellaneous Revenue         200         300         35,000         35,000         11,000           265-49970         TRANSFER IN/CASH MATCH         45,000         35,000         35,000         11,000           265-49980         CAPITAL LEASE PROCEEDS         0         23,575         0	Account Number	Account Name	Budget	Budget	Budget	2022 Actual
265-45315         COUNTY CLERK CIVIL         6,300         6,000         6,000         6,530           265-45320         COUNTY CLERK CRIMINAL         5,500         5,000         5,000         5,182           265-45360         COUNTY CLERK MISCELLANEOUS         34,000         45,000         45,000         44,706           265-45600         DISTRICT CLERK         36,000         22,000         22,000         26,467           265-46000         JUSTICE OF THE PEACE         8,000         9,000         9,000         9,656           Total Fees of Office         107,800         103,000         103,000         109,788           265-49000         INVESTMENT EARNINGS         200         20         20         48           Total Investment Earnings         200         300         300         300         400           265-49950         MISCELLANEOUS REVENUE         200         300         300         400           Total Miscellaneous Revenue         200         300         35,000         35,000         11,000           265-49970         TRANSFER IN/CASH MATCH         45,000         35,000         35,000         11,000           265-49980         CAPITAL LEASE PROCEEDS         0         23,575         0						
265-45320         COUNTY CLERK CRIMINAL         5,500         5,000         5,000         5,182           265-45360         COUNTY CLERK MISCELLANEOUS         34,000         45,000         45,000         44,706           265-45600         DISTRICT CLERK         36,000         22,000         22,000         26,467           265-46000         JUSTICE OF THE PEACE         8,000         9,000         9,000         9,656           Total Fees of Office         107,800         103,000         103,000         109,788           265-49000         INVESTMENT EARNINGS         200         20         20         48           Total Investment Earnings         200         20         20         48           265-49950         MISCELLANEOUS REVENUE         200         300         300         400           Total Miscellaneous Revenue         200         300         300         400           265-49970         TRANSFER IN/CASH MATCH         45,000         35,000         35,000         11,000           265-49980         CAPITAL LEASE PROCEEDS         0         23,575         0         0           Total Other Financing Sources         45,000         58,575         35,000         11,000	265-45305	COUNTY CLERK PROBATE	18,000	16,000	16,000	17,247
265-45360         COUNTY CLERK MISCELLANEOUS         34,000         45,000         45,000         44,706           265-45600         DISTRICT CLERK         36,000         22,000         22,000         26,467           265-46000         JUSTICE OF THE PEACE         8,000         9,000         9,000         9,656           Total Fees of Office         107,800         103,000         103,000         109,788           265-49000         INVESTMENT EARNINGS         200         20         20         48           Total Investment Earnings         200         20         20         48           265-49950         MISCELLANEOUS REVENUE         200         300         300         400           Total Miscellaneous Revenue         200         300         300         400           265-49970         TRANSFER IN/CASH MATCH         45,000         35,000         35,000         11,000           265-49980         CAPITAL LEASE PROCEEDS         0         23,575         0         0           Total Other Financing Sources         45,000         58,575         35,000         11,000	265-45315	COUNTY CLERK CIVIL	6,300	6,000	6,000	6,530
265-45600         DISTRICT CLERK         36,000         22,000         22,000         26,467           265-46000         JUSTICE OF THE PEACE         8,000         9,000         9,000         9,656           Total Fees of Office         107,800         103,000         103,000         109,788           265-49000         INVESTMENT EARNINGS         200         20         20         48           Total Investment Earnings         200         20         20         48           265-49950         MISCELLANEOUS REVENUE         200         300         300         400           Total Miscellaneous Revenue         200         300         300         400           265-49970         TRANSFER IN/CASH MATCH         45,000         35,000         35,000         11,000           265-49980         CAPITAL LEASE PROCEEDS         0         23,575         0         0           Total Other Financing Sources         45,000         58,575         35,000         11,000	265-45320	COUNTY CLERK CRIMINAL	5,500	5,000	5,000	5,182
265-46000         JUSTICE OF THE PEACE         8,000         9,000         9,000         9,656           Total Fees of Office         107,800         103,000         103,000         109,788           265-49000         INVESTMENT EARNINGS         200         20         20         48           Total Investment Earnings         200         20         20         48           265-49950         MISCELLANEOUS REVENUE         200         300         300         400           Total Miscellaneous Revenue         200         300         300         400           265-49970         TRANSFER IN/CASH MATCH         45,000         35,000         35,000         11,000           265-49980         CAPITAL LEASE PROCEEDS         0         23,575         0         0           Total Other Financing Sources         45,000         58,575         35,000         11,000	265-45360	COUNTY CLERK MISCELLANEOUS	34,000	45,000	45,000	44,706
Total Fees of Office         107,800         103,000         103,000         109,788           265-49000         INVESTMENT EARNINGS         200         20         20         48           Total Investment Earnings         200         20         20         48           265-49950         MISCELLANEOUS REVENUE         200         300         300         400           Total Miscellaneous Revenue         200         300         300         400           265-49970         TRANSFER IN/CASH MATCH         45,000         35,000         35,000         11,000           265-49980         CAPITAL LEASE PROCEEDS         0         23,575         0         0           Total Other Financing Sources         45,000         58,575         35,000         11,000	265-45600	DISTRICT CLERK	36,000	22,000	22,000	26,467
265-49000         INVESTMENT EARNINGS         200         20         20         48           Total Investment Earnings         200         20         20         48           265-49950         MISCELLANEOUS REVENUE         200         300         300         400           Total Miscellaneous Revenue         200         300         300         400           265-49970         TRANSFER IN/CASH MATCH         45,000         35,000         35,000         11,000           265-49980         CAPITAL LEASE PROCEEDS         0         23,575         0         0           Total Other Financing Sources         45,000         58,575         35,000         11,000	265-46000	JUSTICE OF THE PEACE	8,000	9,000	9,000	9,656
Total Investment Earnings         200         20         20         48           265-49950         MISCELLANEOUS REVENUE         200         300         300         400           Total Miscellaneous Revenue         200         300         300         400           265-49970         TRANSFER IN/CASH MATCH         45,000         35,000         35,000         11,000           265-49980         CAPITAL LEASE PROCEEDS         0         23,575         0         0           Total Other Financing Sources         45,000         58,575         35,000         11,000	Total Fees of C	Office	107,800	103,000	103,000	109,788
Total Investment Earnings         200         20         20         48           265-49950         MISCELLANEOUS REVENUE         200         300         300         400           Total Miscellaneous Revenue         200         300         300         400           265-49970         TRANSFER IN/CASH MATCH         45,000         35,000         35,000         11,000           265-49980         CAPITAL LEASE PROCEEDS         0         23,575         0         0           Total Other Financing Sources         45,000         58,575         35,000         11,000						_
265-49950         MISCELLANEOUS REVENUE         200         300         300         400           Total Miscellaneous Revenue         200         300         300         400           265-49970         TRANSFER IN/CASH MATCH         45,000         35,000         35,000         11,000           265-49980         CAPITAL LEASE PROCEEDS         0         23,575         0         0           Total Other Financing Sources         45,000         58,575         35,000         11,000	265-49000	INVESTMENT EARNINGS	200	20	20	48
Total Miscellaneous Revenue         200         300         300         400           265-49970         TRANSFER IN/CASH MATCH         45,000         35,000         35,000         11,000           265-49980         CAPITAL LEASE PROCEEDS         0         23,575         0         0           Total Other Financing Sources         45,000         58,575         35,000         11,000	Total Investme	nt Earnings	200	20	20	48
Total Miscellaneous Revenue         200         300         300         400           265-49970         TRANSFER IN/CASH MATCH         45,000         35,000         35,000         11,000           265-49980         CAPITAL LEASE PROCEEDS         0         23,575         0         0           Total Other Financing Sources         45,000         58,575         35,000         11,000						
265-49970       TRANSFER IN/CASH MATCH       45,000       35,000       35,000       11,000         265-49980       CAPITAL LEASE PROCEEDS       0       23,575       0       0         Total Other Financing Sources       45,000       58,575       35,000       11,000	265-49950	MISCELLANEOUS REVENUE	200	300	300	400
265-49980         CAPITAL LEASE PROCEEDS         0         23,575         0         0           Total Other Financing Sources         45,000         58,575         35,000         11,000	Total Miscella	neous Revenue	200	300	300	400
265-49980         CAPITAL LEASE PROCEEDS         0         23,575         0         0           Total Other Financing Sources         45,000         58,575         35,000         11,000						
Total Other Financing Sources 45,000 58,575 35,000 11,000	265-49970	TRANSFER IN/CASH MATCH	45,000	35,000	35,000	11,000
	265-49980	CAPITAL LEASE PROCEEDS	0	23,575	0	0
Total Revenues 153,200 161,895 138,320 121,236	Total Other Fire	nancing Sources	45,000	58,575	35,000	11,000
Total Revenues 153,200 161,895 138,320 121,236						
	Total Rever	nues	153,200	161,895	138,320	121,236

## GRAYSON COUNTY, TEXAS COURTHOUSE SECURITY FUND 2024 Proposed Budget

		2024 Proposed	2023 Revised	2023 Original	2022
Account Number	Account Name	Budget	Budget	Budget	2022 Actual
265570-53100	OFFICE SUPPLIES	400	200	200	42
265570-53300	OPERATING EXPENSES	3,000	3,000	3,000	40
265570-53590	REPAIR & MAINTENANCE SUPPLIES	3,000	0,000	3,000	4,404
				3,200	
Total Supplies	& Materials	3,400	3,200	3,200	4,486
265570-54000	PROFESSIONAL SERVICES	120,000	126,000	126,000	111,708
265570-54550	REPAIRS & MAINTENANCE	3,000	3,936	7,500	0
	narges & Services	123,000	129,936	133,500	111,708
10001010101	ges et 20111005	120,000	12,,,,,,	100,000	111,700
265570-55200	EQUIPMENT	5,500	23,575	0	0
Total Capital C	Outlay	5,500	23,575	0	0
265750-56200	DEBT SERVICE PRINCIPAL	20,000	3,043	0	0
265750-56600	DEBT SERVICE INTEREST	1,000	521	0	0
Total Debt Serv	rice	21,000	3,564	0	0
Total Exper	nditures	152,900	160,275	136,700	116,194
Excess (Deficienc	y) of Revenues over Expenditures	300	1,620	1,620	5,042
Beginning Fund E	Balance	6,662	5,042	5,042	0
Ending Fund Bala	unce	6,962	6,662	6,662	5,042

<b>Justice Court Building Security Fund</b> - to account for fees collected by the district, county, and justice courts for the purpose of providing security services to county buildings housing a justice court.

## GRAYSON COUNTY, TEXAS JUSTICE COURT SECURITY FUND 2024 Proposed Budget

Account Number	Account Name	2024 Proposed Budget	2023 Revised Budget	2023 Original Budget	2022 Actual
266-46000	JUSTICE OF THE PEACE	3,000	3,000	3,000	3,203
Total Fees of C	Office	3,000	3,000	3,000	3,203
266-49000	INVESTMENT EARNINGS	350	350	350	662
Total Investme	nt Earnings	350	350	350	662
Total Reven	nues	3,350	3,350	3,350	3,865
266570-53300	OPERATING EXPENDITURES	20,000	20,000	20,000	0
Total Supplies	& Materials	20,000	20,000	20,000	0
266570-54550	REPAIR & MAINTENANCE	20,000	20,000	20,000	0
Total Supplies	& Materials	20,000	20,000	20,000	0
Total Exper	aditures	40,000	40,000	40,000	0
Excess (Deficienc	y) of Revenues over Expenditures	(36,650)	(36,650)	(36,650)	3,865
Beginning Fund B	alance	38,092	74,742	74,742	70,877
Ending Fund Bala	nce	1,442	38,092	38,092	74,742

<b>Justice Court Technology Fund</b> – to account for the receipt of fees of office the enhancement of technology and computer services in the justice courts September 1, 2001.	ce collected by the Justices of the Peace, which are restricted s. The fee was created by the 77 <sup>th</sup> Legislature, effective

# GRAYSON COUNTY, TEXAS JUSTICE COURT TECHNOLOGY FUND 2024 Proposed Budget

		2024 Proposed	2023 Revised	2023 Original	
Account Number	Account Name	Budget	Budget	Budget	2022 Actual
					_
270-46040	JP1 CRIMINAL TECHNOLOGY	4,200	4,200	4,200	4,651
270-46045	JP2 CRIMINAL TECHNOLOGY	2,700	2,700	2,700	2,938
270-46050	JP3 CRIMINAL TECHNOLOGY	1,500	1,500	1,500	1,678
270-46055	JP4 CRIMINAL TECHNOLOGY	1,400	1,400	1,400	1,410
Total Fees of C	Office	9,800	9,800	9,800	10,677
270-49000	INVESTMENT EARNINGS	50	50	50	88
Total Investme	ent Earnings	50	50	50	88
		-			
Total Rever	nues	9,850	9,850	9,850	10,765

## GRAYSON COUNTY, TEXAS JUSTICE COURT TECHNOLOGY FUND 2024 Proposed Budget

#### DEPT 511: JUSTICE OF THE PEACE #1

		2024 Proposed	2023 Revised	2023 Original	
Account Number	Account Name	Budget	Budget	Budget	2022 Actual
270511-53300	JP1 TECHNOLOGY	3,500	3,500	3,500	3,299
Total Supplies &	& Materials	3,500	3,500	3,500	3,299
Total JP #1 F	Expenditures	3,500	3,500	3,500	3,299
DEPT 512: JUSTIC	CE OF THE PEACE #2				
		2024 Proposed	2023 Revised	2023 Original	
Account Number	Account Name	Budget	Budget	Budget	2022 Actual
270512-53300	JP2 TECHNOLOGY	3,500	3,500	3,500	3,299
Total Supplies &	& Materials	3,500	3,500	3,500	3,299
Total JP #2 E	Expenditures	3,500	3,500	3,500	3,299

### GRAYSON COUNTY, TEXAS JUSTICE COURT TECHNOLOGY FUND 2024 Proposed Budget

#### DEPT 513: JUSTICE OF THE PEACE #3

Account Number	Account Name	2024 Proposed Budget	2023 Revised Budget	2023 Original Budget	2022 Actual
270513-53300 JP3 T	TECHNOLOGY	3,500	3,500	3,500	3,299
Total Supplies & Mat	erials	3,500	3,500	3,500	3,299
Total JP #3 Expen	ditures	3,500	3,500	3,500	3,299
DEPT 514: JUSTICE OF	F THE PEACE #4	2024 P	2022 D : 1	2022 0 : : 1	
Account Number	Account Name	2024 Proposed Budget	2023 Revised Budget	2023 Original Budget	2022 Actual
270514-53300 JP4 T	TECHNOLOGY	3,500	3,500	3,500	3,299
Total Supplies & Mat	erials	3,500	3,500	3,500	3,299
Total JP #4 Expen	ditures	3,500	3,500	3,500	3,299
Total Expenditures	3	14,000	14,000	14,000	13,196
Excess (Deficiency) of R	evenues over Expenditures	(4,150)	(4,150)	(4,150)	(2,431)
Beginning Fund Balance		5,045	9,195	9,195	11,626
Ending Fund Balance		895	5,045	5,045	9,195

<b>Sounty and District Court Technology Fund</b> – to account for the receipt of fees of office collected by the County and District are restricted to the purchase and maintenance of technological enhancements, and continuing education for county coututory county court, or district court judges and clerks regarding technological enhancements for those courts. This fee was ablished by the 81st Legislature, effective September 1, 2009.	ırt,

#### GRAYSON COUNTY, TEXAS COUNTY AND DISTRICT COURT TECHNOLOGY FUND 2024 Proposed Budget

Account Number	Account Name	2024 Proposed Budget	2023 Revised Budget	2023 Original Budget	2022 Actual
Tiecount Tramoer	Trecount T turne	Buager	Buaget	Buager	2022 1101441
271-45357	COUNTY COURT TECHNOLOGY	2,000	2,000	2,000	2,152
271-45657	DISTRICT COURT TECHNOLOGY	2,500	2,500	2,500	2,444
Total Fees of C	Office	4,500	4,500	4,500	4,596
271-49000	INVESTMENT EARNINGS	50	50	50	129
Total Investme	nt Earnings	50	50	50	129
Total Reven	nues	4,550	4,550	4,550	4,725

#### GRAYSON COUNTY, TEXAS COUNTY AND DISTRICT COURT TECHNOLOGY FUND 2024 Proposed Budget

DEPT 403:	COUNTY	COURTS

DEPT 403: COUL	NI I COURIS				
		2024 Proposed	2023 Revised	2023 Original	
Account Number	Account Name	Budget	Budget	Budget	2022 Actual
271403-53300	COUNTY COURT TECH EXPENSES	3,000	2,500	2,500	3,400
Total Supplies	& Materials	3,000	2,500	2,500	3,400
Total Coun	ty Court Expenditures	3,000	2,500	2,500	3,400
DEPT 530: DIST	DICT COURTS				
DEFT 550. DIST	RICI COURTS	2024 Proposed	2023 Revised	2023 Original	
Account Number	Account Name	Budget	Budget	Budget	2022 Actual
Account Tumber	Account Name	Budget	Duaget	Daaget	2022 / Ictual
271530-53300	DISTRICT COURT TECH EXPENSES	4,000	3,500	3,500	2,250
Total Supplies	& Materials	4,000	3,500	3,500	2,250
Total Distri	ct Court Expenditures	4,000	3,500	3,500	2,250
	1		<u> </u>	,	,
Total Exper	nditures	7,000	6,000	6,000	5,650
Excess (Deficienc	y) of Revenues over Expenditures	(2,450)	(1,450)	(1,450)	(925)
Beginning Fund B	Balance	11,209	12,659	12,659	13,584
Ending Fund Bala	unce	8,759	11,209	11,209	12,659

Help America Vote Act (HAVA) Fund - The federal government was instrumental machines for handling elections. By contract, any revenue derived for the rental of el Since revenues in this fund have been from rental of election equipment and not the combined with fund 273 Election Services in fiscal 2023.	lection equipment must be separately maintained.

## GRAYSON COUNTY, TEXAS HELP AMERICA VOTE ACT (HAVA) FUND 2024 Proposed Budget

Account Number	Account Name	2024 Proposed Budget	2023 Revised Budget	2023 Original Budget	2022 Actual
272-49520 Total Intergover	ELECTION REIMBURSEMENTS	0	0	0	0
Total Intergover			0	0	
272-49000 Total Investme	INVESTMENT EARNINGS	0	0	0	381 381
	Ç				
Total Rever	nues	0	0	0	381
272460-53750	SMALL EQUIPMENT	0	0	0	5,000
Total Supplies		0	0	0	5,000
272460-54030	TRAINING & EDUCATION	0	0	0	4,675
Total Other Ch	arges & Services	0	0	0	4,675
272800-57000	TRANSFER TO OTHER FUNDS	0	40,339	44,633	0
Total Other Ch	arges & Services	0	40,339	44,633	0
Total Exper	ditures	0	40,339	44,633	9,675
Excess (Deficienc	y) of Revenues over Expenditures	0	(40,339)	(44,633)	(9,294)
Beginning Fund B	alance	0	40,339	40,339	49,633
Ending Fund Bala	nce	0	0	(4,294)	40,339

<b>Election Services Contract Fund</b> - The Texas Election Code requires that fees earned for the purposes of administering elections for political parties or other public entities be accounted for separately. The funds can be used to reimburse the County for costs incurred in administering these elections and to defray expenses of the county election officer's office in connection with election-related duties. The secretary of state prescribes regulations for the use of any surplus in this fund.

#### GRAYSON COUNTY, TEXAS ELECTION SERVICES CONTRACT FUND 2024 Proposed Budget

Account Number	Account Name	2024 Proposed Budget	2023 Revised Budget	2023 Original Budget	2022 Actual
273-42030	ELECTION CONTRACT ADMIN	9,000	6,000	6,000	9,959
273-49520	ELECTION EQUIPMENT USAGE	18,000	2,000	2,000	11,850
Total Intergover	rnmental	27,000	8,000	8,000	21,809
273-49970	TRANSFER IN/CASH MATCH	0	40,339	44,633	0
Total Other Fir	nancing Sources	0	40,339	44,633	0
Total Rever	nues	27,000	48,339	52,633	21,809
273460-53750	SMALL EQUIPMENT	5,000	5,000	5,000	0
Total Supplies	& Materials	5,000	5,000	5,000	0
273460-54320	ELECTIONS	30,000	15,000	15,000	2,689
273460-54550	REPAIRS & MAINTENANCE	30,000	30,000	30,000	0
Total Other Ch	arges & Services	60,000	45,000	45,000	2,689
Total Exper	nditures	65,000	50,000	50,000	2,689
Excess (Deficienc	y) of Revenues over Expenditures	(38,000)	(1,661)	2,633	19,120
Beginning Fund B	alance	61,677	63,338	63,338	44,218
Ending Fund Bala	nce	23,677	61,677	65,971	63,338

County Clerk Records Management and Preservation Fund - created during the fiscal year ended September 30, 1991 to collect funds to provide for the means to preserve official County Clerk documents in a more effective and efficient manner. The revenue finis fund is derived from fees charged by the County Clerk for data preservation.	

#### GRAYSON COUNTY, TEXAS COUNTY CLERK RECORDS MANAGEMENT FUND 2024 Proposed Budget

A A NT In	A	2024 Proposed	2023 Revised	2023 Original	2022 A1
Account Number	Account Name	Budget	Budget	Budget	2022 Actual
275-45320	COUNTY CLERK CRIMINAL	100	100	100	74
275-45370	COUNTY CLERK PRESERVATION FEE	352,000	352,000	352,000	444,910
Total Fees of C	Office	352,100	352,100	352,100	444,984
275-49000	INVESTMENT EARNINGS	5,000	2,000	2,000	9,474
Total Investme	nt Earnings	5,000	2,000	2,000	9,474
Total Rever	nues	357,100	354,100	354,100	454,458

#### GRAYSON COUNTY, TEXAS COUNTY CLERK RECORDS MANAGEMENT FUND 2024 Proposed Budget

		2024 Proposed	2023 Revised	2023 Original	
Account Number	Account Name	Budget	Budget	Budget	2022 Actual
275403-51030	PERSONNEL SALARIES	155,415	147,278	147,278	65,505
275403-52010	SOCIAL SECURITY TAXES	11,639	10,963	10,963	4,815
275403-52020	GROUP HEALTH INSURANCE	41,400	35,640	35,640	18,810
275403-52030	RETIREMENT	14,500	13,741	13,741	6,383
275403-52040	UNEMPLOYMENT COMPENSATION	249	306	306	113
275403-52050	WORKERS COMPENSATION	74	249	249	114
Total Personne	I	223,277	208,177	208,177	95,740
275403-53100	OFFICE SUPPLIES	6,000	0	0	0
275403-53200	POSTAGE	4,800	0	0	0
275403-53300	OPERATING EXPENDITURES	6,000	0	0	0
275403-53750	SMALL EQUIPMENT	10,000	10,000	10,000	0
<b>Total Supplies</b>	& Materials	26,800	10,000	10,000	0
275403-54030	TRAINING & EDUCATION	4,500	0	0	0
275403-54200	PRINTING	12,500	0	0	0
275403-54230	PRESERVATION EXPENSE	144,000	200,000	200,000	120,458
275403-54600	EQUIPMENT RENTAL	100	0	0	0
Total Other Ch	arges & Services	161,100	200,000	200,000	120,458
275403-55200	EQUIPMENT	20,000	29,450	25,000	45,550
Total Capital C		20,000	29,450	25,000	45,550
•	•				,
275403-56250	LEASE PRINCIPAL EXPENSE	6,300	0	0	0
275403-56650	LEASE INTEREST EXPENSE	100	0	0	0
Total Debt Serv	vice	6,400	0	0	0
Total Expen	ditures	437,577	447,627	443,177	261,748
Excess (Deficiency	y) of Revenues over Expenditures	(80,477)	(93,527)	(89,077)	192,710
Beginning Fund B	alance	987,390	1,080,917	1,080,917	888,207
Ending Fund Balar	nce	906,913	987,390	991,840	1,080,917

ounty Clerk Records Archive Fund - created by the 78 <sup>th</sup> Legislature of 2003, this fund is used to collect funds to provide for the eans to preserve and restore official County Clerk documents. Fund will be consolidated with fund 275 County Clerk Records
anagement in fiscal 2023.

#### GRAYSON COUNTY, TEXAS COUNTY CLERK RECORDS RECORDS ARCHIVE FUND 2024 Proposed Budget

Account Number	Account Name	2024 Proposed Budget	2023 Revised Budget	2023 Original Budget	2022 Actual
	OUNTY CLERK PRESERVATION FEE	17,000	17,000	0	20,980
Total Fees of Office	ce	17,000	17,000	0	20,980
276-49000 IN	NVESTMENT EARNINGS	1,000	4,697	0	2,355
Total Investment E	Earnings	1,000	4,697	0	2,355
Total Revenues	· ·	18,000	21,697	0	23,335
276403-54230 PI	RESERVATION EXPENSE	40,000	21,697	0	40,359
Total Other Charge	es & Services	40,000	21,697	0	40,359
Total Expenditu	ures	40,000	21,697	0	40,359
Excess (Deficiency) o	of Revenues over Expenditures	(22,000)	0	0	(17,024)
Beginning Fund Balance		231,128	231,128	231,128	248,152
Ending Fund Balance		209,128	231,128	231,128	231,128

County Clerk Vital Statistics Records Preservation Fund - created by the 78 <sup>th</sup> Legislature of 2003, this fund is used to collect funds o provide for the means to preserve vital statistics records maintained by the registrar, including birth, death, fetal death, marriage, livorce, and annulment records.

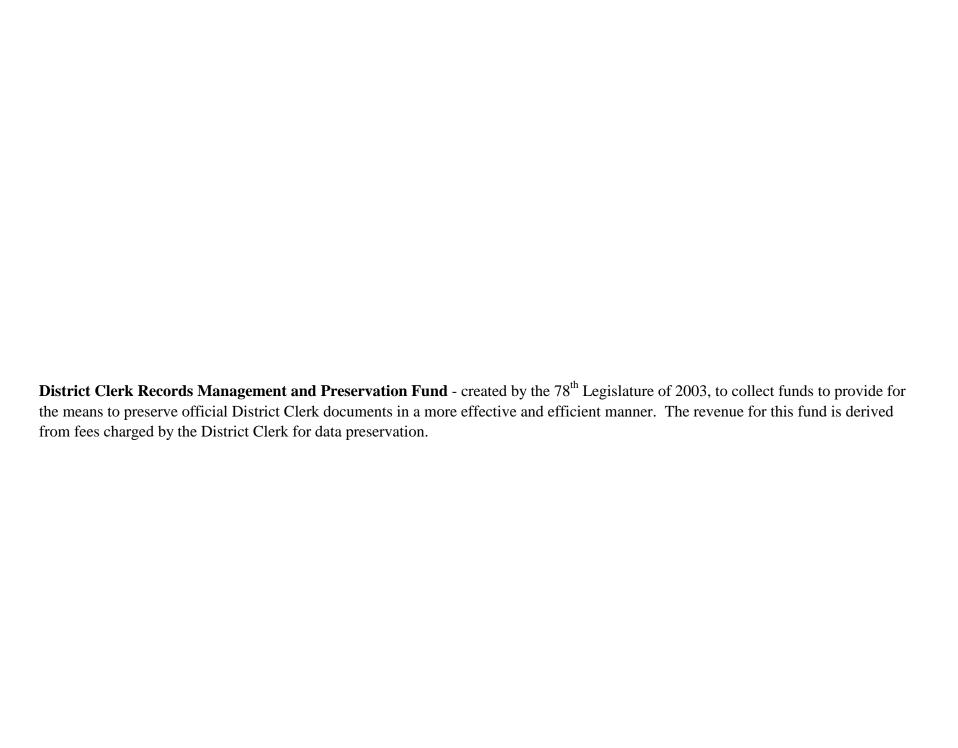
## GRAYSON COUNTY, TEXAS COUNTY CLERK VITAL STATISTICS FUND 2024 Proposed Budget

Account Number	Account Name	2024 Proposed Budget	2023 Revised Budget	2023 Original Budget	2022 Actual
277-45370 Total Fees of 0	COUNTY CLERK PRESERVATION FEE	9,000 9,000	9,000 9,000	9,000 9,000	9,784 9,784
277-49000 Total Investme	INVESTMENT EARNINGS	200 200	200	200	369 369
Total Rever	<u> </u>	9,200	9,200	9,200	10,153
277403-54030 277403-54230 Total Other Ch	TRAINING & EDUCATION PRESERVATION EXPENSE parges & Services	3,000 15,000 18,000	3,000 20,000 23,000	3,000 20,000 23,000	0 0
Total Exper		18,000	23,000	23,000	0
Excess (De	ficiency) of Revenues over Expenditures	(8,800)	(13,800)	(13,800)	10,153
Beginning Fund B	alance	30,562	44,362	44,362	34,209
Ending Fund Balance		21,762	30,562	30,562	44,362

District Clerk Records Archive Fund - creameans to preserve and restore official District	2009, this fund is used to co	ollect funds to provide for the

#### GRAYSON COUNTY, TEXAS DISTRICT CLERK RECORDS RECORDS ARCHIVE FUND 2024 Proposed Budget

Account Number	Account Name	2024 Proposed Budget	2023 Revised Budget	2023 Original Budget	2022 Actual
278-46560	DISTRICT CLERK PRESERVATION FEE	1,500	1,526	1,000	6,340
Total Fees of C	Office	1,500	1,526	1,000	6,340
278-49000	INVESTMENT EARNINGS	50	154	0	251
Total Investmen	nt Earnings	50	154	0	251
Total Reven	nues	1,550	1,680	1,000	6,591
278530-54230	PRESERVATION EXPENSE	8,500	8,568	20,000	14,796
Total Other Ch	arges & Services	8,500	8,568	20,000	14,796
Total Expen	aditures =	8,500	8,568	20,000	14,796
Excess (Deficiency	y) of Revenues over Expenditures	(6,950)	(6,888)	(19,000)	(8,205)
Beginning Fund B	alance _	7,254	14,142	14,142	22,347
Ending Fund Balance		304	7,254	(4,858)	14,142



## GRAYSON COUNTY, TEXAS DISTRICT CLERK RECORDS MANAGEMENT FUND 2024 Proposed Budget

		2024 Proposed	2023 Revised	2023 Original	
Account Number	Account Name	Budget	Budget	Budget	2022 Actual
279-45605	DISTRICT CLERK CRIMINAL	500	500	500	535
279-45665	DISTRICT CLERK PASSPORT FEE	42,000	55,000	35,000	39,270
279-46560	DIST. CLERK PRESERVATION FEE	40,000	25,000	25,000	35,125
Total Fees of C	Office	82,500	80,500	60,500	74,930
279-49000	INVESTMENT EARNINGS	500	300	300	747
Total Investme	nt Earnings	500	300	300	747
279-49970	TRANSFER IN/CASH MATCH	0	0	0	0
Total Other Fir	nancing Sources	0	0	0	0
Total Reven	nues	83,000	80,800	60,800	75,677

## GRAYSON COUNTY, TEXAS DISTRICT CLERK RECORDS MANAGEMENT FUND 2024 Proposed Budget

Account Number	Account Name	2024 Proposed Budget	2023 Revised Budget	2023 Original Budget	2022 Actual
250520 51020	DED CONDUCT OUT A DIEG	•	•	•	0
279530-51030	PERSONNEL SALARIES	9,000	12,000	12,000	0
279530-51080	PART-TIME	1,000	0	0	0
279530-52010	SOCIAL SECURITY TAXES	755	1,000	1,000	0
279530-52020	GROUP HEALTH INSURANCE	2,368	1 200	1 200	0
279530-52030	RETIREMENT	950	1,200	1,200	0
279530-52031	457 DEFERRED COMPENSATION	196	0	0	0
279530-52040	UNEMPLOYMENT COMPENSATION	20	0	0	0
279530-52050	WORKERS COMPENSATION	9	0	0	0
Total Personne	I	14,298	14,200	14,200	0
279530-53300	OPERATING EXPENDITURES	800	0	0	0
Total Supplies		800	0	0	0
Total Supplies	& Materials		0	0	
279530-54230	PRESERVATION EXPENSE	100,000	45,518	45,000	37,483
279530-54520	TELEPHONE	500	500	500	229
Total Other Ch	arges & Services	100,500	46,018	45,500	37,712
279530-55200	EQUIPMENT	0	20,000	0	0
	arges & Services	0	20,000	0	0
10001 0000	g.s & 2211100s		20,000		<u> </u>
Total Exper	ditures	115,598	80,218	59,700	37,712
Excess (Deficienc	y) of Revenues over Expenditures	(32,598)	582	1,100	37,965
Beginning Fund B	alance	77,171	76,589	76,589	38,624
Ending Fund Bala	nce	44,573	77,171	77,689	76,589

Records Management and Preservation Funds - created during the fiscal year ended September 30, 1991 to collect funds to provide
For the means to preserve official County records in a more effective and efficient manner. The revenue for this fund is derived from fees charged by the County and District Clerks for data preservation and storage.

#### GRAYSON COUNTY, TEXAS COUNTY RECORDS MANAGEMENT FUND 2024 Proposed Budget

		2024 Proposed	2023 Revised	2023 Original	
Account Number	Account Name	Budget	Budget	Budget	2022 Actual
280-45305	COUNTY CLERK PROBATE	0	0	0	1,405
280-45315	COUNTY CLERK CIVIL	0	0	0	510
280-45320	COUNTY CLERK CRIMINAL	13,000	13,000	13,000	13,421
280-45600	DISTRICT CLERK	17,000	20,000	20,000	19,180
Total Fees of Office		30,000	33,000	33,000	34,516
280-49000	INVESTMENT EARNINGS	100	100	100	164
Total Investme	nt Earnings	100	100	100	164
Total Reven	nues	30,100	33,100	33,100	34,680

### GRAYSON COUNTY, TEXAS COUNTY RECORDS MANAGEMENT FUND 2024 Proposed Budget

Account Number	Account Name	2024 Proposed Budget	2023 Revised Budget	2023 Original Budget	2022 Actual
280401-51080	PART-TIME SALARIES	20,000	20,000	20,000	0
Total Personne		20,000	20,000	20,000	0
280401-53300	OPERATING EXPENDITURES	10,000	10,000	10,000	7,393
Total Supplies	& Materials	10,000	10,000	10,000	7,393
280401-54230	PRESERVATION EXPENSE	10,000	10,000	10,000	60,896
280401-54540	UTILITIES	0	0	0	2,687
Total Other Ch	arges & Services	10,000	10,000	10,000	63,583
Total Exper	nditures	40,000	40,000	40,000	70,976
Excess (Deficienc	y) of Revenues over Expenditures	(9,900)	(6,900)	(6,900)	(36,296)
Beginning Fund Balance		12,975	19,875	19,875	56,171
Ending Fund Balance		3,075	12,975	12,975	19,875

Court Record Preservation Fund - created by the 81st Legislature of 2009, this fund is used to record revenues from a filing fee in civil cases in county and district courts. The fund is to be used for record preservation for the courts in the county.	

## GRAYSON COUNTY, TEXAS COURT RECORD PRESERVATION FUND 2024 Proposed Budget

Account Number	Account Name	2024 Proposed Budget	2023 Revised Budget	2023 Original Budget	2022 Actual
281-45315 281-45620 Total Fees of 0	COUNTY CLERK CIVIL DISTRICT CLERK CIVIL Office	0 1,500 1,500	100 2,400 2,500	100 2,400 2,500	3,730 5,580 9,310
281-49000 Total Investme	INVESTMENT EARNINGS ent Earnings	100 100	100 100	100 100	1,585 1,585
Total Rever	nues	1,600	2,600	2,600	10,895
281401-54230 281403-54230 281530-54230 Total Other Ch	COMM CRT PRESERVATION EXPENSE CO CLK PRESERVATION EXPENSE DIST CLERK PRESERVATION EXPENSE narges & Services	0 20,000 1,500 21,500 21,500	0 50,000 20,000 70,000	0 70,000 20,000 90,000	30,603 0 0 30,603 30,603
Excess (Deficience Beginning Fund B	ey) of Revenues over Expenditures	(19,900) 87,319	(67,400) 154,719	(87,400) 154,719	(19,708) 174,427
Ending Fund Bala	unce	67,419	87,319	67,319	154,719

HAVA Security Grant Fund - To account for funds spent and received for the HAVA (Help America V	ote Act) Security Grant.

#### GRAYSON COUNTY, TEXAS HAVA SECURITY GRANT 2024 Proposed Budget

Account Number	Account Name	2024 Proposed Budget	2023 Revised Budget	2023 Original Budget	2022 Actual
283-49000	INVESTMENT EARNINGS	0	0	0	171
Total Investme	ent Earnings	0	0	0	171
Total Rever	nues	0	0	0	171
283460-53750 Total Supplies	SMALL EQUIPMENT & Materials	0	0	0	18,509 18,509
283460-54550 Total Other Ch	REPAIRS & MAINTENANCE narges & Services	0	0	3,000 3,000	0
Total Exper		0	0	3,000	18,509
Excess (Deficienc	y) of Revenues over Expenditures	0	0	(3,000)	(18,338)
Beginning Fund B	Balance	0	0	0	18,338
Ending Fund Bala	nnce	0	0	(3,000)	0

Payson County Historical Commission Fund - to account for receipts received from Grayson County and other dependitures are for historical activities in Grayson County. Historical markers are the prime activities.	onations.

#### GRAYSON COUNTY, TEXAS HISTORICAL COMMISSION 2024 Proposed Budget

Account Number	Account Name	2024 Proposed Budget	2023 Revised Budget	2023 Original Budget	2022 Actual
285-49000	INVESTMENT EARNINGS	50	50	50	98
Total Investment	Earnings	50	50	50	98
Total Revenu	es	50	50	50	98
285662-53300	OPERATING EXPENSES	500	500	500	0_
Total Supplies &	Materials	500	500	500	0
285662-54490	MISCELLANEOUS EXPENSE	4,500	4,500	4,500	0
Total Other Char	ges & Services	4,500	4,500	4,500	0
Total Expend	itures	5,000	5,000	5,000	0
Excess (Deficiency)	of Revenues over Expenditures	(4,950)	(4,950)	(4,950)	98
Beginning Fund Balance		6,002	10,952	10,952	10,854
Ending Fund Balance		1,052	6,002	6,002	10,952

Charge County Ductactive Convices for Families and Children, to account for precede received from state contracts. County	
Grayson County Protective Services for Families and Children - to account for proceeds received from state contracts, County funds and other collections that are designated for this program, which provides substitute care and other child care expenses for abused or neglected children.	

# GRAYSON COUNTY, TEXAS CHILD PROTECTIVE SERVICES 2024 Proposed Budget

Account Number	Account Name	2024 Proposed Budget	2023 Revised Budget	2023 Original Budget	2022 Actual
290-49970	TRANSFER IN/CASH MATCH	6,500	6,500	6,500	0
	nancing Sources	6,500	6,500	6,500	0
Total Reven	nues	6,500	6,500	6,500	0
290547-53700 Total Supplies	CLOTHING & CHILDREN'S EXPENSES	6,500 6,500	6,500 6,500	6,500 6,500	0
Total Expen		6,500	6,500	6,500	0
•	y) of Revenues over Expenditures	0	0	0	0
Beginning Fund B	alance	0	0	0	0
Ending Fund Balance		0	0	0	0

ourt Reporter Service Fund - to assist in the payment of court reporter related services, that may include maintaining an adequate imber of court reports to provide services to the courts, obtaining court reporter transcript services, purchasing court reporter uipment, or providing any other service related to the functions of a court reporter.

# GRAYSON COUNTY, TEXAS COURT REPORTER SERVICE FUND 2024 Proposed Budget

Account Number	Account Name	2024 Proposed Budget	2023 Revised Budget	2023 Original Budget	2022 Actual
295-45325 295-45610 Total Fees of C	COURT REPORTER/STENO COURT REPORTER/STENO Office	30,000 30,000 60,000	28,000 24,000 52,000	28,000 24,000 52,000	30,411 27,490 57,901
Total Rever	nues	60,000	52,000	52,000	57,901
295506-54270 Total Other Ch	OTHER COURT COSTS parges & Services	60,000 60,000	52,000 52,000	52,000 52,000	57,901 57,901
Total Exper	nditures	60,000	52,000	52,000	57,901
Excess (Deficiency) of Revenues over Expenditures		0	0	0	0
Beginning Fund Balance		0	0	0	0
Ending Fund Balance		0	0	0	0

<b>Language Access Fund</b> - to account for civil fees statutorily required to be collected to assist with payment of interpreter services needed in Grayson County judicial system.

#### GRAYSON COUNTY, TEXAS LANGUAGE ACCESS FUND 2024 Proposed Budget

Account Number	Account Name	2024 Proposed Budget	2023 Revised Budget	2023 Original Budget	2022 Actual
	LANGUAGE ACCESS FEES	15,000	15,000	15,000	11,733
Total Fees of Of	fice	15,000	15,000	15,000	11,733
Total Revenu	es	15,000	15,000	15,000	11,733
297505-54247 Total Other Cha	INTERPRETERS	15,000 15,000	15,000 15,000	15,000 15,000	11,733 11,733
Total Other Cha	iges & Services	13,000	13,000	13,000	11,733
Total Expend	litures	15,000	15,000	15,000	11,733
Excess (Deficiency) of Revenues over Expenditures		0	0	0	0
Beginning Fund Ba	lance	0	0	0	0
Ending Fund Balance		0	0	0	0

Facility Fee Fund - to account for civil fees statutorily refacilities.	required to be collected to a	assist with care and maintenanc	e of Grayson County

## GRAYSON COUNTY, TEXAS FACILITY FEE FUND 2024 Proposed Budget

Account Number	Account Name	2024 Proposed Budget	2023 Revised Budget	2023 Original Budget	2022 Actual
298-45400 FAC	CILITY FUND FEES	50,000	50,000	50,000	40,380
Total Fees of Office		50,000	50,000	50,000	40,380
Total Revenues		50,000	50,000	50,000	40,380
	RATING EXPENSES	25,000	25,000	25,000	0
Total Supplies & Ma	terials	25,000	25,000	25,000	0
298450-54550 REP	AIRS & MAINTENANCE	25,000	25,000	25,000	0
Total Other Charges	& Services	25,000	25,000	25,000	0
Total Expenditure	s	50,000	50,000	50,000	0
Excess (Deficiency) of I	Revenues over Expenditures	0	0	0	40,380
Beginning Fund Balance	•	40,380	40,380	40,380	0
Ending Fund Balance		40,380	40,380	40,380	40,380

<b>Drug Court Fee Fund</b> - created by the 78th Legislature of 2007, to collect fees pursuant to convictions in the county and district courts; the funds are to be used exclusively for the development and maintenance of drug court programs operated within the county.	

# GRAYSON COUNTY, TEXAS DRUG COURT FEE FUND 2024 Proposed Budget

Account Number	Account Name	2024 Proposed Budget	2023 Revised Budget	2023 Original Budget	2022 Actual
		<u> </u>	<u> </u>	<u> </u>	
300-45353	COUNTY CLERK DRUG COURT FEE	100	100	100	185
300-45653	DISTRICT CLERK DRUG COURT FEE	1,000	1,800	1,800	2,002
Total Fees of Of	ffice	1,100	1,900	1,900	2,187
300-49000	INVESTMENT EARNINGS	500	500	500	1,131
Total Investme	nt Earnings	500	500	500	1,131
300-49970	TRANSFER IN/CASH MATCH	14,000	14,000	14,000	13,076
Total Other Fir	nancing Sources	14,000	14,000	14,000	13,076
Total Reven	nues	15,600	16,400	16,400	16,394
300585-53300	OPERATING EXPENSES	80,000	80,000	80,000	13,039
Total Supplies	& Materials	80,000	80,000	80,000	13,039
Total Exper	aditures	80,000	80,000	80,000	13,039
					_
Excess (Deficienc	y) of Revenues over Expenditures	(64,400)	(63,600)	(63,600)	3,355
Beginning Fund Balance		73,145	136,745	136,745	133,390
Ending Fund Dala	naa	0715	72 145	72 145	126745
Ending Fund Bala	nce	8,745	73,145	73,145	136,745

Veterans Court Fund - This fund accounts for receipts for the Veterans Treatment Court Progra under Government Code 124. Receipts consist of program participant fees and donations.	m established

# GRAYSON COUNTY, TEXAS VETERANS COURT FUND 2024 Proposed Budget

Account Number	Account Name	2024 Proposed Budget	2023 Revised Budget	2023 Original Budget	2022 Actual
				J	
302-49000	INVESTMENT EARNINGS	100	100	100	236
Total Investme		100	100	100	236
					_
302-49600	DONATIONS	1,000	2,000	2,000	4,630
302-49660	PROGRAM PARTICIPANT PAYMENTS	1,000	500	500	480
Total Miscellan	eous	2,000	2,500	2,500	5,110
302-49970	TRANSFER IN/CASH MATCH	4,500	4,500	4,500	5,564
Total Other Fir	nancing Sources	4,500	4,500	4,500	5,564
Total Revenues		6,600	7,100	7,100	10,910
100011000			7,100	7,100	10,210
302585-53300	OPERATING EXPENSES	10,000	10,000	10,000	1,898
Total Supplies	& Materials	10,000	10,000	10,000	1,898
			10.000		
Total Exper	nditures	10,000	10,000	10,000	1,898
Evenes (Definions	y) of Davianuas avan Evmanditums	(2.400)	(2,000)	(2,000)	0.012
Excess (Delicienc	y) of Revenues over Expenditures	(3,400)	(2,900)	(2,900)	9,012
Beginning Fund Balance		31,106	34,006	34,006	24,994
Ending Fund Balance		27,706	31,106	31,106	34,006

CSCD Pand Supervision Fund. This fund is used to account for revenue poid by defendants in access prior to court begrings. Focs or
CSCD Bond Supervision Fund - This fund is used to account for revenue paid by defendants in cases prior to court hearings. Fees are collected by the Community Supervision and Corrections Department. These fees are used to operate the program of monitoring defendants who have been charged, but whose cases are not yet adjudicated.

## GRAYSON COUNTY, TEXAS CSCD BOND SUPERVISION FUND 2024 Proposed Budget

Account Number	Account Name	2024 Proposed Budget	2023 Revised Budget	2023 Original Budget	2022 Actual
304-49650	BOND SUPERVISION FEES	184,933	141,816	141,816	140,461
Total Fees of Of	ffice	184,933	141,816	141,816	140,461
304-49000	INVESTMENT EARNINGS	1,000	1,000	1,000	2,137
Total Investme		1,000	1,000	1,000	2,137
304-49950	MISCELLANEOUS REVENUE	0	0	0	450
Total Miscellane		0	0	0	450
Total Reven	nues	185,933	142,816	142,816	143,048
304585-51030	PERSONNEL SALARIES	101,275	74,987	74,987	72,792
304585-52010	SOCIAL SECURITY TAXES	7,435	5,676	5,676	5,376
304585-52020	GROUP HEALTH INSURANCE	18,000	15,000	15,000	16,432
304585-52030	RETIREMENT	9,067	6,996	6,996	7,111
304585-52040	UNEMPLOYMENT INSURANCE	156	157	157	121
Total Personne	1	135,933	102,816	102,816	101,832
304585-53300	OPERATING EXPENSES	35,000	33,007	25,000	13,207
Total Supplies	& Materials	35,000	33,007	25,000	13,207
304585-54340	CONTRACT SERVICES	15,000	15,000	15,000	0
Total Other Ch	arges & Services	15,000	15,000	15,000	0
Total Exper	aditures	185,933	150,823	142,816	115,039
Excess (Deficienc	y) of Revenues over Expenditures	0	(8,007)	0	28,009
Beginning Fund B	alance	241,416	249,423	249,423	221,414
Ending Fund Bala	nce	241,416	241,416	249,423	249,423

Pretrial Intervention Fund - This fund accounts for fees received for the Pretrial Intervention Program offered in Grayson County. Fees are collected by program participants and are to be used solely to administer the Pretrial Intervention Program, so directed under Code of Criminal Procedure 102.0121. An expenditure from the fund may be only be made in accordance with a budget approved by Commissioners Court.

## GRAYSON COUNTY, TEXAS PRETRIAL INTERVENTION FUND 2024 Proposed Budget

Account Number	Account Name	2024 Proposed Budget	2023 Revised Budget	2023 Original Budget	2022 Actual
305-49000	INVESTMENT EARNINGS	100	100	100	326
305-49655	PRETRIAL INTERVENTION FEE	5,000	8,000	8,000	8,185
Total Miscellan	eous	5,100	8,100	8,100	8,511
Total Rever	nues	5,100	8,100	8,100	8,511
305585-53300 Total Supplies	OPERATING EXPENSES & Materials	20,000 20,000	10,000 10,000	10,000 10,000	0
Total Expe	nditures	20,000	10,000	10,000	0
Excess (Deficienc	y) of Revenues over Expenditures	(14,900)	(1,900)	(1,900)	8,511
Beginning Fund B	Balance	37,133	39,033	39,033	30,522
Ending Fund Bala	nnce	22,233	37,133	37,133	39,033

<b>Specialty Court Fees Fund -</b> This fund accounts for revenues collected on criminal cases that must be used by the county only to fund specialy court programs. Grayson County specialty court programs include Drug Court, Juvenile Drug Court, and Veterans Court.

## GRAYSON COUNTY, TEXAS SPECIALTY COURT FEES FUND 2024 Proposed Budget

Account Number	Account Name	2024 Proposed Budget	2023 Revised Budget	2023 Original Budget	2022 Actual
1100001110111001	110000111 (11110	Budget	Buaget	200500	20221100001
308-45353	CO. CLERK SPECIALTY COURT FEE	10,000	10,000	10,000	10,174
308-45653	DIST. CLERK SPECIALTY COURT FEE	11,000	11,000	11,000	11,102
Total Fees of O	ffice	21,000	21,000	21,000	21,276
308-49000	INVESTMENT EARNINGS	100	70	70	146
Total Investme	nt Earnings	100	70	70	146
T. (.1 D		21 100	21.070	21.070	21 422
Total Rever	nues	21,100	21,070	21,070	21,422
308800-57000	TRANSFER TO OTHER FUNDS	21,000	21,000	21,000	21,422
Total Transfers	3	21,000	21,000	21,000	21,422
Total Exper	nditures	21,000	21,000	21,000	21,422
Excess (Deficiency) of Revenues over Expenditures		100	70	70	0
Beginning Fund B	alance	70	0	0	0
Ending Fund Bala	nce	170	70	70	0

<b>Dispute Resolution System Fund</b> - to account for civil fees statutorily required to be collected for use by Grayson County Dispute Resolution System, established effective January 1, 2022 by Commissioners Court.	

## GRAYSON COUNTY, TEXAS DISPUTE RESOLUTION SYSTEM FUND 2024 Proposed Budget

Account Number	Account Name	2024 Proposed Budget	2023 Revised Budget	2023 Original Budget	2022 Actual
309-45382	CO COURT DISPUTE RESOL FEES	18,000	20,000	20,000	16,320
309-45682	DIST COURT DISPUTE RESOL FEES	20,000	17,000	17.000	13.965
309-46082	JUSTICE COURT DISPUTE RES FEES	15,000	12,000	12,000	9,460
Total Fees of C		53,000	49,000	49,000	39,745
			.,,,,,,,,,	.,,,,,,,,,	
Total Rever	nues	53,000	49,000	49,000	39,745
309501-54270	CCL1 DISPUTE RESOLUTION COSTS	6,000	5,000	5,000	0
309502-54270	CCL2 DISPUTE RESOLUTION COSTS	6,000	5,000	5,000	0
309505-54270	15TH DISPUTE RESOLUTION COSTS	11,000	10,000	10,000	1,146
309506-54270	59TH DISPUTE RESOLUTION COSTS	11,000	10,000	10,000	3,362
309508-54270	397TH DISPUTE RESOLUTION COSTS	11,000	10,000	10,000	2,779
309511-54270	JP1 DISPUTE RESOLUTION COSTS	1,000	1,000	1,000	0
309512-54270	JP2 DISPUTE RESOLUTION COSTS	1,000	1,000	1,000	0
309513-54270	JP3 DISPUTE RESOLUTION COSTS	1,000	1,000	1,000	0
309514-54270	JP4 DISPUTE RESOLUTION COSTS	1,000	1,000	1,000	0
Total Other Ch	arges & Services	49,000	44,000	44,000	7,287
		40.000	44.000	11,000	
Total Exper	nditures	49,000	44,000	44,000	7,287
Excess (Deficienc	y) of Revenues over Expenditures	4,000	5,000	5,000	32,458
Beginning Fund Balance		37,458	32,458	32,458	0
Ending Fund Bala	nce	41,458	37,458	37,458	32,458

District Attorney Hot Check Fund - This fund accounts for fees collected by the District Attorney under the "Hot Check"
statute. Expenditures from this fund shall be expended at the sole discretion of the District Attorney and may be used only to defray the salaries and expenses of the prosecutor's office.

## GRAYSON COUNTY, TEXAS DISTRICT ATTORNEY HOT CHECK FUND 2024 Proposed Budget

Account Number	Account Name	2024 Proposed Budget	2023 Revised Budget	2023 Original Budget	2022 Actual
310-45220	HOT CHECK FEES	3,000	5,000	5,000	4,643
Total Fees of O	ffice	3,000	5,000	5,000	4,643
Total Rever	nues	3,000	5,000	5,000	4,643
310540-51030	PERSONNEL SALARIES	0	4,170	4,170	4,185
310540-52010	SOCIAL SECURITY TAXES	0	287	287	289
310540-52030 310540-52031	RETIREMENT 457 RETIREMENT	0	406 183	406 183	426 174
310540-52040	UNEMPLOYMENT INSURANCE	0	9	163	7
310540-52050	WORKERS COMPENSATION	0	7	7	7
Total Personne		0	5,062	5,062	5,088
310540-53300	OPERATING EXPENSES	3,000	1,000	1,000	0
Total Supplies	& Materials	3,000	1,000	1,000	0
Total Expenditures		3,000	6,062	6,062	5,088
Excess (Deficiency) of Revenues over Expenditures		0	(1,062)	(1,062)	(445)
Beginning Fund Balance		2,758	3,820	3,820	4,265
Ending Fund Bala	Ending Fund Balance		2,758	2,758	3,820

<b>District Attorney Forfeiture Fund</b> - to account for receipts of forfeited properties, as enabled by House Bill 65 of the Legislature, which amended Chapter 59 in the Code of Criminal Procedure. Resources may be used for the official pur District Attorney's office.	

# GRAYSON COUNTY, TEXAS DISTRICT ATTORNEY FORFEITURE FUND 2024 Proposed Budget

Account Number	Account Name	2024 Proposed Budget	2023 Revised Budget	2023 Original Budget	2022 Actual
315-43400	FORFEITURE FUNDS	15,000	15,000	15,000	24,488
Total Intergove		15,000	15,000	15,000	24,488
315-49000	INVESTMENT EARNINGS	500	500	500	694
Total Investme	nt Earnings	500	500	500	694
Total Reven	nues	15,500	15,500	15,500	38,029

# GRAYSON COUNTY, TEXAS DISTRICT ATTORNEY FORFEITURE FUND 2024 Proposed Budget

Account Number	Account Name	2024 Proposed Budget	2023 Revised Budget	2023 Original Budget	2022 Actual
315540-51030	PERSONNEL SALARIES	10,432	14,602	13,772	13,825
315540-52010	SOCIAL SECURITY TAXES	780	1,084	1,014	1,008
315540-52020	GROUP HEALTH INSURANCE	1,727	2,478	2,478	0
315540-52030	RETIREMENT	1,025	1,457	1,367	1,435
315540-52031	457 DEFERRED COMP EXPENSE	561	893	893	865
315540-52040	UNEMPLOYMENT COMPENSATION	17	34	29	23
315540-52050	WORKERS COMPENSATION	8	22	17	18
Total Personne	el	14,550	20,570	19,570	17,174
215540 52200	ODED ATING EVDENCES	10,000	0.000	10,000	1 724
315540-53300	OPERATING EXPENSES VEHICLE MAINTENANCE	10,000	9,000	10,000	1,734
315540-53585		500 10,500	9,500	500 10,500	1,734
Total Supplies	& Materials	10,300	9,300	10,300	1,/34
315540-54030	TRAINING & EDUCATION	3,000	3,000	3,000	1,375
315540-54550	REPAIRS & MAINTENANCE	500	500	500	0
Total Other Ch	arges & Services	3,500	3,500	3,500	1,375
315540-56790	AID TO OTHER AGENCIES	10,000	10,000	10,000	5,869
Total Intergove		10,000	10,000	10,000	5,869
315800-57000	TRANSFER TO OTHER FUNDS	0	0	0	0
Total Transfers	S	0	0	0	0
	_				
Total Exper	nditures	38,550	43,570	43,570	26,152
Excess (Deficienc	y) of Revenues over Expenditures	(23,050)	(28,070)	(28,070)	11,877
Beginning Fund B	alance	55,731	83,801	83,801	71,924
Ending Fund Bala	nce	32,681	55,731	55,731	83,801

Law Library Fund - to account for the receipt of library fees of office collected by the County clerk and the D estricted to payment of the cost of maintaining the County law library information system.	istrict clerk which are

#### GRAYSON COUNTY, TEXAS LAW LIBRARY FUND 2024 Proposed Budget

Account Number	Account Name	2024 Proposed Budget	2023 Revised Budget	2023 Original Budget	2022 Actual
320-45300 320-45615 Total Fees of 0	COUNTY CLERK DISTRICT CLERK Office	45,000 50,000 95,000	50,000 40,000 90,000	50,000 40,000 90,000	50,890 42,525 93,415
320-49000 Total Investme	INVESTMENT EARNINGS ent Earnings	0	0	0	485 485
Total Revenues		95,000	90,000	90,000	93,900
320543-51030 320543-52010 320543-52020 320543-52030 Total Personne	PERSONNEL SALARIES SOCIAL SECURITY TAXES GROUP HEALTH INSURANCE RETIREMENT	90,000 5,000 0 0 95,000	90,000 6,000 12,000 7,000 115,000	90,000 6,000 12,000 7,000 115,000	70,000 5,355 30,900 7,000 113,255
Total Expe	nditures	95,000	115,000	115,000	113,255
Excess (Deficience	cy) of Revenues over Expenditures	0	(25,000)	(25,000)	(19,355)
Beginning Fund I	Balance	282	25,282	25,282	44,637
Ending Fund Balance		282	282	282	25,282

istrict Attorney State Supplemental Fund - to account for funds received under the provisions of Government Code 46.004, which ates, "Each state prosecutor is entitled to receive not less than \$22,500 a year from the state to be used by the prosecutor to help defray e salaries and expenses of the office. The money may not be used to supplement the prosecutor's salary."

### GRAYSON COUNTY, TEXAS DISTRICT ATTORNEY STATE SUPPLEMENTAL FUND 2024 Proposed Budget

Account Number	Account Name	2024 Proposed Budget	2023 Revised Budget	2023 Original Budget	2022 Actual
325-43000	STATE GRANT REVENUE	22,500	22,500	22,500	22,500
Total Intergove	ernmental	22,500	22,500	22,500	22,500
Total Rever	nues	22,500	22,500	22,500	22,500
325540-51030	PERSONNEL SALARIES	18,387	18,275	18,275	18,233
325540-52010	SOCIAL SECURITY TAXES	1,351	1,308	1,308	1,305
325540-52030	RETIREMENT	1,794	1,806	1,806	1,896
325540-52031	457 DEFERRED COMP EXPENSE	923	1,054	1,054	1,015
325540-52040	UNEMPLOYMENT COMPENSATION	30	38	38	31
325540-52050	WORKERS COMPENSATION	15	19	19	20
Total Personne	el	22,500	22,500	22,500	22,500
Total Expenditures		22,500	22,500	22,500	22,500
Excess (Deficiency) of Revenues over Expenditures		0	0	0	0
Beginning Fund Balance		0	0	0	0
Ending Fund Balance		0	0	0	0

strict Attorney Domestic Violence Grant Fund - to account for the proceeds and expenditures for this Criminal Justice Division at the Grant. Resources are to be used to fund a domestic violence investigator to work with local police agencies in training their icers in the proper investigation and treatment of domestic violence incidents. Matching funds are provided by the County.	

# GRAYSON COUNTY, TEXAS DISTRICT ATTORNEY DOMESTIC VIOLENCE GRANT FUND 2024 Proposed Budget

Account Number	Account Name	2024 Proposed Budget	2023 Revised Budget	2023 Original Budget	2022 Actual
336-43000 Total Intergove	STATE GRANT REVENUE ernmental	33,536 33,536	33,536 33,536	31,875 31,875	30,727 30,727
336-49970 Total Other Fir	TRANSFER IN/CASH MATCH nancing Sources	59,063 59,063	54,468 54,468	56,129 56,129	51,723 51,723
Total Rever	-	92,599	88,004	88,004	82,450
336544-51030	PERSONNEL SALARIES	63,572	60,522	60,522	56,716
336544-52010	SOCIAL SECURITY TAXES	4,474	4,260	4,260	3,998
336544-52020	GROUP HEALTH INSURANCE	13,800	12,960	12,960	11,880
336544-52030	RETIREMENT	6,332	6,028	6,028	5,914
336544-52031	457 DEFERRED COMP EXPENSE	4,291	4,085	4,085	3,828
336544-52040	UNEMPLOYMENT COMPENSATION	102	127	127	94
336544-52050	WORKERS COMPENSATION	28	22	22	20
Total Personne	:1	92,599	88,004	88,004	82,450
Total Exper	dituros	92,599	88,004	88,004	82,450
Total Exper	iditures	92,399	88,004	88,004	82,430
Excess (Deficienc	y) of Revenues over Expenditures	0	0	0	0
Beginning Fund B	alance	0	0	0	0
Ending Fund Bala	nce	0	0	0	0

trict Attorney Victim's Coordinator Grant Fund - to account for the proceeds and expenditures for a grant provided by the Office Attorney General to fund staffing to assist victims of crime with the legal process. Matching is provided by the County. (Note: nt was not awarded for fiscal 2023; therefore, funding will be provided solely by the County. Program will be continued and the nty will re-apply for the grant.)	e

# GRAYSON COUNTY, TEXAS DISTRICT ATTORNEY VICTIM'S COORDINATOR GRANT FUND 2024 Proposed Budget

Account Number	Account Name	2024 Proposed Budget	2023 Revised Budget	2023 Original Budget	2022 Actual
337-43000	STATE GRANT REVENUE	0	0	0	0
Total Intergove	ernmental	0	0	0	0
337-49970	TRANSFER IN/CASH MATCH	79,089	75,123	75,123	34,330
Total Other Fire	nancing Sources	79,089	75,123	75,123	34,330
Total Rever	nues	79,089	75,123	75,123	34,330
337544-51030	PERSONNEL SALARIES	54,250	51,627	51,627	48,218
337544-52010	SOCIAL SECURITY TAXES	4,040	3,832	3,832	3,564
337544-52020	GROUP HEALTH INSURANCE	13,800	12,960	12,960	11,880
337544-52030	RETIREMENT	5,214	4,961	4,961	4,852
337544-52031	457 DEFERRED COMP EXPENSE	1,628	1,549	1,549	1,446
337544-52040	UNEMPLOYMENT COMPENSATION	87	108	108	80
337544-52050	WORKERS COMPENSATION	70	86	86	87
Total Personne	el	79,089	75,123	75,123	70,127
Total Exper	nditures	79,089	75,123	75,123	70,127
Excess (Deficienc	y) of Revenues over Expenditures	0	0	0	(35,797)
Beginning Fund B	alance	39	39	39	35,836
Ending Fund Bala	nce	39	39	39	39

Victim Notification Grant Fund - to account for grant funds for the State Automated Victim Notification Service (SAVNS) program.	
This grant program was created by a contract between the Office of the Attorney General and Grayson County. With these funds, the County provides relevant offender release information, notification of relevant court settings or events, promotes public safety and supports the rights of victims of crimes.	

# GRAYSON COUNTY, TEXAS VICTIM NOTIFICATION GRANT FUND 2024 Proposed Budget

Account Number	Account Name	2024 Proposed Budget	2023 Revised Budget	2023 Original Budget	2022 Actual
361-43000	STATE GRANT REVENUE	30,000	30,000	30,000	30,144
Total Intergove	ernmental	30,000	30,000	30,000	30,144
Total Reven	ues	30,000	30,000	30,000	30,144
361544-54000 Total Other Ch	PROFESSIONAL SERVICES arges & Services	30,000 30,000	30,000 30,000	30,000 30,000	30,144 30,144
Total Expen	ditures	30,000	30,000	30,000	30,144
Excess (Deficiency) of Revenues over Expenditures		0	0	0	0
Beginning Fund Balance		0	0	0	0
Ending Fund Balance		0	0	0	0

n and Sherman, Texas, including	g without limitation, planni	ent and disaster relief services betwe ng, recovery, public education and oport.	en the

# GRAYSON COUNTY, TEXAS INTERLOCAL EMERGENCY MANAGEMENT FUND 2024 Proposed Budget

Account Number	Account Name	2024 Proposed Budget	2023 Revised Budget	2023 Original Budget	2022 Actual
366-42325 366-43000	INTERLOCAL EMERGENCY MGMT STATE GRANT REVENUE	40,000 49,000	40,000 61,000	40,000 55,000	40,000
Total Intergove	ernmental	89,000	101,000	95,000	40,000
Total Reven	nues	89,000	101,000	95,000	40,000

# GRAYSON COUNTY, TEXAS INTERLOCAL EMERGENCY MANAGEMENT FUND 2024 Proposed Budget

		2024 Proposed	2023 Revised	2023 Original	2022 4 1
Account Number	Account Name	Budget	Budget	Budget	2022 Actual
366615-53100	OFFICE SUPPLIES	500	500	500	0
366615-53300	OPERATING EXPENSES	50,000	15,000	50,000	15,744
366615-53400	UNIFORMS	1,000	1,000	1,000	0
366615-53585	VEHICLE MAINTENANCE	1,500	1,500	1,500	0
366615-53750	SMALL EQUIPMENT	5,000	5,000	15,000	3,704
Total Supplies	~	58,000	23,000	68,000	19,448
11		•	,	,	<u> </u>
366615-54000	PROFESSIONAL SERVICES	49,000	61,000	91,000	0
366615-54030	TRAINING & EDUCATION	5,000	5,000	5,000	4,243
366615-54080	LOCAL TRAVEL	1,000	1,000	1,000	0
366615-54520	TELEPHONE	3,600	3,600	3,600	0
Total Other Charges & Services		58,600	70,600	100,600	4,243
Total Exper	nditures	116,600	93,600	168,600	23,691
Excess (Deficienc	y) of Revenues over Expenditures	(27,600)	7,400	(73,600)	16,309
Beginning Fund Balance		190,624	183,224	183,224	166,915
Ending Fund Bala	ince	163,024	190,624	109,624	183,224

American Rescue Plan Fund - to account for receipts of federal funds under the American Rescue Plan of 2021. The American Rescue Plan established the Coronavirus State and Local Fiscal Recovery Funds program, which provides support to state and local governments in reponding to the economic and public health impacts of COVID-19 and in their efforts to contain impacts on their communities, residents, and businesses.

### GRAYSON COUNTY, TEXAS AMERICAN RESCUE PLAN FUND 2024 Proposed Budget

Account Number	er Account Name	2024 Proposed Budget	2023 Revised Budget	2023 Original Budget	2022 Actual
374-43200 Total Intergo	FEDERAL GRANT REVENUE	9,903,953 9,903,953	5,000,000 5,000,000	13,858,823 13,858,823	11,387,194 11,387,194
C			, ,	, ,	
374-49000 Total Investr	INVESTMENT EARNINGS ment Earnings	100,000	227,494 227,494	60,000 60,000	122,385 122,385
Total Rev	venues	10,003,953	5,227,494	13,918,823	11,509,579

### GRAYSON COUNTY, TEXAS AMERICAN RESCUE PLAN FUND 2024 Proposed Budget

Account Number	Account Name	2024 Proposed Budget	2023 Revised Budget	2023 Original Budget	2022 Actual
374615-51030	PERSONNEL SALARIES	0	0	0	54,390
374615-51080	PART-TIME	0	0	0	450
374615-52010	SOCIAL SECURITY TAXES	0	0	0	4,022
374615-52020	GROUP HEALTH INSURANCE	0	0	0	11,840
374615-52030	RETIREMENT	0	0	0	5,461
374615-52031	457 DEFERRED COMP EXPENSE	0	0	0	670
374615-52040	UNEMPLOYMENT COMPENSATION	0	0	0	82
374615-52050	WORKERS COMPENSATION	0	0	0	734
		0	0	0	77,648
271615 52200	ODED A TIME EVEN DITHER	0	0	0	44.550
374615-53300	OPERATING EXPENDITURES	0	0	0	44,779
374615-53750	SMALL EQUIPMENT	0	0	0	671
Total Supplies	& Materials	0	0	0	45,450
374615-55100	IMPROVEMENTS	10,376,872	5,000,000	15,991,863	1,264,096
Total Capital C	Outlay	10,376,872	5,000,000	15,991,863	1,264,096
374800-57000	TRANSFER TO OTHER FUNDS	0	0	0	10,000,000
Total Transfers		0	0	0	10,000,000
Total Exper	nditures	10,376,872	5,000,000	15,991,863	11,387,194
Excess (Deficienc	y) of Revenues over Expenditures	(372,919)	227,494	(2,073,040)	122,385
Beginning Fund B	alance	372,919	145,425	145,425	23,040
Ending Fund Bala	nce	(0)	372,919	(1,927,615)	145,425

Sheriff Drug Forfeiture - to account for receipts of forfeited properties, as enabled by House Bill 65 of the 71st Texas Legislature, which amended Chapter 59 in the Code of Criminal Procedure. Resources may be used for law enforcement purposes.	

### GRAYSON COUNTY, TEXAS SHERIFF FORFEITURE FUND 2024 Proposed Budget

Account Number	Account Name	2024 Proposed Budget	2023 Revised Budget	2023 Original Budget	2022 Actual
380-43400	FORFEITED FUNDS	2,000	2,000	2,000	0
Total Intergove	rnmental	2,000	2,000	2,000	0
380-49000	INVESTMENT EARNINGS	100	100	100	370
Total Investmen	nt Earnings	100	100	100	370
380-49500	SALE OF FIXED ASSETS	0	0	0	32,084
Total Miscellan	eous Revenue	0	0	0	32,084
Total Reven	ues	2,100	2,100	2,100	32,454
380550-53300	OPERATING EXPENDITURES	20,000	20,000	20,000	8,390
Total Supplies	& Materials	20,000	20,000	20,000	8,390
380550-55400	GUNS	6,200	0	0	0
Total Capital O	utlay	6,200	0	0	0
380550-56790	AID TO OTHER AGENCIES	10,000	10,000	10,000	5,000
Total Intergover	nmental	10,000	10,000	10,000	5,000
Total Expen	ditures	36,200	30,000	30,000	13,390
Excess (Deficiency	y) of Revenues over Expenditures	(34,100)	(27,900)	(27,900)	19,064
Beginning Fund Ba	alance	36,862	64,762	64,762	45,698
Ending Fund Balar	nce	2,762	36,862	36,862	64,762

Sheriff Commissary Fund - to account for cash receipts received from the operation of the jail commissary. restricted to those items that directly benefit County jail inmates, at the sole discretion of the County Sheriff.	Expenditures are

## GRAYSON COUNTY, TEXAS SHERIFF COMMISSARY FUND 2024 Proposed Budget

Account Number	Account Name	2024 Proposed Budget	2023 Revised Budget	2023 Original Budget	2022 Actual
385-49000	INVESTMENT EARNINGS	3,000	1,500	1,500	4,424
Total Investme	nt Earnings	3,000	1,500	1,500	4,424
385-49780	JAIL COMMISSARY	300,000	275,000	275,000	290,582
Total Miscellar	neous Revenue	300,000	275,000	275,000	290,582
Total Rever	nues	303,000	276,500	276,500	295,006
385550-51030	PERSONNEL SALARIES	30,000	0	0	0
Total Personne		30,000	0	0	0
385550-53300	OPERATING EXPENDITURES	250,000	285,045	250,000	112,532
Total Supplies	& Materials	250,000	285,045	250,000	112,532
385550-54490	MISCELLANEOUS EXPENSE	1,000	1,000	1,000	0
Total Other Ch	arges & Services	1,000	1,000	1,000	0
385550-55200	EQUIPMENT	50,000	0	0	0
385550-55250	VEHICLES	0	42,500	42,500	39,449
Total Capital C	Outlay	50,000	42,500	42,500	39,449
Total Exper	nditures	331,000	328,545	293,500	151,981
Excess (Deficienc	y) of Revenues over Expenditures	(28,000)	(52,045)	(17,000)	143,025
Beginning Fund B	alance	480,442	532,487	532,487	389,462
Ending Fund Bala	nce	452,442	480,442	515,487	532,487

Sheriff Federal Forfeiture law enforcement purposes.	- to account for receipt of funds	provided through a Federal	Equitable Sharing Agreeme	ent to be used for

### GRAYSON COUNTY, TEXAS SHERIFF FEDERAL FORFEITURE FUND 2024 Proposed Budget

		2024 Proposed	2023 Revised	2023 Original	
Account Number	Account Name	Budget	Budget	Budget	2022 Actual
390-43400	FORFEITED FUNDS	5,000	33,000	5,000	69,702
Total Intergove	rnmental	5,000	33,000	5,000	69,702
Total Reven	ues	5,000	33,000	5,000	69,702
390550-53300	OPERATING EXPENDITURES	25,000	24,000	24,000	13,000
Total Supplies	& Materials	25,000	24,000	24,000	13,000
390550-55200	EQUIPMENT	40,000	24,275	0	0
Total Capital O	utlay	40,000	24,275	0	0
•	•				
Total Expen	ditures	65,000	48,275	24,000	13,000
•		·			· · · · · · · · · · · · · · · · · · ·
Excess (Deficiency	y) of Revenues over Expenditures	(60,000)	(15,275)	(19,000)	56,702
2.10000 (2.011010110,	y) of the venues over Emperiories	(00,000)	(10,270)	(15,000)	20,702
Beginning Fund B	alance	69,671	84,946	84,946	28,244
E. P. B. D.L.		0.671	60 671	65.046	94.046
Ending Fund Balan	nce	9,671	69,671	65,946	84,946

Grayson County Public Health Funds - to account for all financial resources of the Grayson County Health Department. Funding is provided by federal and state grants and contracts, fees, and County funds for use in the following programs: Family Planning; Wellness; Preventive Health; Women, Infant and Child Care; Environmental Health; Communicable Disease Control; Tuberculosis Control; Public Health Emergency Preparedness; Immunizations; COVID-19 related programs in Public Health Emergency Preparedness, Women, Infant and Child Care, Vaccinations, and Confinement. Beginning with fiscal 2023 budget, the Local Provider Participation Fund was established as a separate special revenue fund to account for payments from institutional care providers to fund intergovernmental transfers for indigent health care. This activity was previously tracked in balance sheet general fund accounts.

### GRAYSON COUNTY, TEXAS FAMILY PLANNING 2024 Proposed Budget

Account Number	Account Name	2024 Proposed Budget	2023 Revised Budget	2023 Original Budget	2022 Actual
402-44120 Total Intergover	MEDICAID - TITLE XIX	3,500 3,500	5,500 5,500	5,500 5,500	5,803 5,803
402-44200 402-44270 Total Fees	PATIENT FEES FAMILY PLAN MAC GRANT	15,000 11,000 26,000	15,000 15,000 30,000	15,000 15,000 30,000	13,649 10,304 23,953
402-49970 Total Other Fina	TRANSFERS IN ancing Sources	34,400 34,400	21,000 21,000	21,000 21,000	16,701 16,701
Total Rever	nues	63,900	56,500	56,500	46,457

### GRAYSON COUNTY, TEXAS FAMILY PLANNING 2024 Proposed Budget

Account Number	Account Name	2024 Proposed Budget	2023 Revised Budget	2023 Original Budget	2022 Actual
71ccount (valide)	Account Nume	Duaget	Duaget	Buaget	2022 Netuai
402601-51030	PERSONNEL SALARIES	8,259	5,139	5,139	6,678
402601-51080	PART-TIME	10,581	6,835	6,835	3,139
402601-52010	SOCIAL SECURITY TAXES	1,397	880	880	742
402601-52020	GROUP HEALTH INSURANCE	1,683	1,015	1,015	1,350
402601-52030	RETIREMENT	1,818	1,167	1,167	983
402601-52031	457 DEFERRED COMP EXPENSE	651	530	530	248
402601-52040	UNEMPLOYMENT COMPENSATION	30	25	25	16
402601-52050	WORKERS COMPENSATION	50	23	23	21
Total Personne	1	24,469	15,614	15,614	13,177
					_
402601-53100	OFFICE SUPPLIES	700	450	450	587
402601-53200	POSTAGE	200	230	230	116
402601-53300	OPERATING EXPENDITURES	2,500	2,500	2,500	1,738
402601-53350	JANITORIAL	1,900	1,900	1,900	1,897
402601-53390	MEDICATIONS	3,500	3,500	3,500	1,663
402601-53450	MEDICAL SUPPLIES	2,100	2,100	2,100	2,091
Total Supplies	& Materials	10,900	10,680	10,680	8,092
402601-54000	PROFESSIONAL SERVICES	100	100	100	0
402601-54030	TRAINING & EDUCATION	100	100	100	0
402601-54080	LOCAL TRAVEL	25	25	25	0
402601-54220	DUES & PUBLICATIONS	100	100	100	80
402601-54300	LIABILITY INSURANCE	500	500	500	0
402601-54340	CONTRACT SERVICES	23,000	23,000	23,000	20,535
402601-54410	LAB & X-RAY SERVICES	2,500	4,000	4,000	2,703
402601-54520	TELEPHONE	250	250	250	227

### GRAYSON COUNTY, TEXAS FAMILY PLANNING 2024 Proposed Budget

Account Number	Account Name	2024 Proposed	2023 Revised Budget	2023 Original	2022 Actual
		Budget		Budget	
402601-54540	UTILITIES	1,600	1,600	1,600	1,708
402601-54600	EQUIPMENT RENTAL	0	0	400	(66)
Total Other Ch	arges & Services	28,175	29,675	30,075	25,187
402601-56250	LEASE PRINCIPAL EXPENSE	300	300	0	248
402601-56650	LEASE INTEREST EXPENSE	100	100	0	0
Total Debt Serv	ice	400	400	0	248
Total Expen	aditures	63,944	56,369	56,369	46,704
Excess (Deficiency	y) of Revenues over Expenditures	(44)	131	131	(247)
Beginning Fund B	alance	131	0	0	247
Ending Fund Bala	nce	87	131	131	0

## GRAYSON COUNTY, TEXAS WELLNESS PROGRAM 2024 Proposed Budget

Account Number	Account Name	2024 Proposed Budget	2023 Revised Budget	2023 Original Budget	2022 Actual
403-44030 Total Intergover	RAINEY TRUST	102,000 102,000	70,000 70,000	70,000 70,000	78,184 78,184
403-44200 403-44203 Total Fees	PATIENT FEES PRE EMPLOYMENT MED FEES	2,500 800 3,300	2,500 500 3,000	2,500 500 3,000	1,970 606 2,576
Total Rever	nues	105,300	73,000	73,000	80,760

# GRAYSON COUNTY, TEXAS WELLNESS PROGRAM 2024 Proposed Budget

Account Number	Account Name	2024 Proposed Budget	2023 Revised Budget	2023 Original Budget	2022 Actual
403601-51030	PERSONNEL SALARIES	26,297	42,939	42,939	21,576
403601-51080	PART-TIME	17,974	6,354	6,354	3,107
403601-51080	SOCIAL SECURITY TAXES	3,283	3,624	3,624	1,808
403601-52020	GROUP HEALTH INSURANCE	5,360	8,480	8,480	4,751
403601-52020	RETIREMENT	4,273	4,803	4,803	2,513
403601-52031	457 DEFERRED COMP EXPENSE	1,530	2,181	2,181	1,044
403601-52040	UNEMPLOYMENT COMPENSATION	71	104	104	41
403601-52050	WORKERS COMPENSATION	117	96	96	53
Total Personnel		58,905	68,581	68,581	34,893
10001101		20,502	00,001	00,001	2 .,0>2
403601-53100	OFFICE SUPPLIES	500	500	500	349
403601-53200	POSTAGE	150	150	150	12
403601-53300	OPERATING EXPENDITURES	2,000	2,000	2,000	1,677
403601-53350	JANITORIAL	1,300	1,300	1,300	958
403601-53390	MEDICATIONS	50	50	50	0
403601-53450	MEDICAL SUPPLIES	1,500	1,500	1,500	1,649
Total Supplies	& Materials	7,500	5,500	5,500	4,645
403601-54000	PROFESSIONAL SERVICES	25,000	25,000	25,000	20,385
403601-54030	TRAINING & EDUCATION	150	150	150	0
403601-54080	LOCAL TRAVEL	100	100	100	0
403601-54180	ADVERTISING	300	300	300	0
403601-54220	DUES & PUBLICATIONS	100	100	100	80
403601-54300	LIABILITY INSURANCE	300	850	850	915
403601-54410	LAB & X-RAY SERVICES	1,000	2,500	2,500	1,266
403601-54520	TELEPHONE	550	550	550	530
403601-54540	UTILITIES	1,400	1,400	1,400	1,297

#### GRAYSON COUNTY, TEXAS WELLNESS PROGRAM 2024 Proposed Budget

Account Number	Account Name	2024 Proposed Budget	2023 Revised Budget	2023 Original Budget	2022 Actual
403601-54600	EQUIPMENT RENTAL	0	0	300	(136)
	arges & Services	28,900	30,950	31,250	24,337
403601-56250	LEASE PRINCIPAL EXPENSE	250	250	0	207
403601-56650	LEASE INTEREST EXPENSE	50	50	0	0
Total Debt Serv	ice	300	300	0	207
Total Exper	nditures	95,605	105,331	105,331	64,082
Excess (Deficienc	y) of Revenues over Expenditures	9,695	(32,331)	(32,331)	16,678
Beginning Fund B	alance	326,732	359,063	359,063	342,385
Ending Fund Bala	nce	336,427	326,732	326,732	359,063

## GRAYSON COUNTY, TEXAS PREVENTIVE HEALTH BLOCK GRANT 2024 Proposed Budget

Account Number	Account Name	2024 Proposed Budget	2023 Revised Budget	2023 Original Budget	2022 Actual
405-44170 Total Intergovern	PREVENTIVE HEALTH BLOCK GRANT mental	100,516 100,516	100,516 100,516	100,516 100,516	101,360 101,360
405-49970 Total Other	TRANSFERS IN Financing Sources	0	0	0	0
Total Rever	nues	100,516	100,516	100,516	101,360

## GRAYSON COUNTY, TEXAS PREVENTIVE HEALTH BLOCK GRANT 2024 Proposed Budget

		2024 Proposed	2023 Revised	2023 Original	
Account Number	Account Name	Budget	Budget	Budget	2022 Actual
405601-51030	PERSONNEL SALARIES	73,581	74,670	74,670	71,717
405601-51080	PART-TIME	44	23	23	26
405601-52010	SOCIAL SECURITY TAXES	5,459	5,491	5,491	5,185
405601-52020	GROUP HEALTH INSURANCE	14,997	14,746	14,746	11,769
405601-52030	RETIREMENT	7,107	7,277	7,277	7,419
405601-52031	457 DEFERRED COMP EXPENSE	2,544	3,305	3,305	4,306
405601-52040	UNEMPLOYMENT COMPENSATION	118	157	157	121
405601-52050	WORKERS COMPENSATION	194	146	146	150
Total Personne	1	104,044	105,815	105,815	100,693
405601-53100	OFFICE SUPPLIES	150	200	200	111
405601-53300	OPERATING EXPENDITURES	500	500	500	751
405601-53350	JANITORIAL	325	325	325	0
405601-53450	MEDICAL SUPPLIES	500	500	500	780
<b>Total Supplies</b>	& Materials	1,475	1,525	1,525	1,642
405601 54000	LOCAL TRANSI	100	100	100	0
405601-54080	LOCAL TRAVEL TELEPHONE	200	200	100	0
405601-54520				200	204
405601-54540	UTILITIES FOLHBMENT BENTAL	300	300	300	300
405601-54600 Total Other Ch	EQUIPMENT RENTAL arges & Services	600	600	50 650	(52) 452
Total Other Ch	arges & Services		000	030	432
405601-56250	LEASE PRINCIPAL EXPENSE	50	50	0	55
405601-56650	LEASE INTEREST EXPENSE	0	0	0	0
Total Debt Serv	ice	50	50	0	55
Total Exper	nditures	106,169	107,990	107,990	102,842
Excess (Deficienc	y) of Revenues over Expenditures	(5,653)	(7,474)	(7,474)	(1,482)
Beginning Fund B	alance	20,884	28,358	28,358	29,840
Ending Fund Bala	nce	15,231	20,884	20,884	28,358

### GRAYSON COUNTY, TEXAS WOMEN, INFANTS, & CHILDREN 2024 Proposed Budget

Account Number Account Name	2024 Proposed Budget	2023 Revised Budget	2023 Original Budget	2022 Actual
407-44050 CONTRACT - STATE HEALT Total Intergovernmental	TH DEPT. 969,41 969,41		834,061 834,061	828,173 828,173
Total Revenues	969,41	0 1,048,788	834,061	828,173

### GRAYSON COUNTY, TEXAS WOMEN, INFANTS, & CHILDREN 2024 Proposed Budget

Account Number	Account Name	2024 Proposed Budget	2023 Revised Budget	2023 Original Budget	2022 Actual
407601-51030	PERSONNEL SALARIES	633,705	594,387	610,387	451,955
407601-51080	PART-TIME	50,585	41,470	41,470	13,383
407601-52010	SOCIAL SECURITY TAXES	48,936	46,647	46,647	32,736
407601-52020	GROUP HEALTH INSURANCE	177,701	168,559	168,559	110,284
407601-52030	RETIREMENT	65,679	62,694	62,694	47,334
407601-52031	457 DEFERRED COMP EXPENSE	19,663	20,082	20,082	19,376
407601-52040	UNEMPLOYMENT COMPENSATION	1,094	1,370	1,370	771
407601-52050	WORKERS COMPENSATION	1,870	1,326	1,326	998
Total Personne	1	999,233	936,535	952,535	676,837
407601-53100	OFFICE SUPPLIES	8,500	8,500	8,500	826
407601-53200	POSTAGE	1,500	1,500	1,500	941
407601-53300	OPERATING EXPENSES	15,500	59,313	15,500	127,936
407601-53350	JANITORIAL SUPPLIES	12,000	12,000	12,000	9,123
407601-53450	MEDICAL SUPPLIES	5,000	5,000	5,000	0
407601-53560	GAS & OIL	3,500	3,500	3,500	0
407601-53585	VEHICLE MAINTENANCE	3,176	3,176	3,176	20
Total Supplies	& Materials	49,176	92,989	49,176	138,846

### GRAYSON COUNTY, TEXAS WOMEN, INFANTS, & CHILDREN 2024 Proposed Budget

Account Number	Account Name	2024 Proposed Budget	2023 Revised Budget	2023 Original Budget	2022 Actual
Account Number	Account Ivanic	Dudget	Duaget	Duaget	2022 Actual
407601-54000	PROFESSIONAL SERVICES	26,698	26,698	26,698	0
407601-54030	TRAINING & EDUCATION	9,382	9,382	9,382	9,792
407601-54080	LOCAL TRAVEL	3,000	3,000	3,000	389
407601-54180	ADVERTISING	2,500	2,500	2,500	324
407601-54200	PRINTING	2,000	2,000	2,000	0
407601-54220	DUES AND PUBLICATIONS	1,500	1,500	1,500	215
407601-54300	LIABILITY & CASUALTY INSURANCE	1,000	1,000	1,000	224
407601-54340	CONTRACT SERVICES	10,000	10,000	10,000	0
407601-54520	TELEPHONE	5,500	5,500	5,500	6,589
407601-54540	UTILITIES	10,000	10,000	10,000	10,050
407601-54600	EQUIPMENT RENTAL	700	700	2,900	522
Total Other Ch	arges & Services	72,280	72,280	74,480	28,105
407601-56250	LEASE PRINCIPAL EXPENSE	2,100	2,100	0	1,604
407601-56650	LEASE INTEREST EXPENSE	100	100	0	3
Total Debt Serv	ice	2,200	2,200	0	1,607
Total Exper	nditures	1,122,889	1,104,004	1,076,191	845,395
Excess (Deficiency) of Revenues over Expenditures		(153,479)	(55,216)	(242,130)	(17,222)
Beginning Fund Balance		153,490	208,706	208,706	225,928
Ending Fund Bala	nce	11	153,490	(33,424)	208,706

#### GRAYSON COUNTY, TEXAS ENVIRONMENTAL HEALTH 2024 Proposed Budget

Account Name	2024 Proposed Budget	2023 Revised Budget	2023 Original Budget	2022 Actual
		<u> </u>	<u> </u>	
FOOD HANDLERS FEES	25,000	20,000	20,000	27,910
RESTAURANT PERMIT FEES	200,000	190,000	190,000	212,840
FOOD MANAGERS FEES	75,000	75,000	75,000	85,365
MISCELLANEOUS E.H. FEES	55,000	55,000	55,000	56,430
	355,000	340,000	340,000	382,545
TRANSFERS IN	128,000	0	0	0
Total Transfers In		0	0	0
lles	483 000	340,000	340,000	382,545
	FOOD HANDLERS FEES RESTAURANT PERMIT FEES FOOD MANAGERS FEES MISCELLANEOUS E.H. FEES TRANSFERS IN	Account Name         Budget           FOOD HANDLERS FEES         25,000           RESTAURANT PERMIT FEES         200,000           FOOD MANAGERS FEES         75,000           MISCELLANEOUS E.H. FEES         55,000           TRANSFERS IN         128,000           ers In         128,000	Account Name         Budget         Budget           FOOD HANDLERS FEES         25,000         20,000           RESTAURANT PERMIT FEES         200,000         190,000           FOOD MANAGERS FEES         75,000         75,000           MISCELLANEOUS E.H. FEES         55,000         55,000           355,000         340,000           TRANSFERS IN         128,000         0           eers In         128,000         0	Account Name         Budget         Budget         Budget           FOOD HANDLERS FEES         25,000         20,000         20,000           RESTAURANT PERMIT FEES         200,000         190,000         190,000           FOOD MANAGERS FEES         75,000         75,000         75,000           MISCELLANEOUS E.H. FEES         55,000         55,000         55,000           355,000         340,000         340,000           TRANSFERS IN         128,000         0         0           ers In         128,000         0         0

### GRAYSON COUNTY, TEXAS ENVIRONMENTAL HEALTH 2024 Proposed Budget

Account Number	Account Name	2024 Proposed Budget	2023 Revised Budget	2023 Original Budget	2022 Actual
Account Aumoci	Account Name	Duager	Buaget	Buaget	2022 / 101441
408601-51030	PERSONNEL SALARIES	349,066	294,055	294,055	274,224
408601-51080	PART-TIME	22,620	15,063	15,063	484
408601-52010	SOCIAL SECURITY TAXES	27,386	28,369	28,369	19,667
408601-52020	GROUP HEALTH INSURANCE	85,394	80,438	80,438	63,048
408601-52030	RETIREMENT	36,703	37,996	37,996	27,978
408601-52031	457 DEFERRED COMP EXPENSE	11,707	13,127	13,127	11,619
408601-52040	UNEMPLOYMENT COMPENSATION	611	829	829	459
408601-52050	WORKERS COMPENSATION	744	694	694	509
Total Personne	1	534,231	470,571	470,571	397,988
					_
408601-53100	OFFICE SUPPLIES	2,000	2,500	2,500	997
408601-53200	POSTAGE	1,200	1,500	1,500	816
408601-53300	OPERATING EXPENDITURES	10,000	10,000	10,000	9,361
408601-53350	JANITORIAL	3,500	3,500	3,500	3,330
Total Supplies	& Materials	16,700	17,500	17,500	14,504
					_
408601-54000	PROFESSIONAL SERVICES	1,500	2,000	2,000	0
408601-54030	TRAINING & EDUCATION	5,000	3,500	3,500	2,728
408601-54080	LOCAL TRAVEL	2,000	3,200	3,200	927
408601-54180	ADVERTISING	0	0	0	0
408601-54200	PRINTING	200	400	400	71
408601-54220	DUES & PUBLICATIONS	800	800	800	447
408601-54520	TELEPHONE	3,700	3,500	3,500	3,436
408601-54540	UTILITIES	3,000	2,900	2,900	3,141
408601-54550	REPAIR & MAINTENANCE	1,500	1,500	1,500	2,628
408601-54600	EQUIPMENT RENTAL	500	500	1,200	495
408601-54900	CREDIT CARD PROCESSING FEES	1,600	1,600	1,600	1,452
Total Other Ch	arges & Services	19,800	19,900	20,600	15,325

### GRAYSON COUNTY, TEXAS ENVIRONMENTAL HEALTH 2024 Proposed Budget

Account Number	Account Name	2024 Proposed Budget	2023 Revised Budget	2023 Original Budget	2022 Actual
408601-56250 408601-56650	LEASE PRINCIPAL EXPENSE LEASE INTEREST EXPENSE	650 50	650 50	0	561 1
Total Debt Serv	ice	700	700	0	562
Total Exper	nditures	571,431	508,671	508,671	428,379
Excess (Deficiency) of Revenues over Expenditures		(88,431)	(168,671)	(168,671)	(45,834)
Beginning Fund B	Balance	89,540	258,211	258,211	304,045
Ending Fund Balance		1,109	89,540	89,540	258,211

## GRAYSON COUNTY, TEXAS COMMUNICABLE DISEASE CONTROL 2024 Proposed Budget

Account Number	Account Name	2024 Proposed Budget	2023 Revised Budget	2023 Original Budget	2022 Actual
Account Number	Account Ivallie	Dudget	Duugei	Duagei	2022 Actual
409-44280	IMMUNIZATION CLINIC FEES	13,000	20,000	20,000	14,195
409-44285	FLU FEES	2,500	2,500	2,500	975
409-44320	LAB FEES & PRESCRIPTIONS	2,500	3,500	3,500	2,740
Total Fees		18,000	26,000	26,000	17,910
400 40070	TD ANGEODG IN	40.920	11.500	11.500	0
409-49970	TRANSFERS IN	40,820	11,500	11,500	0
Total Other Financing Sources		40,820	11,500	11,500	0
Total Revenues		58,820	37,500	37,500	17,910

### GRAYSON COUNTY, TEXAS COMMUNICABLE DISEASE CONTROL 2024 Proposed Budget

DEPT 601: COMMUNICABLE DISEASE CONTROL

Account Number         Account Name         Budget         Budget         2022 Actual           409601-51030         PERSONNEL SALARIES         17,468         12,287         12,287         3,766           409601-51030         PART-TIME         3,766         11,430         11,430         2,091           409601-52010         SOCIAL SECURITY TAXES         1,574         1,744         1,744         1,198           409601-52030         RETIREMENT         2,050         2,311         2,311         1,605           409601-52031         457 DEFERRED COMP EXPENSE         734         1,049         1,049         464           409601-52030         UNEMPLOYMENT COMPENSATION         34         50         50         27           409601-52030         WORKERS COMPENSATION         36         46         46         33           Total Personnel         29,242         31,343         31,343         21,892           409601-53100         OFFICE SUPPLIES         350         450         450         353           409601-53200         POSTAGE         250         450         450         186           409601-53300         OPERATING EXPENDITURES         500         300         300         301           4	DEI 1 001. COM	WICH THE DISTRIBLE CONTROL	2024 Proposed	2023 Revised	2023 Original	
A09601-51030   PERSONNEL SALARIES   17,468   12,287   12,287   13,768   409601-51080   PART-TIME   3,766   11,430   11,430   2,091   409601-52010   SOCIAL SECURITY TAXES   1,574   1,744   1,1744   1,198   409601-52020   GROUP HEALTH INSURANCE   3,560   2,426   2,426   2,706   409601-52031   457 DEFERRED COMP EXPENSE   734   1,049   1,049   464   409601-52031   457 DEFERRED COMP EXPENSE   734   1,049   1,049   464   409601-52031   457 DEFERRED COMP EXPENSE   734   1,049   1,049   464   409601-52050   WORKERS COMPENSATION   34   50   50   2.7   409601-52050   WORKERS COMPENSATION   56   46   46   33   7014 Dersonnel   29,242   31,343   31,343   21,892   409601-53100   OFFICE SUPPLIES   350   450   450   450   353   409601-53200   POSTAGE   250   450   450   450   353   409601-53350   DANTIORIAL   1,400   1,700   1,700   1,521   409601-53350   JANITORIAL   1,400   1,700   1,700   1,521   409601-53350   MEDICATIONS   5,000   9,500   9,500   5,128   409601-53450   MEDICATIONS   5,000   9,500   9,500   5,128   409601-54030   TRAINING & EDUCATION   100   100   100   0   409601-54030   TRAINING & EDUCATION   100   100   100   0   409601-54030   TRAINING & EDUCATION   100   100   100   0   409601-54200   PRINTING   25   50   50   50   0   409601-54300   LIABILITY INSURANCE   50   50   50   50   0   409601-54300   CONTRACT SERVICES   150   150   150   150   409601-54300   LIABILITY INSURANCE   50   50   50   50   0   409601-54400   PRINTING   25   50   50   50   0   409601-54400   PRINTING   25   50   50   50   0   409601-54400   PRINTING   25   50   50   50   50   0   409601-54400   PRINTING   25   50   50   50   50   0   409601-54400   CONTRACT SERVICES   250   250   250   250   250   26	Account Number	Account Name			•	2022 Actual
409601-51080         PART-TIME         3,766         11,430         11,430         2,091           409601-52010         SOCIAL SECURITY TAXES         1,574         1,744         1,744         1,744           409601-52020         GROUP HEALTH INSURANCE         3,560         2,426         2,426         2,706           409601-52030         RETIREMENT         2,050         2,311         2,311         1,605           409601-52040         UNEMPLOYMENT COMPENSATION         34         50         50         27           409601-52050         WORKERS COMPENSATION         56         46         46         33           Total Personnel         29,242         31,343         31,343         21,892           409601-53100         OFFICE SUPPLIES         350         450         450         450           409601-53300         OPERATING EXPENDITURES         500         300         300         351           409601-53300         OPERATING EXPENDITURES         500         450         450         186           409601-53300         OPERATING EXPENDITURES         500         300         300         351           409601-53300         MEDICAL SUPPLIES         500         400         1,700         1,700 <t< td=""><td></td><td>PERSONNEL SALARIES</td><td></td><td></td><td></td><td></td></t<>		PERSONNEL SALARIES				
409601-52020         GROUP HEALTH INSURANCE         3,560         2,426         2,426         2,050           409601-52030         RETIREMENT         2,050         2,311         2,311         1,605           409601-52031         457 DEFERRED COMP EXPENSE         734         1,049         1,049         464           409601-52040         UNEMPLOYMENT COMPENSATION         34         50         50         27           409601-52050         WORKERS COMPENSATION         56         46         46         33           Total Personnel         29,242         31,343         31,343         21,892           409601-53100         OFFICE SUPPLIES         350         450         450         450           409601-53200         POSTAGE         250         450         450         186           409601-53300         OPERATING EXPENDITURES         500         300         300         351           409601-53390         MEDICATIONS         5,000         9,500         9,500         5,128           409601-53450         MEDICAL SUPPLIES         500         600         600         227           Total Supplies & Materials         8,000         13,000         13,000         7,766           409601-544030<	409601-51080	PART-TIME	3,766			
409601-52030         RETIREMENT         2,050         2,311         2,311         1,605           409601-52031         457 DEFERRED COMP EXPENSE         734         1,049         1,049         464           409601-52040         UNEMPLOYMENT COMPENSATION         34         50         50         27           409601-52050         WORKERS COMPENSATION         56         46         46         33           Total Personnel         29,242         31,343         31,343         21,892           409601-53100         OFFICE SUPPLIES         350         450         450         353           409601-53200         POSTAGE         250         450         450         186           409601-53330         OPERATING EXPENDITURES         500         300         300         301           409601-53350         JANITORIAL         1,400         1,700         1,700         1,521           409601-53450         MEDICAL SUPPLIES         500         600         600         227           Total Supplies & Materials         8,000         13,000         3,000         7,766           409601-54030         TRAINING & EDUCATION         100         100         100         0           409601-544030         <	409601-52010	SOCIAL SECURITY TAXES	1,574	1,744	1,744	1,198
409601-52031         457 DEFERRED COMP EXPENSE         734         1,049         1,049         464           409601-52040         UNEMPLOYMENT COMPENSATION         34         50         50         27           409601-52050         WORKERS COMPENSATION         56         46         46         33           Total Personnel         29,242         31,343         31,343         21,892           409601-53100         OFFICE SUPPLIES         350         450         450         450         186           409601-53200         POSTAGE         250         450         450         450         186           409601-53300         OPERATING EXPENDITURES         500         300         300         301         351           409601-53330         MEDICATIONS         5,000         9,500         9,500         5,128           409601-53450         MEDICAL SUPPLIES         500         600         600         227           Total Supplies & Materials         8,000         13,000         13,000         7,766           409601-54030         TRAINING & EDUCATION         100         100         100         0           409601-544080         LOCAL TRAVEL         50         50         50         0	409601-52020	GROUP HEALTH INSURANCE	3,560	2,426	2,426	2,706
409601-52040         UNEMPLOYMENT COMPENSATION         34         50         50         27           409601-52050         WORKERS COMPENSATION         56         46         46         33           Total Personnel         29,242         31,343         31,343         21,892           409601-53100         OFFICE SUPPLIES         350         450         450         353           409601-53200         POSTAGE         250         450         450         450         186           409601-53300         OPERATING EXPENDITURES         500         300         300         351           409601-53350         JANITORIAL         1,400         1,700         1,700         1,521           409601-53450         MEDICAL SUPPLIES         500         600         600         227           Total Supplies & Materials         8,000         13,000         13,000         7,766           409601-54030         TRAINING & EDUCATION         100         100         100         0           409601-54080         LOCAL TRAVEL         50         50         50         0           409601-54100         PRINTING         25         50         50         0           409601-54200         PRINTING	409601-52030	RETIREMENT	2,050	2,311	2,311	1,605
409601-52050 NORKERS COMPENSATION         56         46         46         33           Total Personnel         29,242         31,343         31,343         21,892           409601-53100 OFFICE SUPPLIES         350         450         450         353           409601-53200 POSTAGE         250         450         450         186           409601-53300 OPERATING EXPENDITURES         500         300         300         351           409601-53350 JANITORIAL         1,400         1,700         1,700         1,521           409601-53390 MEDICATIONS         5,000         9,500         9,500         5,128           409601-53450 MEDICAL SUPPLIES         500         600         600         227           Total Supplies & Materials         8,000         13,000         13,000         7,766           409601-54030 TRAINING & EDUCATION         100         100         10         0           409601-54080 LOCAL TRAVEL         50         50         50         0           409601-54180 ADVERTISING         100         200         20         0           409601-54200 PRINTING         25         50         50         0           409601-54300 LIABILITY INSURANCE         50         50         50 <td>409601-52031</td> <td>457 DEFERRED COMP EXPENSE</td> <td>734</td> <td>1,049</td> <td>1,049</td> <td>464</td>	409601-52031	457 DEFERRED COMP EXPENSE	734	1,049	1,049	464
Total Personnel         29,242         31,343         31,343         21,892           409601-53100         OFFICE SUPPLIES         350         450         450         353           409601-53200         POSTAGE         250         450         450         186           409601-53300         OPERATING EXPENDITURES         500         300         300         351           409601-53390         MEDICATIONS         5,000         9,500         9,500         5,128           409601-53450         MEDICAL SUPPLIES         500         600         600         227           Total Supplies & Materials         8,000         13,000         13,000         7,766           409601-54030         TRAINING & EDUCATION         100         100         100         0           409601-54180         LOCAL TRAVEL         50         50         50         0           409601-54180         ADVERTISING         100         200         200         0           409601-54200         PRINTING         25         50         50         0           409601-54340         DUES & PUBLICATIONS         50         100         100         80           409601-54340         LIABILITY INSURANCE         50	409601-52040	UNEMPLOYMENT COMPENSATION	34	50	50	27
A09601-53100 OFFICE SUPPLIES   350	409601-52050	WORKERS COMPENSATION	56	46	46	33
409601-53200         POSTAGE         250         450         450         186           409601-53300         OPERATING EXPENDITURES         500         300         300         351           409601-53350         JANITORIAL         1,400         1,700         1,700         1,521           409601-53390         MEDICAL SUPPLIES         5,000         9,500         9,500         5,128           409601-53450         MEDICAL SUPPLIES         500         600         600         227           Total Supplies & Materials         8,000         13,000         13,000         7,766           409601-54030         TRAINING & EDUCATION         100         100         100         0           409601-54408         LOCAL TRAVEL         50         50         50         0           409601-54180         ADVERTISING         100         200         200         0           409601-54200         PRINTING         25         50         50         0           409601-54210         DUES & PUBLICATIONS         50         100         100         80           409601-54300         LIABILITY INSURANCE         50         50         50         0           409601-54540         CONTRACT SERVICES <td>Total Personne</td> <td>1</td> <td>29,242</td> <td>31,343</td> <td>31,343</td> <td>21,892</td>	Total Personne	1	29,242	31,343	31,343	21,892
409601-53300         OPERATING EXPENDITURES         500         300         300         351           409601-53350         JANITORIAL         1,400         1,700         1,700         1,521           409601-53390         MEDICATIONS         5,000         9,500         9,500         5,128           409601-53450         MEDICAL SUPPLIES         500         600         600         227           Total Supplies & Materials         8,000         13,000         13,000         7,766           409601-54030         TRAINING & EDUCATION         100         100         100         0           409601-54080         LOCAL TRAVEL         50         50         50         0           409601-54180         ADVERTISING         100         200         20         0           409601-54200         PRINTING         25         50         50         0           409601-54220         DUES & PUBLICATIONS         50         100         100         80           409601-54340         CONTRACT SERVICES         50         50         50         0           409601-54410         LAB & X-RAY SERVICES         250         250         250         0           409601-54520         TELEPHONE	409601-53100	OFFICE SUPPLIES	350	450	450	353
409601-53350         JANITORIAL         1,400         1,700         1,700         1,521           409601-53390         MEDICATIONS         5,000         9,500         9,500         5,128           409601-53450         MEDICAL SUPPLIES         500         600         600         227           Total Supplies & Materials         8,000         13,000         13,000         7,766           409601-54030         TRAINING & EDUCATION         100         100         100         0           409601-54080         LOCAL TRAVEL         50         50         50         0           409601-54180         ADVERTISING         100         200         200         0           409601-54200         PRINTING         25         50         50         0           409601-54220         DUES & PUBLICATIONS         50         100         100         80           409601-54300         LIABILITY INSURANCE         50         50         50         0           409601-54340         CONTRACT SERVICES         150         150         150         150           409601-54520         TELEPHONE         350         350         350         326           409601-54540         UTILLITIES	409601-53200	POSTAGE	250	450	450	186
409601-53390         MEDICATIONS         5,000         9,500         9,500         5,128           409601-53450         MEDICAL SUPPLIES         500         600         600         227           Total Supplies & Materials         8,000         13,000         13,000         7,766           409601-54030         TRAINING & EDUCATION         100         100         100         0           409601-54080         LOCAL TRAVEL         50         50         50         0           409601-54180         ADVERTISING         100         200         200         0           409601-54200         PRINTING         25         50         50         0           409601-54220         DUES & PUBLICATIONS         50         100         100         80           409601-54300         LIABILITY INSURANCE         50         50         50         0           409601-54340         CONTRACT SERVICES         150         150         150         150           409601-54520         TELEPHONE         350         350         350         326           409601-54540         UTILITIES         1,600         1,500         1,500         1,675           409601-54600         EQUIPMENT RENTAL	409601-53300	OPERATING EXPENDITURES	500	300	300	351
409601-53450         MEDICAL SUPPLIES         500         600         600         227           Total Supplies & Materials         8,000         13,000         13,000         7,766           409601-54030         TRAINING & EDUCATION         100         100         100         0           409601-54080         LOCAL TRAVEL         50         50         50         0           409601-54180         ADVERTISING         100         200         200         0           409601-54200         PRINTING         25         50         50         0           409601-54220         DUES & PUBLICATIONS         50         100         100         80           409601-54300         LIABILITY INSURANCE         50         50         50         0           409601-54340         CONTRACT SERVICES         150         150         150         150           409601-54520         TELEPHONE         350         350         350         326           409601-54520         TELEPHONE         350         350         350         326           409601-54540         UTILITIES         1,600         1,500         1,500         1,675           409601-54600         EQUIPMENT RENTAL         0 <td>409601-53350</td> <td>JANITORIAL</td> <td>1,400</td> <td>1,700</td> <td>1,700</td> <td>1,521</td>	409601-53350	JANITORIAL	1,400	1,700	1,700	1,521
Total Supplies & Materials         8,000         13,000         13,000         7,766           409601-54030         TRAINING & EDUCATION         100         100         100         0           409601-54080         LOCAL TRAVEL         50         50         50         0           409601-54180         ADVERTISING         100         200         200         0           409601-54200         PRINTING         25         50         50         0           409601-54220         DUES & PUBLICATIONS         50         100         100         80           409601-54300         LIABILITY INSURANCE         50         50         50         0           409601-54340         CONTRACT SERVICES         150         150         150         150           409601-54410         LAB & X-RAY SERVICES         250         250         250         0           409601-54520         TELEPHONE         350         350         350         326           409601-54540         UTILITIES         1,600         1,500         1,500         1,675           409601-54600         EQUIPMENT RENTAL         0         0         350         (123)           Total Other Charges & Services         2,725	409601-53390	MEDICATIONS	5,000	9,500	9,500	5,128
409601-54030         TRAINING & EDUCATION         100         100         100         0           409601-54080         LOCAL TRAVEL         50         50         50         0           409601-54180         ADVERTISING         100         200         200         0           409601-54200         PRINTING         25         50         50         50           409601-54220         DUES & PUBLICATIONS         50         100         100         80           409601-54300         LIABILITY INSURANCE         50         50         50         50         0           409601-54340         CONTRACT SERVICES         150         150         150         150           409601-54410         LAB & X-RAY SERVICES         250         250         250         0           409601-54520         TELEPHONE         350         350         350         326           409601-54540         UTILITIES         1,600         1,500         1,500         1,675           409601-54600         EQUIPMENT RENTAL         0         0         350         (123)           Total Other Charges & Services         2,725         2,800         3,150         2,108           409601-56650         LEASE PRI	409601-53450	MEDICAL SUPPLIES	500	600	600	227
409601-54080         LOCAL TRAVEL         50         50         50         0           409601-54180         ADVERTISING         100         200         200         0           409601-54200         PRINTING         25         50         50         0           409601-54220         DUES & PUBLICATIONS         50         100         100         80           409601-54300         LIABILITY INSURANCE         50         50         50         0           409601-54340         CONTRACT SERVICES         150         150         150         150           409601-54410         LAB & X-RAY SERVICES         250         250         250         0           409601-54520         TELEPHONE         350         350         350         326           409601-54540         UTILITIES         1,600         1,500         1,500         1,675           409601-54600         EQUIPMENT RENTAL         0         0         350         3150         2,108           409601-56250         LEASE PRINCIPAL EXPENSE         250         300         3,150         2,108           409601-56650         LEASE INTEREST EXPENSE         50         50         0         0           Total Debt Service <td>Total Supplies</td> <td>&amp; Materials</td> <td>8,000</td> <td>13,000</td> <td>13,000</td> <td>7,766</td>	Total Supplies	& Materials	8,000	13,000	13,000	7,766
409601-54180         ADVERTISING         100         200         200         0           409601-54200         PRINTING         25         50         50         0           409601-54220         DUES & PUBLICATIONS         50         100         100         80           409601-54300         LIABILITY INSURANCE         50         50         50         50         0           409601-54340         CONTRACT SERVICES         150         150         150         150         150           409601-54410         LAB & X-RAY SERVICES         250         250         250         0         0         0           409601-54520         TELEPHONE         350         350         350         326         0         1,500         1,500         1,675           409601-54540         UTILITIES         1,600         1,500         1,500         1,500         1,675           409601-54600         EQUIPMENT RENTAL         0         0         350         (123)           Total Other Charges & Services         2,725         2,800         3,150         2,108           409601-5650         LEASE PRINCIPAL EXPENSE         50         50         0         0           409601-56650	409601-54030	TRAINING & EDUCATION	100	100	100	0
409601-54200         PRINTING         25         50         50         0           409601-54220         DUES & PUBLICATIONS         50         100         100         80           409601-54300         LIABILITY INSURANCE         50         50         50         0           409601-54340         CONTRACT SERVICES         150         150         150         150           409601-54410         LAB & X-RAY SERVICES         250         250         250         0           409601-54520         TELEPHONE         350         350         350         326           409601-54540         UTILITIES         1,600         1,500         1,500         1,675           409601-54600         EQUIPMENT RENTAL         0         0         350         (123)           Total Other Charges & Services         2,725         2,800         3,150         2,108           409601-56250         LEASE PRINCIPAL EXPENSE         250         300         0         268           409601-56650         LEASE INTEREST EXPENSE         50         50         0         0           Total Debt Service         300         350         0         268	409601-54080	LOCAL TRAVEL	50	50	50	0
409601-54220         DUES & PUBLICATIONS         50         100         100         80           409601-54300         LIABILITY INSURANCE         50         50         50         0           409601-54340         CONTRACT SERVICES         150         150         150         150           409601-54410         LAB & X-RAY SERVICES         250         250         250         0           409601-54520         TELEPHONE         350         350         350         326           409601-54540         UTILITIES         1,600         1,500         1,500         1,675           409601-54600         EQUIPMENT RENTAL         0         0         350         (123)           Total Other Charges & Services         2,725         2,800         3,150         2,108           409601-56250         LEASE PRINCIPAL EXPENSE         250         300         0         268           409601-56650         LEASE INTEREST EXPENSE         50         50         0         0           Total Debt Service         300         350         0         268	409601-54180	ADVERTISING	100	200	200	0
409601-54300         LIABILITY INSURANCE         50         50         50         0           409601-54340         CONTRACT SERVICES         150         150         150         150           409601-54410         LAB & X-RAY SERVICES         250         250         250         0           409601-54520         TELEPHONE         350         350         350         326           409601-54540         UTILITIES         1,600         1,500         1,500         1,675           409601-54600         EQUIPMENT RENTAL         0         0         350         (123)           Total Other Charges & Services         2,725         2,800         3,150         2,108           409601-56250         LEASE PRINCIPAL EXPENSE         250         300         0         268           409601-56650         LEASE INTEREST EXPENSE         50         50         0         0           Total Debt Service         300         350         0         268	409601-54200	PRINTING	25	50	50	0
409601-54340         CONTRACT SERVICES         150         150         150           409601-54410         LAB & X-RAY SERVICES         250         250         250         0           409601-54520         TELEPHONE         350         350         350         326           409601-54540         UTILITIES         1,600         1,500         1,500         1,675           409601-54600         EQUIPMENT RENTAL         0         0         350         (123)           Total Other Charges & Services         2,725         2,800         3,150         2,108           409601-56250         LEASE PRINCIPAL EXPENSE         250         300         0         268           409601-56650         LEASE INTEREST EXPENSE         50         50         0         0           Total Debt Service         300         350         0         268	409601-54220	DUES & PUBLICATIONS	50	100	100	80
409601-54410       LAB & X-RAY SERVICES       250       250       250       0         409601-54520       TELEPHONE       350       350       350       326         409601-54540       UTILITIES       1,600       1,500       1,500       1,675         409601-54600       EQUIPMENT RENTAL       0       0       350       (123)         Total Other Charges & Services       2,725       2,800       3,150       2,108         409601-56250       LEASE PRINCIPAL EXPENSE       250       300       0       268         409601-56650       LEASE INTEREST EXPENSE       50       50       0       0         Total Debt Service       300       350       0       268	409601-54300	LIABILITY INSURANCE	50	50	50	0
409601-54520         TELEPHONE         350         350         350         326           409601-54540         UTILITIES         1,600         1,500         1,500         1,675           409601-54600         EQUIPMENT RENTAL         0         0         350         (123)           Total Other Charges & Services         2,725         2,800         3,150         2,108           409601-56250         LEASE PRINCIPAL EXPENSE         250         300         0         268           409601-56650         LEASE INTEREST EXPENSE         50         50         0         0           Total Debt Service         300         350         0         268	409601-54340	CONTRACT SERVICES	150	150	150	150
409601-54540         UTILITIES         1,600         1,500         1,500         1,675           409601-54600         EQUIPMENT RENTAL         0         0         350         (123)           Total Other Charges & Services         2,725         2,800         3,150         2,108           409601-56250         LEASE PRINCIPAL EXPENSE         250         300         0         268           409601-56650         LEASE INTEREST EXPENSE         50         50         0         0           Total Debt Service         300         350         0         268	409601-54410	LAB & X-RAY SERVICES	250	250	250	0
409601-54600         EQUIPMENT RENTAL         0         0         350         (123)           Total Other Charges & Services         2,725         2,800         3,150         2,108           409601-56250         LEASE PRINCIPAL EXPENSE         250         300         0         268           409601-56650         LEASE INTEREST EXPENSE         50         50         0         0           Total Debt Service         300         350         0         268	409601-54520	TELEPHONE	350	350	350	326
Total Other Charges & Services         2,725         2,800         3,150         2,108           409601-56250         LEASE PRINCIPAL EXPENSE         250         300         0         268           409601-56650         LEASE INTEREST EXPENSE         50         50         0         0           Total Debt Service         300         350         0         268	409601-54540	UTILITIES	1,600	1,500	1,500	1,675
409601-56250       LEASE PRINCIPAL EXPENSE       250       300       0       268         409601-56650       LEASE INTEREST EXPENSE       50       50       0       0         Total Debt Service       300       350       0       268	409601-54600	EQUIPMENT RENTAL	0	0	350	(123)
409601-56650         LEASE INTEREST EXPENSE         50         50         0         0           Total Debt Service         300         350         0         268	Total Other Ch	arges & Services	2,725	2,800	3,150	2,108
Total Debt Service         300         350         0         268	409601-56250	LEASE PRINCIPAL EXPENSE	250	300	0	268
Total Debt Service 300 350 0 268	409601-56650	LEASE INTEREST EXPENSE	50	50	0	0
Total Communicable Disease Expenditures 40,267 47,493 47,493 32,034	Total Debt Serv	ice			0	268
	Total Comn	nunicable Disease Expenditures	40,267	47,493	47,493	32,034

### GRAYSON COUNTY, TEXAS COMMUNICABLE DISEASE CONTROL 2024 Proposed Budget

DEPT 602: FLU

		2024 Proposed	2023 Revised	2023 Original	
Account Number	Account Name	Budget	Budget	Budget	2022 Actual
409602-51030	ASSISTANTS	5,022	8,452	8,452	4,317
409602-51080	PART-TIME	267	0	0	205
409602-52010	SOCIAL SECURITY TAXES	392	621	621	341
409602-52020	GROUP HEALTH INSURANCE	1,024	1,669	1,669	968
409602-52030	RETIREMENT	511	823	823	459
409602-52031	457 DEFERRED COMP EXPENSE	183	374	374	161
409602-52040	UNEMPLOYMENT COMPENSATION	8	18	18	7
409602-52050	WORKERS COMPENSATION	14	16	16	10
Total Personne	1	7,421	11,973	11,973	6,468
409602-53100	OFFICE SUPPLIES	50	50	50	0
409602-53200	POSTAGE	20	25	25	0
409602-53300	OPERATING EXPENSES	75	75	75	0
409602-53390	MEDICATIONS	3,000	5,000	5,000	1,800
409602-53450	MEDICAL SUPPLIES	500	700	700	0
Total Supplies	& Materials	3,645	5,850	5,850	1,800
409602-54080	LOCAL TRAVEL	100	150	150	11
409602-54180	ADVERTISING	25	25	25	0
409602-54540	UTILITIES	25	25	25	0
409602-54600	EQUIPMENT RENTAL	35	35	35	0
Total Other Ch	arges & Services	185	235	235	11
Total FLU I	Expenditures	11,251	18,058	18,058	8,279
Total Expen	aditures	51,518	65,551	65,551	40,313
Excess (Deficienc	y) of Revenues over Expenditures	7,302	(28,051)	(28,051)	(22,403)
Beginning Fund B	alance	(7,294)	20,757	20,757	43,160
Ending Fund Bala	nce	8	(7,294)	(7,294)	20,757

#### GRAYSON COUNTY, TEXAS STATE TUBERCULOSIS CONTROL GRANT 2024 Proposed Budget

Account Number	Account Name	2024 Proposed Budget	2023 Revised Budget	2023 Original Budget	2022 Actual
410-44070 Total Intergover	STATE CONTRACT	28,846 28,846	28,832 28,832	28,832 28,832	16,751 16,751
410-44200 Total Fees	PATIENT FEES	250 250	250 250	250 250	330 330
410-49970 Total Other Fina	TRANSFERS IN	0	0	0	2,216 2,216
Total Revenues	<u> </u>	29,096	29,082	29,082	19,297

#### GRAYSON COUNTY, TEXAS STATE TUBERCULOSIS CONTROL GRANT 2024 Proposed Budget

Account Number	Account Name	2024 Proposed Budget	2023 Revised Budget	2023 Original Budget	2022 Actual
410601-51030	PERSONNEL SALARIES	12,875	14,192	14,192	13,057
410601-51080	PART-TIME	774	0	0	120
410601-51080	SOCIAL SECURITY TAXES	1,012	1,043	1,043	974
410601-52020	GROUP HEALTH INSURANCE	2,624	2,803	2,803	2,603
410601-52030	RETIREMENT	1,317	1,383	1,383	1,341
410601-52031	457 DEFERRED COMP EXPENSE	472	628	628	582
410601-52040	UNEMPLOYMENT COMPENSATION	22	30	30	23
410601-52050	WORKERS COMPENSATION	36	28	28	27
Total Personnel	WORKERS COM ENGRITOR	19,132	20,107	20,107	18,727
Total Tersonner		17,132	20,107	20,107	10,727
410601-53100	OFFICE SUPPLIES	50	58	58	0
410601-53300	OPERATING EXPENDITURES	400	424	424	400
Total Supplies &	& Materials	450	482	482	400
11					
410601-54340	CONTRACT SERVICES	2,000	2,000	2,000	613
410601-54410	LAB & X-RAY SERVICES	440	600	600	275
410601-54430	CLINIC FEES	150	200	200	0
410601-54600	EQUIPMENT RENTAL	15	0	0	2
Total Other Cha	arges & Services	2,605	2,800	2,800	890
Total Exper	nditures	22,187	23,389	23,389	20,017
Excess (Deficienc	y) of Revenues over Expenditures	6,909	5,693	5,693	(720)
Beginning Fund B	Salance	5,693	0	0	720
Ending Fund Bala	nce	12,602	5,693	5,693	0

### GRAYSON COUNTY, TEXAS FEDERAL TUBERCULOSIS CONTROL GRANT 2024 Proposed Budget

Account Number	Account Name	2024 Proposed Budget	2023 Revised Budget	2023 Original Budget	2022 Actual
411-43200 Total Intergover	FEDERAL GRANT REVENUE	12,808 12,808	15,583 15,583	15,583 15,583	16,860 16,860
411-49970 Total Other Fina	TRANSFERS IN ancing Sources	7,080 7,080	0	0	3,352 3,352
Total Revenues		19,888	15,583	15,583	20,212

#### GRAYSON COUNTY, TEXAS FEDERAL TUBERCULOSIS CONTROL GRANT 2024 Proposed Budget

Account Number	Account Name	2024 Proposed Budget	2023 Revised Budget	2023 Original Budget	2022 Actual
411601-51030 411601-52010	PERSONNEL SALARIES SOCIAL SECURITY TAXES	12,914 958	8,679 638	8,679 638	12,328 866
411601-52020 411601-52030 411601-52031	GROUP HEALTH INSURANCE RETIREMENT 457 DEFERRED COMP EXPENSE	2,632 1,246 446	1,714 846 384	1,714 846 384	2,116 1,285 827
411601-52040 411601-52050	UNEMPLOYMENT COMPENSATION WORKERS COMPENSATION	21 34	18 17	18 17	21 26
Total Personnel		18,251	12,296	12,296	17,469
411601-53300 Total Supplies &	OPERATING EXPENDITURES & Materials	119 119	197 197	197 197	363 363
411601-54340 Total Other Cha	CONTRACT SERVICES rges & Services	1,200 1,200	3,400 3,400	3,400 3,400	2,400 2,400
Total Exper	nditures	19,570	15,893	15,893	20,232
Excess (Deficienc	y) of Revenues over Expenditures	318	(310)	(310)	(20)
Beginning Fund B	alance	(310)	0	0	20
Ending Fund Bala	nce	8	(310)	(310)	0

# GRAYSON COUNTY, TEXAS PUBLIC HEALTH EMERGENCY PREPAREDNESS 2024 Proposed Budget

Account Number	Account Name	2024 Proposed Budget	2023 Revised Budget	2023 Original Budget	2022 Actual
412-44080	STATE CONTRACT	115,872	115,872	115,872	124,345
Total Intergovern	mental	115,872	115,872	115,872	124,345
412-49970	TRANSFERS IN	11,450	0	0	0
Total Other Financing Sources		11,450	0	0	0
Total Revenues		127,322	115,872	115,872	124,345

# GRAYSON COUNTY, TEXAS PUBLIC HEALTH EMERGENCY PREPAREDNESS 2024 Proposed Budget

		2024 Proposed	2023 Revised	2023 Original	
Account Number	Account Name	Budget	Budget	Budget	2022 Actual
412601-51030	PERSONNEL SALARIES	77,336	66,246	66,246	83,131
412601-51080	PART-TIME	1,548	0	0	240
412601-52010	SOCIAL SECURITY TAXES	5,849	4,870	4,870	6,062
412601-52020	GROUP HEALTH INSURANCE	15,762	13,082	13,082	15,144
412601-52030	RETIREMENT	7,614	6,454	6,454	8,347
412601-52031	457 DEFERRED COMP EXPENSE	2,726	2,931	2,931	2,447
412601-52040	UNEMPLOYMENT COMPENSATION	126	139	139	147
412601-52050	WORKERS COMPENSATION	208	129	129	141
Total Personnel		111,169	93,851	93,851	115,659
412601-53100	OFFICE SUPPLIES	3,457	1,705	1,705	710
412601-53300	OPERATING EXPENDITURES	1,000	1,000	1,000	859
412601-53350	JANITORIAL	1,656	1,656	1,656	1,414
412601-53750	SMALL EQUIPMENT	2,164	2,600	2,600	0
412601-53900	INDIRECT EXPENSES	0	0	0	0
Total Supplies &	z Materials	8,277	6,961	6,961	2,983
412601-54030	TRAINING & EDUCATION	3,303	3,890	3,890	343
412601-54080	LOCAL TRAVEL	345	156	156	14
412601-54340	CONTRACT SERVICES	6,000	6,000	6,000	6,000
412601-54520	TELEPHONE	1,596	1,596	1,596	1,580
412601-54540	UTILITIES	1,560	1,560	1,560	1,483
412601-54600	EQUIPMENT RENTAL	200	200	1,100	(201)
Total Other Cha	rges & Services	13,004	13,402	14,302	9,219
412601-56250	LEASE PRINCIPAL EXPENSE	800	800	0	246
412601-56650	LEASE INTEREST EXPENSE	100	100	0	0
Total Debt Serv	ice	900	900	0	246
Total Expen	ditures	133,350	115,114	115,114	128,107
Excess (Deficiency	y) of Revenues over Expenditures	(6,028)	758	758	(3,762)
Beginning Fund B	alance	6,043	5,285	5,285	9,047
Ending Fund Bala	nce	15	6,043	6,043	5,285

#### GRAYSON COUNTY, TEXAS IMMUNIZATION FUND 2024 Proposed Budget

Account Number	Account Name	2024 Proposed Budget	2023 Revised Budget	2023 Original Budget	2022 Actual
415-44010	IMMUNIZATION GRANT	10,000	12,000	12,000	10,304
415-44150 Total Interes	MEDICAID overnmental	2,300 12,300	2,500 14,500	2,500 14,500	3,273 13,577
Total Intels			11,500	11,500	13,577
415-47000	PATIENT FEES	10,000	9,000	9,000	8,520
Total Fees		10,000	9,000	9,000	8,520
415-49970	TRANSFERS IN	49,520	39,540	33,500	20,370
Total Other	Financing Sources	49,520	39,540	33,500	20,370
Total Reven	nues	71,820	63,040	57,000	42,467

# GRAYSON COUNTY, TEXAS IMMUNIZATION FUND 2024 Proposed Budget

		2024 Proposed	2023 Revised	2023 Original	
Account Number	Account Name	Budget	Budget	Budget	2022 Actual
415601-51030	PERSONNEL SALARIES	26,055	36,485	36,485	22,879
415601-51080	PART-TIME	18,950	0	0	3,110
415601-52010	SOCIAL SECURITY TAXES	3,337	2,682	2,682	1,963
415601-52020	GROUP HEALTH INSURANCE	5,310	7,205	7,205	3,484
415601-52030	RETIREMENT	4,344	3,555	3,555	2,590
415601-52031	457 DEFERRED COMP EXPENSE	1,555	1,614	1,614	506
415601-52040	UNEMPLOYMENT COMPENSATION	72	77	77	43
415601-52050	WORKERS COMPENSATION	119	71	71	56
Total Personne	1	59,742	51,689	51,689	34,631
415601-53100	OFFICE SUPPLIES	600	600	600	705
415601-53200	POSTAGE	100	150	150	14
415601-53300	OPERATING EXPENDITURES	4,000	4,500	4,500	2,963
415601-53350	JANITORIAL	1,000	1,100	1,100	890
415601-53390	MEDICATIONS	200	200	200	250
415601-53450	MEDICAL SUPPLIES	1,300	1,700	1,700	1,197
415601-53750	SMALL EQUIPMENT	2,000	0	0	0
Total Supplies	& Materials	9,200	8,250	8,250	6,019
415601-54000	PROFESSIONAL SERVICES				
415601-54030	TRAINING & EDUCATION	200	200	200	0
415601-54080	LOCAL TRAVEL	400	500	500	244
415601-54200	PRINTING	25	50	50	0
415601-54300	LIABILITY INSURANCE	100	200	200	111
415601-54520	TELEPHONE	600	600	600	635
415601-54540	UTILITIES	850	850	850	878
415601-54600	EQUIPMENT RENTAL	500	500	700	564
Total Other Ch	arges & Services	2,675	2,900	3,100	2,432
415601-56250	LEASE PRINCIPAL EXPENSE	200	200	0	152
Total Debt Serv	ice	200	200	0	152
Total Exper	nditures	71,817	63,039	63,039	43,234
Excess (Deficienc	y) of Revenues over Expenditures	3	1	(6,039)	(767)
Beginning Fund B	alance	1	(0)	(0)	767
Ending Fund Bala	nce	4	1	(6,039)	(0)

#### GRAYSON COUNTY, TEXAS COVID-19 CONFINEMENT GRANT FUND 2024 Proposed Budget

Account Number	Account Name	2024 Proposed Budget	2023 Revised Budget	2023 Original Budget	2022 Actual
418-44070	STATE GRANT REVENUE	369,217	235,679	0	0
	governmental	369,217	235,679	0	0
Total Reven	nues	369,217	235,679	0	0
418580-51030	PERSONNEL SALARIES	91,182	87.186	0	0
418580-51080	PART-TIME	4,720	0,,100	0	0
418580-52010	SOCIAL SECURITY TAXES	9,295	6,670	0	0
418580-52020	GROUP HEALTH INSURANCE	25,595	27,016	0	0
418580-52030	RETIREMENT	12,191	8,720	0	0
418580-52031	457 DEFERRED COMP EXPENSE	3,223	5,800	0	0
418580-52040	UNEMPLOYMENT COMPENSATION	202	150	0	0
418580-52050	WORKERS COMPENSATION	1,254	1,270	0	0
Total Personne	el	147,662	136,812	0	0
418580-53300	OPERATING EXPENDITURES	31,789	67,191	0	0
Total Supplies	& Materials	31,789	67,191	0	0
418580-54340	CONTRACT SERVICES	6,100	5,800	0	0
418580-54520	TELEPHONE	2,000	1,800	0	0
Total Other Ch	narges & Services	8,100	7,600	0	0
418580-55100	IMPROVEMENTS	181,666	0	0	0
418580-55200	EQUIPMENT	0	24,076	0	0
Total Capital		181,666	24,076	0	0
Total Exper	nditures	369,217	235,679	0	0
Excess (Deficienc	ey) of Revenues over Expenditures	0	0	0	0
Beginning Fund E	Balance	0	0	0	0
Ending Fund Bala	ance	0	0	0	0

# GRAYSON COUNTY, TEXAS COVID-19 VACCINATION FUND 2024 Proposed Budget

Account Number	Account Name	2024 Proposed Budget	2023 Revised Budget	2023 Original Budget	2022 Actual
410 42000	CTATE CDANT DEVENUE	277 071	600 201	600 201	172.020
419-43000	STATE GRANT REVENUE	277,071 277,071	690,301 690,301	690,301 690,301	172,929 172,929
rotai interg	governmental	2//,0/1	090,301	090,301	172,929
Total Reve	nues	277,071	690,301	690,301	172,929
419601-51030	PERSONNEL SALARIES	97,761	345,000	345,000	87,302
419601-51080	PART-TIME	34,486	77,000	77,000	21,790
419601-52010	SOCIAL SECURITY TAXES	9,806	31,000	31,000	8,102
419601-52020	GROUP HEALTH INSURANCE	19,925	68,000	68,000	17,164
419601-52030	RETIREMENT	12,765	43,000	43,000	10,999
419601-52031	457 DEFERRED COMP EXPENSE	4,570	16,000	16,000	3,399
419601-52040	UNEMPLOYMENT COMPENSATION	211	800	800	179
419601-52050	WORKERS COMPENSATION	348	1,501	1,501	226
Total Personne	el	179,872	582,301	582,301	149,161
419601-53300	OPERATING EXPENDITURES	11,000	15,000	15,000	1,478
419601-53750	SMALL EQUIPMENT	1,000	25,000	25,000	6,936
Total Supplies		12,000	40,000	40,000	8,414
419601-54080	LOCAL TRAVEL	8,000	8,000	8,000	13
419601-54340	CONTRACT SERVICES	45,250	50,000	50,000	3,000
	narges & Services	53,250	58,000	58,000	3,013
419601-55200	EQUIPMENT	1,000	10,000	10,000	3,605
Total Capital	EQUI MENT	1,000	10,000	10,000	3,605
Total Capital		1,000	10,000	10,000	3,003
Total Expe	nditures	246,122	690,301	690,301	164,193
Excess (Deficience	cy) of Revenues over Expenditures	30,949	0	0	8,736
Beginning Fund I	Balance	19,208	19,208	19,208	10,472
Ending Fund Bala	ance	50,157	19,208	19,208	19,208

#### GRAYSON COUNTY, TEXAS HEALTH DEPARTMENT CONTINGENCY 2024 Proposed Budget

Account Number	Account Name	2024 Proposed Budget	2023 Revised Budget	2023 Original Budget	2022 Actual
420-49000 INVI	ESTMENT EARNINGS	2,000	18.000	2.000	7,466
Total Investment Earn		2,000	18,000	2,000	7,466
Total Revenues		2,000	18,000	2,000	7,466
420601-53300 OPEI	RATING EXPENDITURES	45,000	20,000	45,000	0
Total Supplies & Mat	erials	45,000	20,000	45,000	0
Total Expenditures	3	45,000	20,000	45,000	0
Excess (Deficiency) of R	evenues over Expenditures	(43,000)	(2,000)	(43,000)	7,466
Beginning Fund Balance		68,824	70,824	70,824	63,358
Ending Fund Balance		25,824	68,824	27,824	70,824

#### GRAYSON COUNTY, TEXAS HEALTH - LOCAL PROVIDER PARTICIPATION FUND (LPPF) 2024 Proposed Budget

Account Number	Account Name	2024 Proposed Budget	2023 Revised Budget	2023 Original Budget	2022 Actual
450-44190	LPPF CONTRIBUTIONS	0	4,048,828	0	7,971,572
Total Miscellan		0	4,048,828	0	7,971,572
Total Rever	nues	0	4,048,828	0	7,971,572
450601-54452	INTERGOVERNMENTAL PAYMENTS	3,650,425	12,941,968	12,941,968	13,691,084
Total Other Ch	arges & Services	3,650,425	12,941,968	12,941,968	13,691,084
Total Exper	nditures	3,650,425	12,941,968	12,941,968	13,691,084
Excess (Deficienc	y) of Revenues over Expenditures	(3,650,425)	(8,893,140)	(12,941,968)	(5,719,512)
Beginning Fund B	alance	3,650,425	12,543,565	12,543,565	18,263,077
Ending Fund Bala	nce	0	3,650,425	(398,403)	12,543,565

<b>Ivenile Post Adjudication Services</b> - to account for the operations of Grayson Post (Juvenile Boot Camp). Funds are governed by Europe Board and fees charged to other counties for juvenile services at this facility fully support the operations.	d by

## GRAYSON COUNTY, TEXAS JUVENILE POST ADJUDICATION SERVICES 2024 Proposed Budget

Account Number	Account Name	2024 Proposed Budget	2023 Revised Budget	2023 Original Budget	2022 Actual
					_
500-43000	STATE GRANT REVENUE	116,000	0	0	0
500-43340	CONTRACT RESIDENTIAL	4,100,000	4,300,000	4,300,000	3,359,864
500-43350	STATE REIMBURSEMENT FOR FOOD	160,000	160,000	160,000	59,119
Total Intergover	rnmental	4,376,000	4,460,000	4,460,000	3,418,983
500-41800	LEASES REVENUE	76,000	78.000	0	78,307
500-49500	SALE OF FIXED ASSETS	70,000	0,000	0	178
500-49950	MISCELLANEOUS REVENUE	0	0	90,000	0
Total Miscellan	eous	76,000	78,000	90,000	78,485
500 40000	INIVIECTMENT E A DNINGC	0	0	0	222
500-49000	INVESTMENT EARNINGS	21.020	0	0	332
500-49200	INTEREST INCOME - LEASES	21,020	12,000	0	21,829
Total Investme	ent Earnings	21,020	12,000	0	22,161
Total Rever	nues	4,473,020	4,550,000	4,550,000	3,519,629

## GRAYSON COUNTY, TEXAS JUVENILE POST ADJUDICATION SERVICES 2024 Proposed Budget

A NT	A4 N	2024 Proposed	2023 Revised	2023 Original	2022 A street
Account Number	Account Name	Budget	Budget	Budget	2022 Actual
500545-51010	ELECTED OFFICIAL SALARIES	0	35,000	35,000	34,933
500545-51030	PERSONNEL SALARIES	2,153,089	1,849,472	1,874,472	1,528,593
500545-51050	COMPENSATORY TIME	15,000	0	0	0
500545-51080	PART TIME SALARIES	0	17,285	17,285	15,081
500545-52010	SOCIAL SECURITY TAXES	194,788	177,807	179,807	158,137
500545-52020	GROUP HEALTH INSURANCE	609,502	547,650	550,850	457,486
500545-52030	RETIREMENT	250,788	230,356	232,856	216,390
500545-52031	457 DEFERRED COMPENSATION	45,658	54,348	54,748	48,255
500545-52040	UNEMPLOYMENT INSURANCE	4,077	4,951	5,051	3,529
500545-52050	WORKERS COMPENSATION	28,637	29,419	29,519	24,798
Total Personne	1	3,301,539	2,946,288	2,979,588	2,487,202
500545-53100	OFFICE SUPPLIES	7,500	7,500	7,500	6,632
500545-53200	POSTAGE	500	200	200	47
500545-53300	OPERATING EXPENSES	26,250	25,175	25,000	27,861
500545-53350	JANITORIAL SUPPLIES	15,750	15,000	15,000	14,257
500545-53400	UNIFORMS	5,250	5,000	5,000	4,734
500545-53560	GAS, OIL, ETC.	14,000	10,000	10,000	13,317
500545-53585	VEHICLE MAINTENANCE	5,000	5,000	5,000	2,103
500545-53590	REPAIR & MAINTENANCE	0	0	0	18,598
500545-53670	BEDDING & LINENS	2,000	2,000	2,000	900
500545-53680	GROCERIES	45,000	82,500	45,000	36,482
500545-53685	GROCERIES - NATL SCHOOL LUNCH	180,000	160,000	160,000	173,696
500545-53750	SMALL EQUIPMENT	0	5,000	5,000	4,660
Total Supplies	& Materials	301,250	317,375	279,700	303,287

## GRAYSON COUNTY, TEXAS JUVENILE POST ADJUDICATION SERVICES 2024 Proposed Budget

500545-54000         PROFESSIONAL SERVICES         78,750         75,000         75,000         73,210           500545-54030         TRAINING & EDUCATION         15,000         15,000         15,000         15,000         10,000         10,000         10,000         10,000         10,000         10,000         10,000         1,000         23,760         500545-54420         MEDICAL         5,000         5,000         5,000         2,878         500545-54420         MISCELLANEOUS         0         0         0         2,128         500545-54420         MISCELLANEOUS         0         0         0         2,128         500545-54420         MILTITIES         10,000         80,000         80,000         80,000         9,2567         50545-5450         DEUITMENT RENAL         2,000         2,000         2,000         2,700         2,725	Account Number	Account Name	2024 Proposed Budget	2023 Revised Budget	2023 Original Budget	2022 Actual
500545-54030         TRAINING & EDUCATION         15,000         15,000         15,000         10,142           500545-54080         LOCAL TRAVEL         0         0         0         1,293           500545-54200         PRINTING         1,000         1,000         1,000         20           500545-54300         LIABILITY INSURANCE         49,140         42,000         42,000         23,760           500545-54490         MISCELLANEOUS         0         0         0         0         2,128           500545-54490         MISCELLANEOUS         0         0         0         0         2,932           500545-54500         TELEPHONE         4,000         4,000         4,000         2,932           500545-54540         UTILITIES         100,000         80,000         80,000         92,567           500545-54500         REPAIRS & MAINTENANCE         30,000         50,000         50,000         2,000         2,200         24,200         24,120         24,135         500545-54610         PROPERTY RENTAL         25,652         24,200         24,200         24,135         500545-54620         SERVICE CONTRACTS         7,500         7,500         7,500         7,500         50,050         50,055         500545-5510 </td <td></td> <td></td> <td></td> <td></td> <td></td> <td></td>						
500545-54030         TRAINING & EDUCATION         15,000         15,000         15,000         10,142           500545-54080         LOCAL TRAVEL         0         0         0         1,293           500545-54200         PRINTING         1,000         1,000         1,000         20           500545-54300         LIABILITY INSURANCE         49,140         42,000         42,000         23,760           500545-54490         MISCELLANEOUS         0         0         0         0         2,128           500545-54490         MISCELLANEOUS         0         0         0         0         2,932           500545-54500         TELEPHONE         4,000         4,000         4,000         2,932           500545-54540         UTILITIES         100,000         80,000         80,000         92,567           500545-54500         REPAIRS & MAINTENANCE         30,000         50,000         50,000         2,000         2,200         24,200         24,120         24,135         500545-54610         PROPERTY RENTAL         25,652         24,200         24,200         24,135         500545-54620         SERVICE CONTRACTS         7,500         7,500         7,500         7,500         50,050         50,055         500545-5510 </td <td>500545-54000</td> <td>PROFESSIONAL SERVICES</td> <td>78,750</td> <td>75,000</td> <td>75,000</td> <td>73,210</td>	500545-54000	PROFESSIONAL SERVICES	78,750	75,000	75,000	73,210
500545-54080         LOCAL TRAVEL         0         0         0         1,293           500545-54200         PRINTING         1,000         1,000         1,000         23,760           500545-54300         LIABILITY INSURANCE         49,140         42,000         42,000         23,760           500545-54420         MEDICAL         5,000         5,000         5,000         5,000         2,878           500545-54420         MISCELLANEOUS         0         0         0         0         2,128           500545-54520         TELEPHONE         4,000         4,000         4,000         2,932           500545-54540         UTILITIES         100,000         80,000         80,000         92,567           500545-54550         REPAIRS & MAINTENANCE         30,000         50,000         50,000         24,124           500545-54610         PROPERTY RENTAL         2,000         2,000         2,000         22,700         22,700         24,125           500545-54610         PROPERTY RENTAL         25,652         24,200         24,200         24,125           500545-54620         SERVICE CONTRACTS         7,500         7,500         7,500         7,500           500545-55100         IMPROVEMENTS </td <td></td> <td></td> <td></td> <td></td> <td></td> <td></td>						
500545-54300         LIABILITY INSURANCE         49,140         42,000         42,000         23,760           500545-54420         MEDICAL         5,000         5,000         5,000         2,878           500545-54490         MISCELLANEOUS         0         0         0         0         2,128           500545-54520         TELEPHONE         4,000         4,000         4,000         2,932           500545-54540         UTILITIES         100,000         80,000         80,000         92,567           500545-54550         REPAIRS & MAINTENANCE         30,000         50,000         50,000         2,700           500545-54610         PROPERTY RENTAL         2,000         2,000         2,000         278           500545-54610         PROPERTY RENTAL         25,652         24,200         24,200         24,135           500545-54620         SERVICE CONTRACTS         7,500         7,500         7,500         5,05           Total Other Charges & Services         318,042         305,700         305,700         263,152           500545-55100         IMPROVEMENTS         45,000         13,959         51,459         0           500545-55250         VEHICLES         0         64,000         64,000						
500545-54420         MEDICAL         5,000         5,000         5,000         2,878           500545-54490         MISCELLANEOUS         0         0         0         2,128           500545-54520         TELEPHONE         4,000         4,000         4,000         2,932           500545-54540         UTILITIES         100,000         80,000         80,000         92,567           500545-54550         REPAIRS & MAINTENANCE         30,000         50,000         50,000         24,124           500545-54600         EQUIPMENT RENTAL         2,000         2,000         24,000         24,125           500545-54610         PROPERTY RENTAL         25,652         24,200         24,200         24,135           500545-54620         SERVICE CONTRACTS         7,500         7,500         7,500         5,05           Total Other Charges & Services         318,042         305,700         305,700         263,152           500545-55100         IMPROVEMENTS         45,000         13,959         51,459         0           500545-55200         EQUIPMENT         32,000         47,644         47,572         0           500545-55250         VEHICLES         0         64,000         64,000         0 <td>500545-54200</td> <td>PRINTING</td> <td>1,000</td> <td>1,000</td> <td>1,000</td> <td>0</td>	500545-54200	PRINTING	1,000	1,000	1,000	0
500545-54490         MISCELLANEOUS         0         0         0         2,128           500545-54520         TELEPHONE         4,000         4,000         4,000         2,932           500545-54540         UTILITIES         100,000         80,000         80,000         92,567           500545-54550         REPAIRS & MAINTENANCE         30,000         50,000         50,000         24,124           500545-54600         EQUIPMENT RENTAL         2,000         2,000         2,000         24,200         24,200         24,135           500545-54620         SERVICE CONTRACTS         7,500         7,500         7,500         5,705           Total Other Charges & Services         318,042         305,700         305,700         263,152           500545-55200         EQUIPMENT         32,000         47,644         47,572         0           500545-55250         VEHICLES         0         64,000         64,000         0           Total Capital Outlay         77,000         125,603         163,031         0           500750-56600         DEBT SERVICE INTEREST         49,886         52,776         52,776         55,553           Total Debt Service         49,886         52,776         52,776         5	500545-54300	LIABILITY INSURANCE	49,140	42,000	42,000	23,760
500545-54520         TELEPHONE         4,000         4,000         4,000         2,932           500545-54540         UTILITIES         100,000         80,000         80,000         92,567           500545-54550         REPAIRS & MAINTENANCE         30,000         50,000         50,000         24,124           500545-54600         EQUIPMENT RENTAL         2,000         2,000         24,000         24,135           500545-54610         PROPERTY RENTAL         25,652         24,200         24,200         24,135           500545-54620         SERVICE CONTRACTS         7,500         7,500         7,500         5,705           Total Other Charges & Services         318,042         305,700         305,700         263,152           500545-55100         IMPROVEMENTS         45,000         13,959         51,459         0           500545-55200         EQUIPMENT         32,000         47,644         47,572         0           500545-55250         VEHICLES         0         64,000         64,000         0           Total Capital Outlay         77,000         125,603         163,031         0           500750-56600         DEBT SERVICE INTEREST         49,886         52,776         52,776         55,553	500545-54420	MEDICAL	5,000	5,000	5,000	2,878
500545-54540         UTILITIES         100,000         80,000         80,000         92,567           500545-54550         REPAIRS & MAINTENANCE         30,000         50,000         50,000         24,124           500545-54600         EQUIPMENT RENTAL         2,000         2,000         24,000         24,135           500545-54610         PROPERTY RENTAL         25,652         24,200         24,200         24,135           500545-54620         SERVICE CONTRACTS         7,500         7,500         7,500         5,705           Total Other Charges & Services         318,042         305,700         305,700         263,152           500545-55100         IMPROVEMENTS         45,000         13,959         51,459         0           500545-55200         EQUIPMENT         32,000         47,644         47,572         0           500545-55250         VEHICLES         0         64,000         64,000         0           Total Capital Outlay         77,000         125,603         163,031         0           500750-56600         DEBT SERVICE INTEREST         49,886         52,776         52,776         55,553           Total Debt Service         49,886         52,776         52,776         55,555 <t< td=""><td>500545-54490</td><td>MISCELLANEOUS</td><td>0</td><td>0</td><td>0</td><td>2,128</td></t<>	500545-54490	MISCELLANEOUS	0	0	0	2,128
500545-54550         REPAIRS & MAINTENANCE         30,000         50,000         50,000         24,124           500545-54600         EQUIPMENT RENTAL         2,000         2,000         2,000         278           500545-54610         PROPERTY RENTAL         25,652         24,200         24,200         24,135           500545-54620         SERVICE CONTRACTS         7,500         7,500         7,500         5,705           Total Other Charges & Services         318,042         305,700         305,700         263,152           500545-55100         IMPROVEMENTS         45,000         13,959         51,459         0           500545-55200         EQUIPMENT         32,000         47,644         47,572         0           500545-55250         VEHICLES         0         64,000         64,000         0           Total Capital Outlay         77,000         125,603         163,031         0           500750-56600         DEBT SERVICE INTEREST         49,886         52,776         52,776         55,553           Total Debt Service         49,886         52,776         52,776         55,553           500800-57000         TRANSFERS TO OTHER FUNDS         75,114         145,524         72,224         69,447     <	500545-54520	TELEPHONE	4,000	4,000	4,000	2,932
500545-54600         EQUIPMENT RENTAL         2,000         2,135         500545-54620         SERVICE CONTRACTS         7,500         7,500         7,500         7,500         5,705           Total Other Charges & Services         318,042         305,700         305,700         305,700         263,152           500545-55100         IMPROVEMENTS         45,000         13,959         51,459         0           500545-55200         EQUIPMENT         32,000         47,644         47,572         0           500545-55250         VEHICLES         0         64,000         64,000         0           Total Capital Outlay         77,000         125,603         163,031         0           500750-56600         DEBT SERVICE INTEREST         49,886         52,776         52,776         55,553           Total Debt Service         49,886         52,776         52,776         55,553           Total Transfers Out         75,114         145,524         72,224	500545-54540	UTILITIES	100,000	80,000	80,000	92,567
500545-54610         PROPERTY RENTAL         25,652         24,200         24,200         24,135           500545-54620         SERVICE CONTRACTS         7,500         7,500         7,500         5,705           Total Other Charges & Services         318,042         305,700         305,700         263,152           500545-55100         IMPROVEMENTS         45,000         13,959         51,459         0           500545-55200         EQUIPMENT         32,000         47,644         47,572         0           500545-55250         VEHICLES         0         64,000         64,000         0           Total Capital Outlay         77,000         125,603         163,031         0           500750-56600         DEBT SERVICE INTEREST         49,886         52,776         52,776         55,553           Total Debt Service         49,886         52,776         52,776         55,553           500800-57000         TRANSFERS TO OTHER FUNDS         75,114         145,524         72,224         69,447           Total Expenditures         4,122,831         3,893,266         3,853,019         3,178,641           Excess (Deficiency) of Revenues over Expenditures         350,189         656,734         696,981         340,988	500545-54550	REPAIRS & MAINTENANCE	30,000	50,000	50,000	24,124
500545-54620         SERVICE CONTRACTS         7,500         7,500         7,500         5,705           Total Other Charges & Services         318,042         305,700         305,700         263,152           500545-55100         IMPROVEMENTS         45,000         13,959         51,459         0           500545-55200         EQUIPMENT         32,000         47,644         47,572         0           500545-55250         VEHICLES         0         64,000         64,000         0           Total Capital Outlay         77,000         125,603         163,031         0           500750-56600         DEBT SERVICE INTEREST         49,886         52,776         52,776         55,553           Total Debt Service         49,886         52,776         52,776         55,553           500800-57000         TRANSFERS TO OTHER FUNDS         75,114         145,524         72,224         69,447           Total Expenditures         4,122,831         3,893,266         3,853,019         3,178,641           Excess (Deficiency) of Revenues over Expenditures         350,189         656,734         696,981         340,988           Beginning Fund Balance         1,183,290         526,556         526,556         185,568	500545-54600	EQUIPMENT RENTAL	2,000	2,000	2,000	278
Total Other Charges & Services         318,042         305,700         305,700         263,152           500545-55100         IMPROVEMENTS         45,000         13,959         51,459         0           500545-55200         EQUIPMENT         32,000         47,644         47,572         0           500545-55250         VEHICLES         0         64,000         64,000         0           Total Capital Outlay         77,000         125,603         163,031         0           500750-56600         DEBT SERVICE INTEREST         49,886         52,776         52,776         55,553           Total Debt Service         49,886         52,776         52,776         55,553           500800-57000         TRANSFERS TO OTHER FUNDS         75,114         145,524         72,224         69,447           Total Transfers Out         75,114         145,524         72,224         69,447           Total Expenditures         4,122,831         3,893,266         3,853,019         3,178,641           Excess (Deficiency) of Revenues over Expenditures         350,189         656,734         696,981         340,988           Beginning Fund Balance         1,183,290         526,556         526,556         185,568	500545-54610	PROPERTY RENTAL	25,652	24,200	24,200	24,135
500545-55100         IMPROVEMENTS         45,000         13,959         51,459         0           500545-55200         EQUIPMENT         32,000         47,644         47,572         0           500545-55250         VEHICLES         0         64,000         64,000         0           Total Capital Outlay         77,000         125,603         163,031         0           500750-56600         DEBT SERVICE INTEREST         49,886         52,776         52,776         55,553           Total Debt Service         49,886         52,776         52,776         55,553           500800-57000         TRANSFERS TO OTHER FUNDS         75,114         145,524         72,224         69,447           Total Transfers Out         75,114         145,524         72,224         69,447           Total Expenditures         4,122,831         3,893,266         3,853,019         3,178,641           Excess (Deficiency) of Revenues over Expenditures         350,189         656,734         696,981         340,988           Beginning Fund Balance         1,183,290         526,556         526,556         185,568	500545-54620	SERVICE CONTRACTS	7,500	7,500	7,500	5,705
500545-55200         EQUIPMENT         32,000         47,644         47,572         0           500545-55250         VEHICLES         0         64,000         64,000         0           Total Capital Outlay         77,000         125,603         163,031         0           500750-56600         DEBT SERVICE INTEREST         49,886         52,776         52,776         55,553           Total Debt Service         49,886         52,776         52,776         55,553           500800-57000         TRANSFERS TO OTHER FUNDS         75,114         145,524         72,224         69,447           Total Transfers Out         75,114         145,524         72,224         69,447           Total Expenditures         4,122,831         3,893,266         3,853,019         3,178,641           Excess (Deficiency) of Revenues over Expenditures         350,189         656,734         696,981         340,988           Beginning Fund Balance         1,183,290         526,556         526,556         185,568	Total Other Ch	arges & Services	318,042	305,700	305,700	263,152
500545-55200         EQUIPMENT         32,000         47,644         47,572         0           500545-55250         VEHICLES         0         64,000         64,000         0           Total Capital Outlay         77,000         125,603         163,031         0           500750-56600         DEBT SERVICE INTEREST         49,886         52,776         52,776         55,553           Total Debt Service         49,886         52,776         52,776         55,553           500800-57000         TRANSFERS TO OTHER FUNDS         75,114         145,524         72,224         69,447           Total Transfers Out         75,114         145,524         72,224         69,447           Total Expenditures         4,122,831         3,893,266         3,853,019         3,178,641           Excess (Deficiency) of Revenues over Expenditures         350,189         656,734         696,981         340,988           Beginning Fund Balance         1,183,290         526,556         526,556         185,568	500545 55100	IMDDOVEMENTS	45,000	12.050	51 450	0
500545-55250         VEHICLES         0         64,000         64,000         0           Total Capital Outlay         77,000         125,603         163,031         0           500750-56600         DEBT SERVICE INTEREST         49,886         52,776         52,776         55,553           Total Debt Service         49,886         52,776         52,776         55,553           500800-57000         TRANSFERS TO OTHER FUNDS         75,114         145,524         72,224         69,447           Total Transfers Out         75,114         145,524         72,224         69,447           Total Expenditures         4,122,831         3,893,266         3,853,019         3,178,641           Excess (Deficiency) of Revenues over Expenditures         350,189         656,734         696,981         340,988           Beginning Fund Balance         1,183,290         526,556         526,556         185,568			,		,	
Total Capital Outlay         77,000         125,603         163,031         0           500750-56600         DEBT SERVICE INTEREST         49,886         52,776         52,776         55,553           Total Debt Service         49,886         52,776         52,776         55,553           500800-57000         TRANSFERS TO OTHER FUNDS         75,114         145,524         72,224         69,447           Total Transfers Out         75,114         145,524         72,224         69,447           Total Expenditures         4,122,831         3,893,266         3,853,019         3,178,641           Excess (Deficiency) of Revenues over Expenditures         350,189         656,734         696,981         340,988           Beginning Fund Balance         1,183,290         526,556         526,556         185,568		~	,	· · · · · · · · · · · · · · · · · · ·	,	
500750-56600         DEBT SERVICE INTEREST         49,886         52,776         52,776         55,553           Total Debt Service         49,886         52,776         52,776         55,553           500800-57000         TRANSFERS TO OTHER FUNDS         75,114         145,524         72,224         69,447           Total Transfers Out         75,114         145,524         72,224         69,447           Total Expenditures         4,122,831         3,893,266         3,853,019         3,178,641           Excess (Deficiency) of Revenues over Expenditures         350,189         656,734         696,981         340,988           Beginning Fund Balance         1,183,290         526,556         526,556         185,568						
Total Debt Service         49,886         52,776         52,776         55,553           500800-57000 TRANSFERS TO OTHER FUNDS Total Transfers Out         75,114         145,524         72,224         69,447           Total Expenditures         4,122,831         3,893,266         3,853,019         3,178,641           Excess (Deficiency) of Revenues over Expenditures         350,189         656,734         696,981         340,988           Beginning Fund Balance         1,183,290         526,556         526,556         185,568	Total Capital O	utiay		123,003	103,031	0
500800-57000         TRANSFERS TO OTHER FUNDS         75,114         145,524         72,224         69,447           Total Transfers Out         75,114         145,524         72,224         69,447           Total Expenditures         4,122,831         3,893,266         3,853,019         3,178,641           Excess (Deficiency) of Revenues over Expenditures         350,189         656,734         696,981         340,988           Beginning Fund Balance         1,183,290         526,556         526,556         185,568	500750-56600	DEBT SERVICE INTEREST	49,886	52,776	52,776	55,553
Total Transfers Out         75,114         145,524         72,224         69,447           Total Expenditures         4,122,831         3,893,266         3,853,019         3,178,641           Excess (Deficiency) of Revenues over Expenditures         350,189         656,734         696,981         340,988           Beginning Fund Balance         1,183,290         526,556         526,556         185,568	Total Debt Ser	vice	49,886	52,776	52,776	55,553
Total Transfers Out         75,114         145,524         72,224         69,447           Total Expenditures         4,122,831         3,893,266         3,853,019         3,178,641           Excess (Deficiency) of Revenues over Expenditures         350,189         656,734         696,981         340,988           Beginning Fund Balance         1,183,290         526,556         526,556         185,568	500000 57000	TO ANGEED CITY OF HED ELINDS	75 114	145 524	72.224	60.447
Total Expenditures         4,122,831         3,893,266         3,853,019         3,178,641           Excess (Deficiency) of Revenues over Expenditures         350,189         656,734         696,981         340,988           Beginning Fund Balance         1,183,290         526,556         526,556         185,568						
Excess (Deficiency) of Revenues over Expenditures 350,189 656,734 696,981 340,988  Beginning Fund Balance 1,183,290 526,556 526,556 185,568	Total Transfers	Out	/5,114	145,524	12,224	09,447
Beginning Fund Balance 1,183,290 526,556 526,556 185,568	Total Exper	nditures	4,122,831	3,893,266	3,853,019	3,178,641
	Excess (Deficienc	y) of Revenues over Expenditures	350,189	656,734	696,981	340,988
Ending Fund Balance 1,533,479 1,183,290 1,223,537 526,556	Beginning Fund B	Balance	1,183,290	526,556	526,556	185,568
	Ending Fund Bala	nce	1,533,479	1,183,290	1,223,537	526,556

Juvenile Drug Court Donation Fund	- to account for donations to th	ne Juvenile Drug Court Progr	ram.

#### GRAYSON COUNTY, TEXAS JUVENILE DRUG COURT DONATIONS 2024 Proposed Budget

Account Number	Account Name	2024 Proposed Budget	2023 Revised Budget	2023 Original Budget	2022 Actual
515-49000	INVESTMENT EARNINGS	0	0	0	38
Total Investmen	nt Earnings	0	0	0	38
515-49970	TRANSFER IN/CASH MATCH	2,500	2,500	2,500	2,782
Total Other Fina	ancing Sources	2,500	2,500	2,500	2,782
Total Reven	ues	2,500	2,500	2,500	2,820
515545-53300	OPERATING EXPENSES	5,000	5,000	5,000	1,040
Total Supplies	& Materials	5,000	5,000	5,000	1,040
Total Expen	ditures	5,000	5,000	5,000	1,040
Excess (Deficiency	y) of Revenues over Expenditures	(2,500)	(2,500)	(2,500)	1,780
Beginning Fund B	alance	4,631	7,131	7,131	5,351
Ending Fund Balar	nce	2,131	4,631	4,631	7,131

<b>Juvenile Drug Court Grant Fund -</b> To account for a federal grant obtained to support the Juvenile Drug Court Prografunding is provided by the Office of Justice Programs and cash match is provided by the County.	am. Grant

#### GRAYSON COUNTY, TEXAS JUVENILE DRUG COURT GRANT FUND 2024 Proposed Budget

Account Number	Account Name	2024 Proposed Budget	2023 Revised Budget	2023 Original Budget	2022 Actual
516-43200	FEDERAL GRANT REVENUE	186,284	140,625	140,625	70,399
Total Intergover	nmental	186,284	140,625	140,625	70,399
516-49970	TRANSFERS IN/CASH MATCH	61,547	46,875	46,875	23,466
Total Other Fina	ancing Sources	61,547	46,875	46,875	23,466
Total Rever	nues	247,831	187,500	187,500	93,865

#### GRAYSON COUNTY, TEXAS JUVENILE DRUG COURT GRANT FUND 2024 Proposed Budget

Account Number	Account Name	2024 Proposed Budget	2023 Revised Budget	2023 Original Budget	2022 Actual
#1 < # 1 # # 1 0 <b>2</b> 0	DED GOLDVEY GAY A DVEG	44.7.404	50,000	50,000	<b>5</b> 0.042
516545-51030	PERSONNEL SALARIES	115,481	68,000	68,000	70,863
516545-51080	PART-TIME	0	0	0	6,426
516545-52010	SOCIAL SECURITY TAXES	4,261	0	0	0
516545-52020	GROUP HEALTH INSURANCE	13,800	0	0	0
516545-52030	RETIREMENT	5,233	0	0	0
516545-52040	UNEMPLOYMENT INSURANCE	90	0	0	0
516545-52050	WORKERS COMPENSATION	760	0	0	0
Total Personne	el	139,625	68,000	68,000	77,289
516545-53100	SUPPLIES	3,500	3,500	3,500	698
516545-53300	OPERATING EXPENSES	8,000	8,000	8,000	2,091
516545-53750	SMALL EQUIPMENT	0	0	0	0
Total Supplies	& Materials	11,500	11,500	11,500	2,789
516545-54000	PROFESSIONAL SERVICES	66,706	70,000	70,000	1,625
516545-54030	TRAINING & EDUCATION	30,000	38,000	38,000	5,366
516545-54080	TRAVEL	0	0	0	6,091
516545-54111	CONTRACT SERVICES	0	0	0	705
Total Other Ch	narges	96,706	108,000	108,000	13,787
Total Evna	n diturno	247,831	187,500	187,500	93,865
Total Expen	nutures		187,300	187,300	93,803
Excess (Deficienc	ey) of Revenues over Expenditures	0	0	0	0
Beginning Fund B	Balance	0	0	0	0
Ending Fund Bala	ance	0	0	0	0

<b>Tuvenile Justice Alternative Education Program -</b> To account for revenues and expenditures relating to the Juvenile Justice Alternative Program School scheduled to open August 2023 in accordance with Texas statutes.	

#### GRAYSON COUNTY, TEXAS JUVENILE JUSTICE ALTERNATIVE EDUCATION PROGRAM FUND 2024 Proposed Budget

Account Number	Account Name	2024 Proposed Budget	2023 Revised Budget	2023 Original Budget	2022 Actual
518-43100 Total Intergover	STATE GRANT REVENUE	200,000 200,000	0	0	0
518-49660 Total Miscella	PROGRAM PARTICIPANT PAYMENTS neous Revenues	75,000 75,000	0	0	0
518-49970 Total Other Fin	TRANSFERS IN/CASH MATCH ancing Sources	124,537 124,537	134,300 134,300	0	0
Total Rever	nues	399,537	134,300	0	0

#### GRAYSON COUNTY, TEXAS JUVENILE JUSTICE ALTERNATIVE EDUCATION PROGRAM FUND 2024 Proposed Budget

Account Number	Account Name	2024 Proposed Budget	2023 Revised Budget	2023 Original Budget	2022 Actual
-		<u> </u>	<u> </u>	<u> </u>	_
518545-51030	PERSONNEL SALARIES	256,459	12,864	0	0
518545-52010	SOCIAL SECURITY TAXES	7,991	984	0	0
518545-52020	GROUP HEALTH INSURANCE	20,700	2,347	0	0
518545-52030	RETIREMENT	10,546	1,186	0	0
518545-52031	457 RETIREMENT	3,164	557	0	0
518545-52040	UNEMPLOYMENT INSURANCE	176	24	0	0
518545-52050	WORKERS COMPENSATION	328	38	0	0
Total Personne	el	299,364	18,000	0	0
518545-53300	OPERATING EXPENSES	20,000	22,000	0	0
518545-53680	GROCERIES	0	11,300	0	0
518545-53750	SMALL EQUIPMENT	3,500	0	0	0
Total Supplies	& Materials	23,500	33,300	0	0
518545-54030	TRAINING & EDUCATION	2,500	0	0	0
518545-54300	LIABILITY & CASUALTY INSURANCE	2,173	0	0	0
518545-54610	PROPERTY RENTAL	42,000	21,000	0	0
Total Other Ch	narges	46,673	21,000	0	0
518545-55100	IMPROVEMENTS	25,000	25,000	0	0
518545-55200	EQUIPMENT	5,000	37,000	0	0
Total Other Ch	narges	30,000	62,000	0	0
Total Expe	nditures	399,537	134,300	0	0
Excess (Deficience	ey) of Revenues over Expenditures	0	0	0	0
Beginning Fund E	Balance	0	0	0	0
Ending Fund Bala	ince	0	0	0	0
Liming Fund Date	ilicc	U	0	U	0

enile Case Manager Fee Fund - to account for the accumulation of fees assessed and collected through the Justices of the Peace ds deposited into this fund are restricted to the operation of a program to discourage delinquency and provide juvenile justice. The gram was discontinued in 2012; however, legislation required the assessment of this fee to be resumed by Justices of the Peace nning January 1, 2020.	

## GRAYSON COUNTY, TEXAS JUVENILE CASE MANAGER FEE FUND 2024 Proposed Budget

Account Number	Account Name	2024 Proposed Budget	2023 Revised Budget	2023 Original Budget	2022 Actual
525-45380 525-46030 Total Fees of C	COUNTY CLERK JUV CASE MGR FEE JP JUV CASE MANAGER FEE Office	0 10,000 10,000	0 10,000 10,000	0 10,000 10,000	0 12,359 12,359
525-49000 Total Investme	INVESTMENT EARNINGS nt Earnings	100 100	100 100	100 100	337 337
Total Rever	nues	10,100	10,100	10,100	12,696
525545-53300 Total Supplies		15,000 15,000	15,000 15,000	15,000 15,000	0
Total Exper	nditures	15,000	15,000	15,000	0
Excess (Deficienc	y) of Revenues over Expenditures	(4,900)	(4,900)	(4,900)	12,696
Beginning Fund B	alance	37,554	42,454	42,454	29,758
Ending Fund Bala	nce	32,654	37,554	37,554	42,454

Law Enforcement Education purposes.	<b>n Funds</b> - to account for funds p	rovided by the state to peace	e officers to be used for cor	atinuing education

#### GRAYSON COUNTY, TEXAS LAW ENFORCEMENT EDUCATION FUND - SHERIFF 2024 Proposed Budget

Account Number	Account Name	2024 Proposed Budget	2023 Revised Budget	2023 Original Budget	2022 Actual
560-42280	LAW ENFORCEMENT EDUCATION	9,250	9,250	9,250	6,531
Total Fees of C	Office	9,250	9,250	9,250	6,531
Total Reven	nues	9,250	9,250	9,250	6,531
560550-54030 Total Other Ch	TRAINING & EDUCATION narges & Services	15,000 15,000	15,000 15,000	15,000 15,000	10,428 10,428
Total Expe	-	15,000	15,000	15,000	10,428
Excess (Deficienc	y) of Revenues over Expenditures	(5,750)	(5,750)	(5,750)	(3,897)
Beginning Fund E	Balance	10,558	16,308	16,308	20,205
Ending Fund Bala	unce	4,808	10,558	10,558	16,308

#### GRAYSON COUNTY, TEXAS LAW ENFORCEMENT EDUCATION FUND - CONSTABLE, PRECINCT 1 2024 Proposed Budget

Account Number Account Name	2024 Proposed Budget	2023 Revised Budget	2023 Original Budget	2022 Actual
561-42280 LAW ENFORCEMENT EDUCATION	560	560	650	598
Total Fees of Office	560	560	650	598
Total Revenues	560	560	650	598
561521-54030 TRAINING & EDUCATION	4,500	2,500	5,000	904
Total Other Charges & Services	4,500	2,500	5,000	904
Total Expenditures	4,500	2,500	5,000	904
Excess (Deficiency) of Revenues over Expenditures	(3,940)	(1,940)	(4,350)	(306)
Beginning Fund Balance	4,125	6,065	6,065	6,371
Ending Fund Balance	185	4,125	1,715	6,065

#### GRAYSON COUNTY, TEXAS LAW ENFORCEMENT EDUCATION FUND - CONSTABLE, PRECINCT 2 2024 Proposed Budget

Account Number Account Na	nme	2024 Proposed Budget	2023 Revised Budget	2023 Original Budget	2022 Actual
562-42280 LAW ENFO	ORCEMENT EDUCATION	560	650	650	512
Total Fees of Office		560	650	650	512
Total Revenues		560	650	650	512
	G & EDUCATION	5,000	5,000	5,000	(100)
Total Other Charges & Serv	ices	5,000	5,000	5,000	(100)
Total Expenditures		5,000	5,000	5,000	(100)
Excess (Deficiency) of Revenue	es over Expenditures	(4,440)	(4,350)	(4,350)	612
Beginning Fund Balance		8,452	12,802	12,802	12,190
Ending Fund Balance		4,012	8,452	8,452	12,802

#### GRAYSON COUNTY, TEXAS LAW ENFORCEMENT EDUCATION FUND - CONSTABLE, PRECINCT 3 2024 Proposed Budget

Account Number Account Name	2024 Proposed Budget	2023 Revised Budget	2023 Original Budget	2022 Actual
563-42280 LAW ENFORCEMENT EDUCATION	0	0	0	0
Total Fees of Office	0	0	0	0
Total Revenues	0	0	0	0
563523-54030 TRAINING & EDUCATION	2,692	4,500	4,500	0
Total Other Charges & Services	2,692	4,500	4,500	0
Total Expenditures	2,692	4,500	4,500	0
Excess (Deficiency) of Revenues over Expenditures	(2,692)	(4,500)	(4,500)	0
Beginning Fund Balance	2,692	7,192	7,192	7,192
Ending Fund Balance	0	2,692	2,692	7,192

#### GRAYSON COUNTY, TEXAS LAW ENFORCEMENT EDUCATION FUND - CONSTABLE, PRECINCT 4 2024 Proposed Budget

Account Number Account Name	2024 Proposed Budget	2023 Revised Budget	2023 Original Budget	2022 Actual
564-42280 LAW ENFORCEMENT EDUCATION	560	565	650	555
Total Fees of Office	560	565	650	555
Total Revenues	560	565	650	555
564524-54030 TRAINING & EDUCATION	3,000	3,000	4,000	1,893
Total Other Charges & Services	3,000	3,000	4,000	1,893
Total Expenditures	3,000	3,000	4,000	1,893
Excess (Deficiency) of Revenues over Expenditures	(2,440)	(2,435)	(3,350)	(1,338)
Beginning Fund Balance	3,244	5,679	5,679	7,017
Ending Fund Balance	804	3,244	2,329	5,679

#### GRAYSON COUNTY, TEXAS LAW ENFORCEMENT EDUCATION FUND - DISTRICT ATTORNEY 2024 Proposed Budget

Account Number Account Name	2024 Proposed Budget	2023 Revised Budget	2023 Original Budget	2022 Actual
565-42280 LAW ENFORCEMENT EDUCATION	0	0	0	0
Total Fees of Office	0	0	0	0
Total Revenues	0	0	0	0
565540-54030 TRAINING & EDUCATION	0	767	767	0
Total Other Charges & Services	0	767	767	0
Total Expenditures	0	767	767	0
Excess (Deficiency) of Revenues over Expenditures	0	(767)	(767)	0
Beginning Fund Balance	0	767	767	767
Ending Fund Balance	0	0	0	767

Time Payment Fee Funds - to account for the accumulation of fees assessed and collected through the Justic Courts, and District Courts. Funds deposited into this fund are restricted to promoting efficiencies in those Caccept payments of fines. (Local Government Code Section 133.103)	

### GRAYSON COUNTY, TEXAS TIME PAYMENT FEE FUND - JUSTICE COURT #1 2024 Proposed Budget

Account Number Account Name	2024 Proposed Budget	2023 Revised Budget	2023 Original Budget	2022 Actual
571-46090 JP TIME PAYMENT FEE	20	20	20	21
Total Fees of Office	20	20	20	21
Total Revenues	20	20	20	21
571511-53300 OPERATING EXPENDITURES Total Supplies & Materials	<u>800</u> 800	800 800	800 800	0
Total Expenditures	800	800	800	0
Excess (Deficiency) of Revenues over Expenditures	(780)	(780)	(780)	21
Beginning Fund Balance	791	1,571	1,571	1,550
Ending Fund Balance	11	791	791	1,571

# GRAYSON COUNTY, TEXAS TIME PAYMENT FEE FUND - JUSTICE COURT #2 2024 Proposed Budget

Account Number Account Name	2024 Proposed Budget	2023 Revised Budget	2023 Original Budget	2022 Actual
572-46090 JP TIME PAYMENT FEE	50	50	50	10
Total Fees of Office	50	50	50	10
Total Revenues	50	50	50	10
572512-53300 OPERATING EXPENDITURES Total Supplies & Materials	5,000 5,000	5,000 5,000	5,000 5,000	0
Total Expenditures	5,000	5,000	5,000	0
Excess (Deficiency) of Revenues over Expenditures	(4,950)	(4,950)	(4,950)	10
Beginning Fund Balance	5,466	10,416	10,416	10,406
Ending Fund Balance	516	5,466	5,466	10,416

#### GRAYSON COUNTY, TEXAS TIME PAYMENT FEE FUND - JUSTICE COURT #3 2024 Proposed Budget

Account Number Account Name	2024 Proposed Budget	2023 Revised Budget	2023 Original Budget	2022 Actual
573-46090 JP TIME PAYMENT FEE	20	20	20	0
Total Fees of Office	20	20	20	0
Total Revenues	20	20	20	0
573513-53300 OPERATING EXPENDITURES	1,000	1,000	1,000	0
Total Supplies & Materials	1,000	1,000	1,000	0
Total Expenditures	1,000	1,000	1,000	0
Excess (Deficiency) of Revenues over Expenditures	(980)	(980)	(980)	0
Beginning Fund Balance	1,078	2,058	2,058	2,058
Ending Fund Balance	98	1,078	1,078	2,058

# GRAYSON COUNTY, TEXAS TIME PAYMENT FEE FUND - JUSTICE COURT #4 2024 Proposed Budget

Account Number Account Name	2024 Proposed Budget	2023 Revised Budget	2023 Original Budget	2022 Actual
574-46090 JP TIME PAYMENT FEE	0	10	10	0
Total Fees of Office	0	10	10	0
Total Revenues	0	10	10	0
574514-53300 OPERATING EXPENDITURES	42	40	40	0
Total Supplies & Materials	42	40	40	0
Total Expenditures	42	40	40	0
Excess (Deficiency) of Revenues over Expenditures	(42)	(30)	(30)	0
Beginning Fund Balance	42	72	72	72
Ending Fund Balance	0	42	42	72

#### GRAYSON COUNTY, TEXAS TIME PAYMENT FEE FUND - COUNTY CLERK 2024 Proposed Budget

Account Number Account Name	2024 Proposed Budget	2023 Revised Budget	2023 Original Budget	2022 Actual
575-45390 COUNTY CLERK TIME PAYMENT	Γ FEE 50	100	100	84
Total Fees of Office	50	100	100	84
Total Revenues	50	100	100	84
575403-53300 OPERATING EXPENDITURES	466	20,000	20,000	0
Total Supplies & Materials	466	20,000	20,000	0
Total Expenditures	466	20,000	20,000	0
Excess (Deficiency) of Revenues over Expenditures	(416)	(19,900)	(19,900)	84
Beginning Fund Balance	416	20,316	20,316	20,232
Ending Fund Balance	0	416	416	20,316

# GRAYSON COUNTY, TEXAS TIME PAYMENT FEE FUND - DISTRICT CLERK 2024 Proposed Budget

Account Number	Account Name	2024 Proposed Budget	2023 Revised Budget	2023 Original Budget	2022 Actual
576-45690	DISTRICT CLERK TIME PAYMENT FEE	200	1,000	1,000	454
Total Fees of C	Office	200	1,000	1,000	454
Total Rever	nues =	200	1,000	1,000	454
576530-53300	OPERATING EXPENDITURES	10,000	10,000	10,000	0
Total Supplies	& Materials	10,000	10,000	10,000	0
Total Exper	nditures	10,000	10,000	10,000	0
Excess (Deficienc	y) of Revenues over Expenditures	(9,800)	(9,000)	(9,000)	454
Beginning Fund B	alance	11,452	20,452	20,452	19,998
Ending Fund Bala	ince	1,652	11,452	11,452	20,452

Probate Education Fee Fund - to account for fees collected on civil cases and are designated for use in the education of County
employees who perform the probate function. The Commissioners Court discontinued the assessment of this fee prior to 2016, since there are restrictions on the usage of the funds, and there were sufficient balances for probate education expenditures over the next few years. However, legislation required the assessment to be resumed on January 1, 2022.

#### GRAYSON COUNTY, TEXAS PROBATE EDUCATION FEE FUND 2024 Proposed Budget

Account Number Account Name	2024 Proposed Budget	2023 Revised Budget	2023 Original Budget	2022 Actual
581-45010 PROBATE EDUCATION FEE	2,500	2,500	2,500	3,935
Total Fees of Office	2,500	2,500	2,500	3,935
Total Revenues	2,500	2,500	2,500	3,935
581401-54030 TRAINING & EDUCATION Total Other Charges & Services	3,000	2,500 2,500	2,500 2,500	2,854 2,854
Total Expenditures	3,000	2,500	2,500	2,854
Excess (Deficiency) of Revenues over Expenditures	(500)	0	0	1,081
Beginning Fund Balance	1,081	1,081	1,081	0
Ending Fund Balance	581	1,081	1,081	1,081

Supplemental Guardianship Fee Fund - to account for fees paid in original probate actions. The fee is to be used to provide compensation for court-appointed guardian ad litems or of court-appointed attorney ad litems and to fund local guardianship programs that provide guardians for indigent incapacitated persons who do not have family members suitable and willing to serve as guardians.

#### GRAYSON COUNTY, TEXAS SUPPLEMENTAL GUARDIANSHIP FEE FUND 2024 Proposed Budget

Account Number	Account Name	2024 Proposed Budget	2023 Revised Budget	2023 Original Budget	2022 Actual
582-45335	COUNTY CLERK GUARDIANSHIP FEE	20,000	22,000	22,000	29,840
Total Fees of 0		20,000	22,000	22,000	29,840
Total Reve	nues =	20,000	22,000	22,000	29,840
582400-54255 Total Other Cl	PROBATE/GUARDIANSHIP ATTORNEYS harges & Services	50,000 50,000	50,000 50,000	50,000 50,000	4,881 4,881
Total Expe	nditures	50,000	50,000	50,000	4,881
Excess (Deficience	cy) of Revenues over Expenditures	(30,000)	(28,000)	(28,000)	24,959
Beginning Fund I	Balance	152,225	180,225	180,225	155,266
Ending Fund Bala	ance	122,225	152,225	152,225	180,225

Debt Service Funds
The debt service fund is used to account for the accumulation of resources and payment of general obligation bond principal and interest from governmental resources and principal and interest payments on capital lease obligations.

#### 2013 Pass-Through Toll Revenue and Limited Tax Refunding Bonds

The function of this fund is to accumulate monies for payment of pass-through toll revenue and limited tax bonds, which are serial bonds due in annual installments, payable through fiscal year 2026. Proceeds from the sale of these bonds are being used designing, developing, financing, and constructing a non-toll project for State Highway 289. Using a Pass-Through Toll Agreement, funds will be provided by the Texas Department of Transportation on an annual basis to cover most of the annual debt service payments. Property taxes are levied to finance a small portion of the debt service. Property taxes levied in excess of actual requirements are legally restricted to servicing this debt until the bond issue is retired.

## GRAYSON COUNTY, TEXAS STATE HIGHWAY 289 DEBT SERVICE FUND 2024 Proposed Budget

A	A	2024 Proposed	2023 Revised	2023 Original	2022 4 . 1
Account Number	Account Name	Budget	Budget	Budget	2022 Actual
620-40100	CURRENT TAX COLLECTIONS	55,000	0	0	0
620-40150	DELINQUENT TAXES	11,000	13,500	15,000	0
620-40200	PENALTY & INTEREST	15,000	13,000	13,000	0
Total Property	Taxes	81,000	26,500	28,000	0
620-43050	TXDOT REIMBURSEMENT	5,281,625	5,281,625	5,281,625	5,281,625
Total Intergove	ernmental	5,281,625	5,281,625	5,281,625	5,281,625
620-49000	INVESTMENT EARNINGS	2,500	3,500	2,500	1,855
Total Investme	nt Earnings	2,500	3,500	2,500	1,855
Total Reven	nues	5,365,125	5,311,625	5,312,125	5,283,480

## GRAYSON COUNTY, TEXAS STATE HIGHWAY 289 DEBT SERVICE FUND 2024 Proposed Budget

Account Number	Account Name	2024 Proposed Budget	2023 Revised Budget	2023 Original Budget	2022 Actual
620750-54490	MISCELLANEOUS EXPENSE	500	500	1.500	500
	arges & Services	500	500	1,500 1,500	500 500
Total Other Ch	arges & Services		300	1,500	
620750-56200	DEBT SERVICE PRINCIPAL	4,905,000	4,690,000	4,690,000	4,415,000
620750-56600	DEBT SERVICE INTEREST	473,813	689,700	689,700	905,600
Total Debt Ser	vice	5,378,813	5,379,700	5,379,700	5,320,600
Total Exper	aditures	5,379,313	5,380,200	5,381,200	5,321,100
Excess (Deficienc	y) of Revenues over Expenditures	(14,188)	(68,575)	(69,075)	(37,620)
Beginning Fund B	alance	20,761	89,336	89,336	126,956
Ending Fund Bala	nce	6,573	20,761	20,261	89,336

#### **2018 Transportation Bonds**

The function of this fund is to accumulate monies for payment of 2018 bonds, which are serial bonds due in annual installments, payable through fiscal year 2028. Proceeds from the sale of these bonds were used in Fiscal 2019 for advanced funding to the Texas Department of Transportation for projects on state highways in Grayson County. Property taxes are levied to finance the debt service.

#### GRAYSON COUNTY, TEXAS 2018 TRANSPORTATION BONDS DEBT SERVICE FUND 2024 Proposed Budget

Account Number	Account Name	2024 Proposed Budget	2023 Revised Budget	2023 Original Budget	2022 Actual
		-	-	-	
625-40100	CURRENT TAX COLLECTIONS	1,088,800	1,145,000	1,145,000	1,310,058
625-40150	DELINQUENT TAXES	0	0	0	15,327
625-40200	PENALTY & INTEREST	0	0	0	16,918
Total Property	Taxes	1,088,800	1,145,000	1,145,000	1,342,303
625-49000	INVESTMENT EARNINGS	3,000	3,000	3,000	9,264
Total Investme	nt Earnings	3,000	3,000	3,000	9,264
Total Reven	nues	1,091,800	1,148,000	1,148,000	1,351,567

#### GRAYSON COUNTY, TEXAS 2018 TRANSPORTATION BONDS DEBT SERVICE FUND 2024 Proposed Budget

Account Number	Account Name	2024 Proposed Budget	2023 Revised Budget	2023 Original Budget	2022 Actual
625750-54490	MISCELLANEOUS EXPENSE	750	750	750	750
Total Other Ch	arges & Services	750	750	750	750
625750-56200	DEBT SERVICE PRINCIPAL	940,000	905,000	905,000	880,000
625750-56600	DEBT SERVICE INTEREST	203,800	240,000	240,000	266,400
Total Debt Ser	vice	1,143,800	1,145,000	1,145,000	1,146,400
Total Exper	nditures	1,144,550	1,145,750	1,145,750	1,147,150
Excess (Deficienc	y) of Revenues over Expenditures	(52,750)	2,250	2,250	204,417
Beginning Fund B	alance	596,529	594,279	594,279	389,862
Ending Fund Bala	nce	543,779	596,529	596,529	594,279

#### 2023 Debt Service

The function of this fund is to accumulate monies for payment of certificates of obligation, series 2023, which are due in annual installments, payable through fiscal year 2033. Proceeds from the sale of these certificates will be used for partial funding of the expansion and enhancement of the Grayson County Jail. Property taxes are levied to finance the debt service.

## GRAYSON COUNTY, TEXAS 2023 DEBT SERVICE FUND - JAIL EXPANSION 2024 Proposed Budget

Account Number	Account Name	2024 Proposed Budget	2023 Revised Budget	2023 Original Budget	2022 Actual
635-40100	CURRENT TAX COLLECTIONS	2,445,692	0	0	0
Total Property	Taxes	2,445,692	0	0	0
Total Rever	nues	2,445,692	0	0	0

## GRAYSON COUNTY, TEXAS 2023 DEBT SERVICE FUND - JAIL EXPANSION 2024 Proposed Budget

Account Number	Account Name	2024 Proposed Budget	2023 Revised Budget	2023 Original Budget	2022 Actual
635750-56200	DEBT SERVICE PRINCIPAL	1,250,000	0	0	0
635750-56600	DEBT SERVICE INTEREST	1,195,692	0	0	0
Total Debt Service		2,445,692	0	0	0
Total Exper	nditures	2,445,692	0	0	0
Excess (Deficiency) of Revenues over Expenditures		0	0	0	0
Beginning Fund B	alance	0	0	0	0
Ending Fund Balance		0	0	0	0

Conital Projects Funds
Capital Projects Funds
Capital projects funds are used to account for the acquisition and construction of major capital facilities other than those financed by proprietary funds and trust funds.

Permanent Improvement provided by tax revenues.	Fund - to account for the cost of in	nprovements to buildings, side	walks, etc. Financing is primarily

## GRAYSON COUNTY, TEXAS PERMANENT IMPROVEMENT FUND 2024 Proposed Budget

Account Number	Account Name	2024 Proposed Budget	2023 Revised Budget	2023 Original Budget	2022 Actual
700-40100	CURRENT TAX COLLECTIONS	100,000	100,000	100,000	100,842
700-40150	DELINQUENT TAXES	1,000	1,000	1,000	1,187
700-40200	PENALTY & INTEREST	1,000	1,000	1,000	1,307
Total Property	Taxes	102,000	102,000	102,000	103,336
700-49000	INVESTMENT EARNINGS	3,000	3,000	3,000	4,571
Total Investmen	nt Earnings	3,000	3,000	3,000	4,571
700-49970	TRANSFERS IN	0	0	0	672,000
Total Other Fi	nancing Sources	0	0	0	672,000
Total Reven	ues	105,000	105,000	105,000	779,907

## GRAYSON COUNTY, TEXAS PERMANENT IMPROVEMENT FUND 2024 Proposed Budget

		2024 Proposed	2023 Revised	2023 Original	
Account Number	Account Name	Budget	Budget	Budget	2022 Actual
700718-54000	PROFESSIONAL SERVICES	50,000	50,000	50,000	775
		· · · · · · · · · · · · · · · · · · ·	*		
700718-54490	MISCELLANEOUS EXPENSE	50,000	50,000	50,000	24,312
700718-54550	REPAIR & MAINTENANCE	100,000	100,000	100,000	0
Total Other Ch	arges & Services	200,000	200,000	200,000	25,087
700718-55100	IMPROVEMENTS	100,000	100,000	100,000	0
700718-55200	EQUIPMENT	40,000	89,959	0	0
Total Capital C	Outlay	140,000	189,959	100,000	0
700750-56200	DEBT SERVICE PRINCIPAL	0	0	0	582,000
Total Debt Ser		0	0	0	582,000
Total Exper	nditures	340,000	389,959	300,000	607,087
Excess (Deficienc	y) of Revenues over Expenditures	(235,000)	(284,959)	(195,000)	172,820
Beginning Fund B	alance	242,775	527,734	527,734	354,914
Ending Fund Bala	nce	7,775	242,775	332,734	527,734

<b>Lateral Road Fund</b> - to act for that purpose.	ecount for capital expenditures fo	or road and bridge precincts fro	om resources supplied by the	State of Texas

#### GRAYSON COUNTY, TEXAS LATERAL ROAD FUND 2024 Proposed Budget

		2024 Proposed	2023 Revised	2023 Original	
Account Number	Account Name	Budget	Budget	Budget	2022 Actual
710-43011	LATERAL ROAD REVENUE PCT 1	17,500	17,500	17,500	17,555
710-43012	LATERAL ROAD REVENUE PCT 2	17,500	17,500	17,500	17,555
710-43013	LATERAL ROAD REVENUE PCT 3	17,500	17,500	17,500	17,555
710-43014	LATERAL ROAD REVENUE PCT 4	17,500	17,500	17,500	17,555
Total Intergove	ernmental	70,000	70,000	70,000	70,220
710-49000	INVESTMENT EARNINGS	2,500	8,000	1,500	2,573
Total Investment Earnings		2,500	8,000	1,500	2,573
Total Rever	nues	72,500	78,000	71,500	72,793

# GRAYSON COUNTY, TEXAS LATERAL ROAD FUND 2024 Proposed Budget

Account Number	Account Name	2024 Proposed Budget	2023 Revised Budget	2023 Original Budget	2022 Actual
710701-55200	EQUIPMENT	120,000	0	100,000	72,080
710702-55200	EQUIPMENT	75,000	0	40,000	0
710703-55200	EQUIPMENT	65,000	0	25,000	6,400
710704-55200	EQUIPMENT	65,000	0	45,000	6,400
Total Capital C	Outlay	325,000	0	210,000	84,880
Total Exper	nditures	325,000	0	210,000	84,880
Excess (Deficienc	y) of Revenues over Expenditures	(252,500)	78,000	(138,500)	(12,087)
Beginning Fund B	Balance	331,752	253,752	253,752	265,839
Ending Fund Bala	nce	79,252	331,752	115,252	253,752

	f-way acquisitions for state high	State of Texas reimburses the County ided by a special property tax levied in
prior years and interest on investme		

## GRAYSON COUNTY, TEXAS RIGHT-OF-WAY ACQUISITION FUND 2024 Proposed Budget

Account Number	Account Name	2024 Proposed Budget	2023 Revised Budget	2023 Original Budget	2022 Actual
720-49000 Total Investme	INVESTMENT EARNINGS ent Earnings	40,000 40,000	20,000 20,000	20,000 20,000	41,898 41,898
720-49950 Total Miscella	MISCELLANEOUS REVENUE neous Revenue	0	0	0	20,260 20,260
Total Rever	nues	40,000	20,000	20,000	62,158

## GRAYSON COUNTY, TEXAS RIGHT-OF-WAY ACQUISITION FUND 2024 Proposed Budget

Account Number	Account Name	2024 Proposed Budget	2023 Revised Budget	2023 Original Budget	2022 Actual
720705-54000 PROFE	SSIONAL SERVICES	2,000,000	1,832,253	2,000,000	124,901
Total Other Charges & S	Services	2,000,000	1,832,253	2,000,000	124,901
720705-55570 RIGHT	-OF-WAY PURCHASES	0	167,747	0	81,320
Total Capital Outlay		0	167,747	0	81,320
Total Expenditures		2,000,000	2,000,000	2,000,000	206,221
Excess (Deficiency) of Revenues over Expenditures		(1,960,000)	(1,980,000)	(1,980,000)	(144,063)
Beginning Fund Balance		2,569,422	4,549,422	4,549,422	4,693,485
Ending Fund Balance		609,422	2,569,422	2,569,422	4,549,422

<b>ail Expansion Fund</b> - to account for the costs of expanding and enhancing the Grayson County Jail above the balance of the American Rescue Plan funding. The financing is provided by the 2023 Debt Service Fund, produced from Certificates of Obligation, deries 2023.	

## GRAYSON COUNTY, TEXAS JAIL EXPANSION FUND 2024 Proposed Budget

Account Number	Account Name	2024 Proposed Budget	2023 Revised Budget	2023 Original Budget	2022 Actual
735-49975	PROCEEDS FROM DEBT ISSUANCE	25,000,000	0	0	0_
Total Miscellar	neous Revenue	25,000,000	0	0	0
Total Revenues		25,000,000	0	0	0

## GRAYSON COUNTY, TEXAS JAIL EXPANSION FUND 2024 Proposed Budget

Account Number	Account Name	2024 Proposed Budget	2023 Revised Budget	2023 Original Budget	2022 Actual
735705-55100 IMPR Total Capital Outlay	OVEMENTS	25,000,000 25,000,000	0	0	0
Total Expenditures		25,000,000	0	0	0
Excess (Deficiency) of Revenues over Expenditures		0	0	0	0
Beginning Fund Balance		0	0	0	0
Ending Fund Balance		0	0	0	0

T 4	•		-
Enter	nrice	Hiin	a
Lincol	PIIDC	Lun	u

Enterprise funds are used to account for operations that are financed and operated in a manner similar to private business enterprises - where the intent of the government's council is that the costs of providing goods or services to the general public on a continuing basis be financed or recovered primarily through user charges; or where the government's council has decide that periodic determination of net income is appropriate for accountability purposes. The County uses this fund to account for its airport operations.

**North Texas Regional Airport** - to account for the operation of the North Texas Regional Airport. All activities necessary to provide for the Airport's services are accounted for in this fund, including, but not limited to, administration, operations, and maintenance.

# GRAYSON COUNTY, TEXAS NORTH TEXAS REGIONAL AIRPORT 2024 Proposed Budget

		2024 Proposed	2023 Revised	2023 Original	
Account Number	Account Name	Budget	Budget	Budget	2022 Actual
000 41 700	AND A THON EACH ATTER	002.144	002 144	002 144	164547
800-41500	AVIATION FACILITIES	983,144	983,144	983,144	164,547
800-41520	INDUSTRIAL FACILITIES	267,602	267,602	267,602	71,339
800-41530	LAND-AGRICULTURAL	187,080	4,625	4,625	4,625
800-41540	LAND-INDUSTRIAL	0	50,146	50,146	31,331
800-41550	LAND-AVIATION	0	132,309	132,309	3,995
800-41560	INSURANCE	113,025	96,599	96,599	84,900
800-41570	OIL LEASE REVENUE	0	3,700	3,700	0
800-41800	LEASE REVENUE (GASB 87)	0	0	0	913,204
Total Aviation	Facilities	1,550,851	1,538,125	1,538,125	1,273,941
800-43000	STATE GRANT REVENUE	50,000	50,000	50,000	50,000
800-43200	FEDERAL REVENUE	0	0	0	19,225
Total Intergove	ernmental	50,000	50,000	50,000	69,225
800-49000	INVESTMENT EARNINGS	9,000	6,633	6,633	14,334
800-49200	INTEREST INCOME ON LEASES (GASB 87)	0	0	0	179,174
Total Investme	nt Earnings	9,000	6,633	6,633	193,508
800-49508	GAIN/LOSS ON LEASE TERM (GASB 87)	0	0	0	(6,370)
800-49530	FUEL FLOWAGE FEE	59,000	59,000	59,000	48,701
800-49950	MISCELLANEOUS REVENUE	3,000	14,000	14,000	0
Total Miscellar	<del>-</del>	62,000	73,000	73,000	42,331
i otai wiiscenai	-	02,000	73,000	73,000	42,331
Total Reven	nues	1,671,851	1,667,758	1,667,758	1,579,005

# GRAYSON COUNTY, TEXAS NORTH TEXAS REGIONAL AIRPORT 2024 Proposed Budget

Account Number Account Name Budget Budget Budget 2022	90,460
	,
800710-51030 PERSONNEL SALARIES 281,437 184,791 224,251	,
800710-51080 PART-TIME 69,368 57,934 63,306	49,079
800710-52010 SOCIAL SECURITY TAXES 25,850 17,098 21,073	9,701
800710-52020 GROUP HEALTH INSURANCE 55,200 35,028 51,840	23,760
800710-52030 RETIREMENT 29,268 20,003 23,314	10,879
800710-52031 457 DEFERRED COMP EXPENSE 8,140 6,843 4,136	3,888
800710-52040 UNEMPLOYMENT COMPENSATION 561 416 604	229
800710-52050 WORKERS COMPENSATION 3,363 2,972 3,371	2,940
800710-52060 OTHER POST EMPLOYMENT BENEFITS 20,000 20,000 20,000	(35,501)
Total Personnel 493,187 345,085 411,895	155,435
800710-53100 OFFICE SUPPLIES 6,300 3,000 6,000	0
800710-53200 POSTAGE 787 750 750	133
800710-53300 OPERATING EXPENSES 29,925 14,000 14,000	8,441
800710-53350 JANITORIAL SUPPLIES 0 2,000 2,000	436
800710-53560 GAS, OIL, ETC. 10,000 8,810 18,000	21,637
800710-53580 PARTS 0 2,000 8,000	6,385
800710-53585 VEHICLE MAINTENANCE 21,500 4,000 4,000	2,000
800710-53590 REPAIR & MAINTENANCE SUPPLIES 0 0 0	20,740
800710-53750 SMALL EQUIPMENT	0
Total Supplies & Materials 71,512 34,560 52,750	59,772
800710-54000 PROFESSIONAL SERVICES 100,000 100,000 100,000	168,725
800710-54030 TRAINING & EDUCATION 10,500 0 10,000	2,210
800710-54180 ADVERTISING 49,350 0 42,000	13,905
800710-54200 PRINTING 5,000 0 5,000	878

# GRAYSON COUNTY, TEXAS NORTH TEXAS REGIONAL AIRPORT 2024 Proposed Budget

		2024 Proposed	2023 Revised	2023 Original	
Account Number	Account Name	Budget	Budget	Budget	2022 Actual
800710-54220	DUES AND PUBLICATIONS	0	0	4,500	0
800710-54255	ATTORNEYS FEES	25,200	19,000	24,000	0
800710-54300	LIABILITY & CASUALTY INSURANCE	105,000	85,650	85,650	81,359
800710-54340	CONTRACT SERVICES	0	8,000	8,000	7,845
800710-54490	139 COMPLIANCE EXPENSE	100,000	6,000	100,000	0
800710-54520	TELEPHONE	11,700	14,000	14,000	10,981
800710-54540	UTILITIES	96,600	92,000	92,000	62,452
800710-54550	REPAIRS & MAINTENANCE	394,250	150,000	150,000	44,841
800710-54552	HANGAR REPAIRS	0	130,000	130,000	43,207
800710-54555	CASUALTY LOSS REPAIRS	10,000	10,000	10,000	0
800710-54580	AIRPORT EQUIPMENT MAINTENANCE	0	15,000	95,000	53,104
800710-54600	EQUIPMENT RENTAL	10,500	0	10,000	1,439
800710-54960	UNCOLLECTIBLE RECEIVABLES	0	0	0	3,473
Total Other Ch	arges & Services	918,100	629,650	880,150	494,419
800710-55100	IMPROVEMENTS	1,500,000	390,500	50,000	48,200
800710-55200	EQUIPMENT	57,750	55,000	55,000	41,800
800710-55570	RAMP GRANT EXPENDITURES	100,000	100,000	100,000	100,000
Total Capital O	outlay	1,657,750	545,500	205,000	190,000
Total Airpor	rt Operations	3,140,549	1,554,795	1,549,795	899,626
800707-54000	RMA PROFESSIONAL SERVICES	25,200	24,000	24,000	2,175
800707-54030	RMA TRAINING & EDUCATION	9,450	4,000	9,000	2,057
800707-54040	RMA BUSINESS DEVELOPMENT	10,500	22,037	10,000	0
Total Region	nal Mobility Authority Expenses	45,150	50,037	43,000	4,232
Excess (Deficiency	y) of Revenues over Expenditures	(1,513,848)	62,926	74,963	675,147
Beginning Fund B	alance	1,875,344	1,812,418	1,812,418	1,137,271
Ending Fund Balar	nce	361,496	1,875,344	1,887,381	1,812,418

T		
Trust	нп	ma
II ust	T U	шч

Trust funds are used to account for assets held by the government in a trustee capacity.

#### **Nonexpendable Trust Fund**

**Texoma Succeeding Generations Trust** - to account for the assets of this trust held by the County as trustee for the benefit of the citizens of the County. The principal and accumulated earnings are to be retained by the trustee for 150 years (until 2112), at which time the accumulated monies are to be used to purchase or construct a facility within the County to be used for the cultural benefit of the citizens.

#### GRAYSON COUNTY, TEXAS TEXOMA SUCCEEDING GENERATIONS TRUST 2024 Proposed Budget

Account Number	Account Name	2024 Proposed Budget	2023 Revised Budget	2023 Original Budget	2022 Actual
925-49000 INVES Total Investment Earni	STMENT EARNINGS ngs	500 500	500 500	500 500	678 678
Total Revenues		500	500	500	678
Excess (Deficiency) of Revenues over Expenditures		500	500	500	678
Beginning Fund Balance		75,672	75,172	75,172	74,494
Ending Fund Balance		76,172	75,672	75,672	75,172